

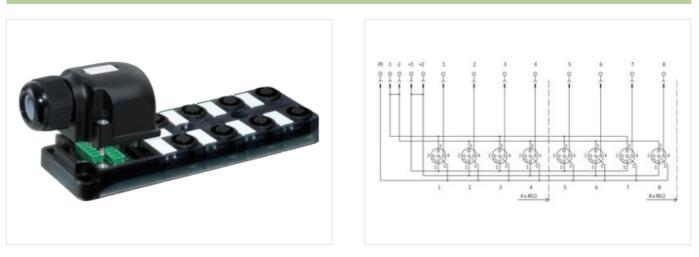
## EXACT12, 8XM12, 4 POLE CAP, PLUG. SCREW TERM.

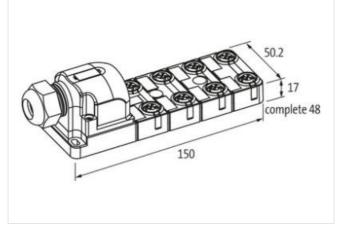
Self wireable, no LED

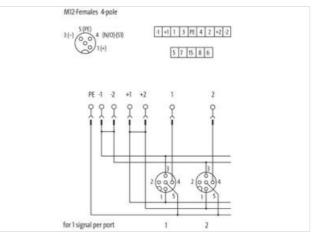
8-way, 4-pole without LED, up to 125 V AC/DC Screw plug-in terminals Plastic housings with good resistance against chemicals and oils. The resistance to aggressive media should be individually tested for your application. Further details on request.

## Link to Product

Illustration







Product may differ from Image



Commercial data		
ECLASS-6.0	27143423	
ECLASS-6.1	27279219	
ECLASS-7.0	27279219	
ECLASS-8.0	27279219	

The information in this Product-PDF has been compiled with the utmost care. Liability for the correctness completeness and topicality of the information is restricted to gross negligence. Version: 2024-05-18

Murrelektronik A.S. | Christian August Thorings vei 7 | 4033 Stavanger | Fon +47 32 1790-80 | Fax +47 32 1790-90 | shop@murrelektronik.no | shop.murrelektronik.no



ECLASS-9.0	27440111
ECLASS-10.1	27440111
ECLASS-11.1	27440111
ECLASS-12.0	27440111
ETIM-5.0	EC002585
customs tariff number	85369010
GTIN	4048879054140
Packaging unit	1
Electrical data   Supply	
Operating voltage AC	125 V
Operating voltage DC	125 V
Current operating per contact max.	4 A
Total current max.	8 A
Installation	
Connection cross section max.	1,5 mm <sup>2</sup>
AWG number max.	16
Installation   Connection	
Connection	Screw plug-in terminals
Device protection   Electrical	
Degree of protection (EN IEC 60529)	IP65, IP67
Device protection   Media	
Device protection   Media Flame resistance	flame retardant
	flame retardant
Flame resistance	flame retardant Plastic
Flame resistance Mechanical data   Material data	
Flame resistance Mechanical data   Material data Material housing	
Flame resistance Mechanical data   Material data Material housing Environmental characteristics   Climatic	Plastic
Flame resistance Mechanical data   Material data Material housing Environmental characteristics   Climatic Operating temperature min.	Plastic -20 °C
Flame resistance Mechanical data   Material data Material housing Environmental characteristics   Climatic Operating temperature min. Operating temperature max.	Plastic -20 °C
Flame resistance Mechanical data   Material data Material housing Environmental characteristics   Climatic Operating temperature min. Operating temperature max. Connection type 2	Plastic -20 °C 70 °C
Flame resistance Mechanical data   Material data Material housing Environmental characteristics   Climatic Operating temperature min. Operating temperature max. Connection type 2 Family construction form	Plastic -20 °C 70 °C Cap
Flame resistance Mechanical data   Material data Material housing Environmental characteristics   Climatic Operating temperature min. Operating temperature max. Connection type 2 Family construction form No. of poles	Plastic         -20 °C         70 °C         Cap         14
Flame resistance Mechanical data   Material data Material housing Environmental characteristics   Climatic Operating temperature min. Operating temperature max. Connection type 2 Family construction form No. of poles Family construction form	Plastic         -20 °C         70 °C         Cap         14         M12
Flame resistance Mechanical data   Material data Material housing Environmental characteristics   Climatic Operating temperature min. Operating temperature max. Connection type 2 Family construction form No. of poles Family construction form Gender	Plastic         -20 °C         70 °C         Cap         14         M12         female
Flame resistance Mechanical data   Material data Material housing Environmental characteristics   Climatic Operating temperature min. Operating temperature max. Connection type 2 Family construction form No. of poles Family construction form Gender Color contact carrier Coding No. of poles No. of poles	Plastic -20 °C -20 °C 70 °C Cap 14 M12 female black
Flame resistance Mechanical data   Material data Material housing Environmental characteristics   Climatic Operating temperature min. Operating temperature max. Connection type 2 Family construction form No. of poles Family construction form Gender Color contact carrier Coding No. of poles PIN 1	Plastic         -20 °C         70 °C         Cap         14         M12         female         black         A
Flame resistance         Mechanical data   Material data         Material housing         Environmental characteristics   Climatic         Operating temperature min.         Operating temperature max.         Connection type 2         Family construction form         No. of poles         Family construction form         Gender         Color contact carrier         Coding         No. of poles         PIN 1         PIN 2	Plastic         -20 °C         70 °C         Cap         14         M12         female         black         A         4
Flame resistance         Mechanical data   Material data         Material housing         Environmental characteristics   Climatic         Operating temperature min.         Operating temperature max.         Connection type 2         Family construction form         No. of poles         Family construction form         Gender         Color contact carrier         Coding         No. of poles         PIN 1         PIN 2         PIN 3	Plastic         -20 °C         70 °C         Cap         14         M12         female         black         A         4         +         n.c.         -
Flame resistance         Mechanical data   Material data         Material housing         Environmental characteristics   Climatic         Operating temperature min.         Operating temperature max.         Connection type 2         Family construction form         No. of poles         Family construction form         Gender         Color contact carrier         Coding         No. of poles         PIN 1         PIN 2	Plastic         -20 °C         70 °C         Cap         14         M12         female         black         A         4         +         n.c.

The information in this Product-PDF has been compiled with the utmost care. Liability for the correctness completeness and topicality of the information is restricted to gross negligence. Version: 2024-05-18

Murrelektronik A.S. | Christian August Thorings vei 7 | 4033 Stavanger | Fon +47 32 1790-80 | Fax +47 32 1790-90 | shop@murrelektronik.no | shop.murrelektronik.no