

M12 Steel female 0° A-cod. with cable

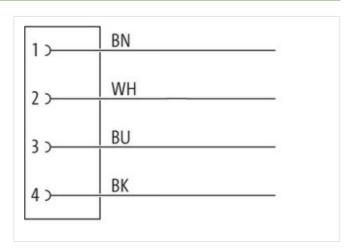
TPE-S 4x0.34 gy 2m

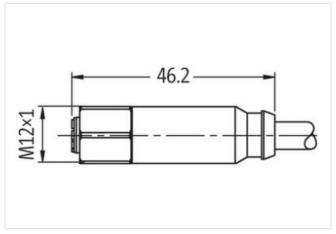
F&B-Steel Female straight M12, 4-pole with cable sleeves Further cable lengths on request.

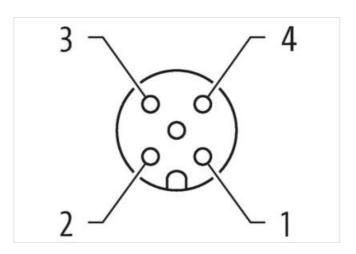
Link to Product

Illustration









Product may differ from Image

Cable length	2 m
Side 1	
Tightening torque	0,6 Nm
Family construction form	M12
Thread	M12 x 1
Coding	A
Width across flats	SW13
Degree of protection (EN IEC 60529)	IP68, IP69K
Commercial data	

The information in this Product-PDF has been compiled with the utmost care. Liability for the correctness completeness and topicality of the information is restricted to gross negligence. Version: 2024-05-19



stay connected

F01 400 0 0	
ECLASS-6.0	27279218
ECLASS-6.1	27279218
ECLASS-7.0	27279218
ECLASS-8.0	27279218
ECLASS-9.0	27060311
ECLASS-10.1	27060311
ECLASS-11.1	27060311
ECLASS-12.0	27060311
ETIM-5.0	EC001855
customs tariff number	85444290
GTIN	4048879842570
Packaging unit	1
Electrical data Supply	
Operating voltage AC max.	32 V
Operating voltage DC max.	32 V
Current operating per contact max.	4 A
Device protection Electrical	
Additional condition protection degree	inserted, screwed
Pollution Degree	3
Rated surge voltage	2,5 kV
Material group (IEC 60664-1)	
Mechanical data Material data	
Locking material	Stainless steel 1.4404 (V4A)
Mechanical data Mounting data	
	install several Chaling autorities
Mounting method	inserted, screwed, Shaking protection
Environmental characteristics Climatic	;
Operating temperature min.	-40 °C
Operating temperature max.	85 °C
Additional condition temperature range	depending on cable quality
Important installation notes	
Note on strain relief	Protect the connectors by suitable measures from mechanical loads, e.g. by the usage of cable ties.
Note on bending radius	
	Attention: Observe the permissible bending radii when laying cables, as the IP protection class can be endangered by excessive bending forces.
Installation Cable	
Installation Cable	endangered by excessive bending forces.
	endangered by excessive bending forces. 336
Installation Cable Cable identification Jacket Color	endangered by excessive bending forces.
Installation Cable Cable identification	endangered by excessive bending forces. 336 gray
Installation Cable Cable identification Jacket Color Amount stranding Stranding	endangered by excessive bending forces. 336 gray 1
Installation Cable Cable identification Jacket Color Amount stranding Stranding wire arrangement	endangered by excessive bending forces. 336 gray 1 4 wires twisted brown, white, blue, black
Installation Cable Cable identification Jacket Color Amount stranding Stranding	endangered by excessive bending forces. 336 gray 1 4 wires twisted
Installation Cable Cable identification Jacket Color Amount stranding Stranding wire arrangement Cable weigth	endangered by excessive bending forces. 336 gray 1 4 wires twisted brown, white, blue, black 43,01 g/m
Installation Cable Cable identification Jacket Color Amount stranding Stranding wire arrangement Cable weigth Material jacket Shore hardness jacket	endangered by excessive bending forces. 336 gray 1 4 wires twisted brown, white, blue, black 43,01 g/m TPE-S
Installation Cable Cable identification Jacket Color Amount stranding Stranding wire arrangement Cable weigth Material jacket	endangered by excessive bending forces. 336 gray 1 4 wires twisted brown, white, blue, black 43,01 g/m TPE-S 80 ± 5 Shore A
Installation Cable Cable identification Jacket Color Amount stranding Stranding wire arrangement Cable weigth Material jacket Shore hardness jacket Outer-diameter (jacket)	endangered by excessive bending forces. 336 gray 1 4 wires twisted brown, white, blue, black 43,01 g/m TPE-S 80 ± 5 Shore A 5,2 mm ± 5 %
Installation Cable Cable identification Jacket Color Amount stranding Stranding wire arrangement Cable weigth Material jacket Shore hardness jacket Outer-diameter (jacket) Tolerance outer diameter (sheath) Material wire insulation	endangered by excessive bending forces. 336 gray 1 4 wires twisted brown, white, blue, black 43,01 g/m TPE-S 80 ± 5 Shore A 5,2 mm
Installation Cable Cable identification Jacket Color Amount stranding Stranding wire arrangement Cable weigth Material jacket Shore hardness jacket Outer-diameter (jacket) Tolerance outer diameter (sheath) Material wire insulation Amount wires	endangered by excessive bending forces. 336 gray 1 4 wires twisted brown, white, blue, black 43,01 g/m TPE-S 80 ± 5 Shore A 5,2 mm ± 5 % TPE-S 4
Installation Cable Cable identification Jacket Color Amount stranding Stranding wire arrangement Cable weigth Material jacket Shore hardness jacket Outer-diameter (jacket) Tolerance outer diameter (sheath) Material wire insulation Amount wires Outer diameter insulation	endangered by excessive bending forces. 336 gray 1 4 wires twisted brown, white, blue, black 43,01 g/m TPE-S 80 ± 5 Shore A 5,2 mm ± 5 % TPE-S 4 1,5 mm
Installation Cable Cable identification Jacket Color Amount stranding Stranding wire arrangement Cable weigth Material jacket Shore hardness jacket Outer-diameter (jacket) Tolerance outer diameter (sheath) Material wire insulation Amount wires Outer diameter insulation Outer diameter tolerance core insulation	endangered by excessive bending forces. 336 gray 1 4 wires twisted brown, white, blue, black 43,01 g/m TPE-S 80 ± 5 Shore A 5,2 mm ± 5 % TPE-S 4 1,5 mm ± 5 %
Installation Cable Cable identification Jacket Color Amount stranding Stranding wire arrangement Cable weigth Material jacket Shore hardness jacket Outer-diameter (jacket) Tolerance outer diameter (sheath) Material wire insulation Amount wires Outer diameter insulation	endangered by excessive bending forces. 336 gray 1 4 wires twisted brown, white, blue, black 43,01 g/m TPE-S 80 ± 5 Shore A 5,2 mm ± 5 % TPE-S 4 1,5 mm



Diameter of single wires	0,05 mm
Conductor crosssection (wire)	0,34 mm²
Material conductor wire	Stranded copper wire, bare
Conductor type (wire)	strand class 6
Current load capacity (standard)	to DIN VDE 0298-4
Current load capacity min. wire	4,8 A
Electrical resistance line constant wire	57 Ω/km @ 20 °C
AC withstand voltage (wire - wire)	2,5 kV @ 60 s
Power frequency withstand voltage (wire - jacket)	2,5 kV @ 60 s
Min. operating temperature (static)	-50 °C
Max. operating temperature (fixed)	125 °C
Operating temperature min. (dynamic)	-30 °C
Operating temperature max. (dynamic)	105 °C
Flame resistance	UL 1581 § 1100 FT2 UL 1581 § 1090 IEC 60332-2-2
chemical resistance	Good, application-related testing
Gasoline resistance	Good, application-related testing
Oil resistance	DIN EN 60811-404 Good, application-related testing
Bending radius (fixed)	10 x Outer diameter
Bending radius (dynamic)	15 x Outer diameter