

M12 male 0° / M12 female 0° A-cod. AIDA

PUR 5x0.34 ye UL/CSA+drag ch. 4m

AIDA conform

Male straight - female straight

M12 - M12, 5-pole

Plastic housings with good resistance against chemicals and oils.

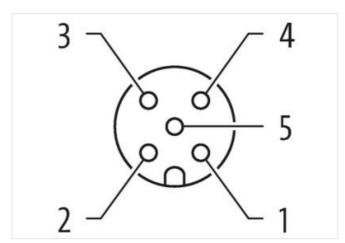
The resistance to aggressive media should be individually tested for your application. Further details on request.

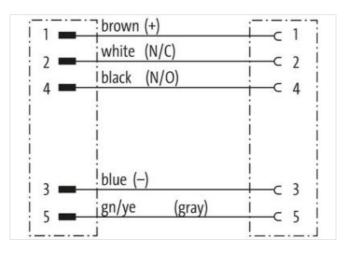
Further cable lengths on request.

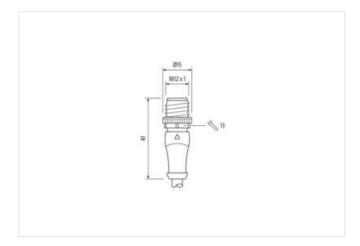
Link to Product

Illustration



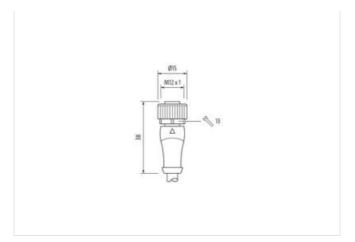


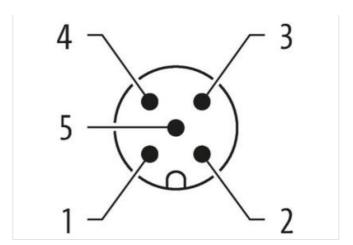






stay connected





Product may differ from Image





Cable length	4 m
Side 1	
Tightening torque	0,6 Nm
Mounting method	inserted, screwed
Family construction form	M12
Thread	M12 x 1
suitable for corrugated tube (internal Ø)	10 mm
Cable outlet	straight
Coding	A
No. of poles	5
Width across flats	SW13
Degree of protection (EN IEC 60529)	IP65, IP66K, IP67
Side 2	
Tightening torque	0,6 Nm
Mounting method	inserted, screwed
Family construction form	M12
Thread	M12 x 1
suitable for corrugated tube (internal Ø)	10 mm
Cable outlet	straight
Coding	A
No. of poles	5
Width across flats	SW13
Degree of protection (EN IEC 60529)	IP65, IP66K, IP67
Commercial data	
ECLASS-6.0	27279218
ECLASS-6.1	27279218
ECLASS-7.0	27279218
ECLASS-8.0	27279218
ECLASS-9.0	27060311
ECLASS-10.1	27060311
ECLASS-11.1	27060311
ECLASS-12.0	27060311



stay connected

Control serial number	ETIM-5.0	EC001855
OTIN 4048879483322 Packaging unit 1 Electrical datal Suppy Ceperating voltage AC max 128 V Operating voltage AC max 128 V Operating voltage AC (UL listed) 30 V Coronaling voltage AC (UL listed) 30 V Coronaling voltage DC (UL listed) 30 V Device protection Electrical Actional condition protection eegee Inserted, screwed Pollution Degree 3 3 Bladed surp voltage 1.5 kV Multical group (IEC 9004+1) I Nechanical data Maintail data Neckeled Conting looking Neckeled Locking material Zinc de-easing Mechanical data Mounting data Inserted, screwed, Shaking protection Mounting emportature max. 25° C Operating temperature max. 25° C Conformity Protect the commercies by solitable measures from mechanical feates, e.g. by the usage of cabbe tes		
Peckreging unit		
Potentiany voltage AC max. 125 V		
Operating voltage AC max. 125 V Operating voltage DC max. 125 V Operating voltage AC UL-slead; 30 V Operating voltage DC (UL-slead) 30 V Operating voltage DC (UL-slead) 30 V Operating voltage DC (UL-slead) 30 V Additional condition protection degree Inserted, screwed Pollution Degree 3 Radied surge voltage 1,5 kiV Material group (EC 80664-1) 1 Mechanical data Material data Inserted, screwed. Shaking protection Rechanical data Munting data Zinc discreasing Mounting method inserted, screwed. Shaking protection Environmental characteristics Climatic Operating temperature min. Operating temperature min. -25 °C Operating temperature min. -25 °C Additional condition temperature max. -85 °C Additional roteil Protect the connectors by suitable measures from mechanical loads, e.g. by the usage of cable loss. Note on sharin roteil Protect the connectors by suitable measures from mechanical loads, e.g. by the usage of cable loss. Conformity Protect dandard Dis No 1070 2-101 (M		
Operating voltage DC max 125 V Operating voltage DC (UL-listed) 30 V Operating voltage DC (UL-listed) 30 V Current operating per contact max. 4 A Develop protection Electrical V Additional condition protection degree inserted, screwed Pollution Degree 3 Rated surge voltage 1,5 kV Mechanical data (Material data) Nickeled Locking melerial Zinc die casting Mechanical data (Material data) Nickeled Locking melerial Zinc die casting Mechanical data (Material data) Nickeled Locking melerial Zinc die casting Mechanical data (Material data) Nickeled Locking melerial Zinc die casting Mechanical data (Material data) Nickeled Locking melerial (Parcella (Material data) Zinc die casting Previonmental characteristics (Climatic Operating temperature max 85 °C Additional condition temperature range depending on cable quality Importation Installation notics Nice on tartini call facility Note on tha		4051/
Operating voltage AC (UIL-listed) 30 V Operating voltage or CUIL-listed) 30 V Current operating per contact max. 4 A Device protection Electrical Inserted, screwed Pollution Degree 3 Rated surge voltage 1,5 kV Mederial group (IEC 80684-1) I Mechanical data Mustrial data Vickleded Coating looking Nickleded Locking material Zinc de-easting Mechanical data Mounting data Michanical data Mounting data Mounting method Inserted, screwed, Shaking protection Environmental characteristics Climatic Coperating temperature max. Operating temperature max. 85 °C Additional condition temperature rang depending on cable quality Important installation notes Attention: Observe the permissible bending radii when laying cables, as the IP protection class can be endangered by excessive bending forces. Conformity DIN EN 61076-2-101 (M12) Froduct standard DIN EN 61076-2-101 (M12) Installation Cable Quite dismitication Cable (amitication) 03 Cable (amitication) <td></td> <td></td>		
Operating voltage DC (UL-listed) 30 V Current operating per contact max. 4 A Device protection Electrical Inserted, screwed Pollution Degree 3 Rated surge voltage 1,5 kV Meterial group (EC 606641) I Mechanical datal Macrified data Zmc die casting Mechanical datal Mounting data Zmc die casting Mechanical datal Mounting data Inserted, screwed, Shaking protection Environmental characteristics [Climatic Condition control on temperature max. Operating temperature max. 85 °C Operating temperature max. 85 °C Additional condition temperature regenter depending on cable quality Important installation notes Security of the connectors by suitable measures from mechanical loads, e.g., by the usage of cable ties. Note on barrian relief Protect the connectors by suitable measures from mechanical loads, e.g., by the usage of cable ties. Note on barrian relief Din EN 61076-2-101 (M12) Installation (Cable Conformity Product standard DIN EN 61076-2-101 (M12) Installation (Cable Cobic Cob		
Current operating per contact max. 4 A Device protection Electrical Additional condition protection degree inserted, sorewed Pollution Degree 3 Rand surge voltage 1,5 kW Mactival group (IEC 600641) I Nechanical data Material data Nickeled Locking material Zinc diseasting Mechanical data Mounting data Misserted, screwed, Shaking protection Environmental characteristics Climatic Commonship of the common of the protection of the common of the protection of		
Device protection Electrical Inserted, screwed Pollution Degree 3 3 3 3 3 3 3 3 3		
Additional condition protection degree inserted, screwed Pollution Degree 3 Rated surge voltage 1,5 kV Material group (EC 60664-1) 1 Mochanical data Material data Coating locking Nikeled Cooking material 2 Zinc die-casting Mechanical data Mounting data Mounting method inserted, screwed, Shaking protection Environmental characteristics Climate Coperating temperature min. 25 °C Operating temperature min. 45 °C Operating temperature max. 45 °C Operating temperature max. 45 °C Operating temperature renge depending on cable quality Important installation notes Note on strain relief Protect the connectors by suitable measures from mechanical loads, e.g. by the usage of cable ties. Attention: Observe the permissible bending radii when laying cables, as the IP protection class can be endangered by excessive bending forces. Conformity Product slandard DIN EN 61076-2-101 (M12) Installation Cable Cable identification Operation of the connectors by suitable measures from mechanical loads, e.g. by the usage of cable ties. Attention: Observe the permissible bending radii when laying cables, as the IP protection class can be endangered by excessive bending forces. Conformity Product slandard DIN EN 61076-2-101 (M12) Installation Cable Cable identification Cable Cable identification Cable Cable identification Cable Cable weigh 3 3 3 3 3 3 3 3 3		4 A
Pollution Degree 3 Rated surge voltage 1,5 kV Material group (IEC 60694+1) 1 Mechanical data Material data Nickeled Coding action Nickeled Locking material Zine die-casting Mechanical data Mounting data Inserted, screwed, Shaking protection Environmental characteristics Climatic Commental preparature min. 25 °C Operating temperature minx 85 °C Additional condition temperature range depending on cable quality Important installation notes Protect the connectors by suitable measures from mechanical loads, e.g. by the usage of cable ties. Note on bending radius Attention: Cosarve the permissible bending radii when laying cables, as the IP protection class can be endangered by excessive bending forces. Conformity Protect the connectors by suitable measures from mechanical loads, e.g. by the usage of cable ties. Attention: Cosarve the permissible bending radii when laying cables, as the IP protection class can be endangered by excessive bending forces. Contormity Protect the connectors by suitable measures from mechanical loads, e.g. by the usage of cable ties. About a standard DIN EN 81076-2-101 (M12) Installation Cable tradies and tradies and tradies and tradies and tradi		
Rated surge voltage 1.5 kV Material group (IEC 60664-1) 1 Mechanical data Material data		
Macinal group (IEC 60664-1) I		
Mechanical data Material data Nickeled Locking material Zinc die-casting Mechanical data Munting data Mounting material Mounting method inserted, screwed, Shaking protection Environmental characteristics Climatic Coperating temperature min. -25 °C Operating temperature man. 85 °C Additional condition temperature range depending on cable quality Important installation notes Protect the connectors by suitable measures from mechanical loads, e.g. by the usage of cable ties. Note on barding radius Aftention: Observe the permissible bending radii when laying cables, as the IP protection class can be endangered by excessive bending forces. Conformity The foot of t		
Coating locking Nickeled Locking material Zinc die-casting Mechanical data Mounting data Mounting method inserted, screwed, Shaking protection Environmental characteristics Climatic Operating temperature min. -25 °C Operating temperature max. 85 °C Additional condition temperature range depending on cable quality Important installation notes Value on strain relief Protect the connectors by suitable measures from mechanical loads, e.g. by the usage of cable ties. Note on bending radius Attention: Observe the permissible bending radii when laying cables, as the IP protection class can be endangered by excessive bending forces. Conformity Product standard DIN EN 61076-2-101 (M12) Installation Cable Cable identification 035 Cable identification 035 3 Cable identification 035 3 Vipe of Certificate culfus Amount strainding 1 Stranding 5 wires around Core filler twisted Filler yes Wire arrangement brown, black, blue, white, green-yellow Cable weight <td>Material group (IEC 60664-1)</td> <td></td>	Material group (IEC 60664-1)	
Locking material Zinc die-casting Mounting method inserted, screwed, Shaking protection Environmental characteristics Climatic Operating temperature min. 25 °C Operating temperature max. 85 °C Additional condition temperature range depending on cable quality Important installation notes Note on strain relief Protect the connectors by suitable measures from mechanical loads, e.g. by the usage of cable lies. Attention: Observe the permissible bending radii when laying cables, as the IP protection class can be endangered by excessive bending forces. Conformity Installation Cable Cable identification 035 Cable Type 3 3 Jacket Color yellow Type of Certificate culrus Amount stranding 1 Stranding 5 wires around Core filler twisted Filler yes wire arrangement brown, black, blue, white, green-yellow Cable weight 41,8 gm Material jacket PUR Shore hardness jacket 90 ± 5 % Material wires 4,8 mm Tolerance outer diameter (sheath) ± 5 % Material wires 5 % Material wires 5 % Cluter diameter insulation 1,25 mm Cluter diameter insulation 1,25 mm Cluter diameter insulation 7,2 ± 5 Shore D	Mechanical data Material data	
Mechanical data Mounting method inserted, screwed, Shaking protection Environmental characteristics Climatic Operating temperature min. -25 °C Operating temperature man. 85 °C Additional condition temperature man. 65 °C Additional condition temperature man. espending on cable quality Important installation notes Note on strain relief Protect the connectors by suitable measures from mechanical loads, e.g. by the usage of cable ites. Note on bending radius Attention: Observe the permissible bending radii when laying cables, as the IP protection class can be endangered by excessive bending forces. Conformity Attention: Observe the permissible bending radii when laying cables, as the IP protection class can be endangered by excessive bending forces. Conformity Image: Conformity of the permissible bending radii when laying cables, as the IP protection class can be endangered by excessive bending forces. Conformity Image: Conformity of the usage of cable ites. Product standard DIN EN 61076-2-101 (M12) Installation Cable O35 Cable identification Q35 Cable identification Q35 Standard Yellow Quitable identification Use of color of the permissible identificat	Coating locking	Nickeled
Mounting method inserted, Screwed, Shaking protection Environmental characteristics Climatic Operating temperature min25 °C Operating temperature max. 85 °C Additional condition temperature range depending on cable quality Important installation notes Note on strain relief Protect the connectors by suitable measures from mechanical loads, e.g. by the usage of cable ties. Note on bending radius Attention: Observe the permissible bending radii when laying cables, as the IP protection class can be endangered by excessive bending forces. Conformity Product standard DIN EN 61076-2-101 (M12) Installation Cable Cable identification 035 Jacket Color yellow Type of Certificate cluring a color of certificate cluring in the stranding 1 Stranding 1 Stranding 5 wires around Core filler twisted Filler yes wire arrangement brown, black, blue, white, green-yellow Cable weight 41,8 g/m Material jacket PUR Shore hardness jacket 90 ± 5 Shore A Freedom from ingredients (jacket) lead-free, cadmium-free, CFC-free, halogen-free, silicone-free Outer-diameter (jacket) 4,8 mm Tolevance under diameter (sheath) ± 5 % Material wire insulation PP Amount wires 5 Outer diameter (sheath) 1,25 mm Outer diameter insulation 7,0 ± 5 Shore D	Locking material	Zinc die-casting
Environmental characteristics Climatic Operating temperature min25 °C Operating temperature max. 85 °C Additional condition temperature range depending on cable quality Important installation notes Note on strain relief Protect the connectors by suitable measures from mechanical loads, e.g. by the usage of cable ties. Note on bending radius Attention: Observe the permissible bending radii when laying cables, as the IP protection class can be endangered by excessive bending forces. Conformity Product standard DIN EN 61076-2-101 (M12) Installation Cable Cable (dentification 035 Cable Type 3 Jacket Color yellow Type of Certificate cURus Amount stranding 1 Siveria around Core filler twisted Filler yes wire arrangement brown, black, blue, white, green-yellow Cable weight 41,8 g/m Material jacket PUR Shore hardness jacket 90±5 Shore A Freedom from ingredients (jacket) 4,8 mm Tolerance outer diameter (sleath) ± 5 % Material wire insulation PP Amount wires 5 Outer diameter (risulation 1,25 mm Culter diameter insulation 1,25 mm Culter diameter tolerance core insulation 50±5 Shore D	Mechanical data Mounting data	
Operating temperature min. -25 °C Operating temperature max. 85 °C Additional condition temperature max. Additional condition temperature range Important installation notes Note on strain relief Protect the connectors by suitable measures from mechanical loads, e.g. by the usage of cable ties. Attention: Observe the permissible bending radii when laying cables, as the IP protection class can be endangered by excessive bending forces. Conformity Product standard DIN EN 61076-2-101 (M12) Installation Cable Cable identification 035 Cable Type 3 Jacket Color yellow Type of Certificate UPlus Amount stranding 1 Stranding 5 wires around Core filler twisted Filler yes wire arrangement brown, black, blue, white, green-yellow Cable weigh 41,8 g/m Material jacket PUR Shore hardness jacket 90 ± 5 Shore A Freedom from ingredients (jacket) 4,8 mm Outer-diameter (jacket) 4,8 mm Outer diameter (sheath) 4,5 mm Outer diameter (sheath) 1,25 mm Outer diameter iolarance core insulation 70 ± 5 Shore D	Mounting method	inserted, screwed, Shaking protection
Operating temperature max. 85 °C Additional condition temperature range depending on cable quality Important installation notes Note on strain relief Protect the connectors by suitable measures from mechanical loads, e.g. by the usage of cable ties. Note on bending radius Attention: Observe the permissible bending radii when laying cables, as the IP protection class can be endangered by excessive bending forces. Conformity Product standard DIN EN 61076-2-101 (M12) Installation Cable Cable identification 035 Cable Type 3 Jacket Color yellow Type of Certificate cURus Amount stranding 1 Stranding 5 wires around Core filler twisted Filler yes wire arrangement brown, black, blue, white, green-yellow Cable weigth 41,8 g/m Material jacket PUR Shore hardness jacket 90 ± 5 Shore A Freedom from ingredients (jacket) lead-free, cadmium-free, CFC-free, halogen-free, silicone-free Outer-diameter (jacket) 4,8 mm Tolerance outer diameter (sheath) ± 5 % Material wire insulation PP Amount wires 5 Outer diameter insulation 1,25 mm Outer diameter insulation 70 ± 5 Shore D	Environmental characteristics Climatic	
Additional condition temperature range depending on cable quality Important installation notes Note on strain relief Protect the connectors by suitable measures from mechanical loads, e.g. by the usage of cable ties. Note on bending radius Attention: Observe the permissible bending radii when laying cables, as the IP protection class can be endangered by excessive bending forces. Conformity Product standard DIN EN 61076-2-101 (M12) Installation Cable Cable identification 035 Cable Type 3 Jacket Color yellow Type of Certificate cURus Amount stranding 1 Stranding 5 wires around Core filler twisted Filler yes wire arrangement brown, black, blue, white, green-yellow Cable weigth 41.8 g/m Material jacket PUR Shore hardness jacket 90 ± 5 Shore A Freedom from ingredients (jacket) 4,8 mm Tolerance outer diameter (sheath) ± 5 % Material wire insulation PP Amount wires 5 Outer diameter insulation 1,25 mm Outer diameter tolerance core insulation 70 ± 5 Shore D	Operating temperature min.	-25 °C
Important installation notes Note on strain relief Protect the connectors by suitable measures from mechanical loads, e.g. by the usage of cable ties. Note on bending radius Attention: Observe the permissible bending radii when laying cables, as the IP protection class can be endangered by excessive bending forces. Conformity Product standard DIN EN 61076-2-101 (M12) Installation Cable Cable identification 035 Cable Type 3 Jacket Color yellow Type of Certificate cURus Amount stranding 1 Stranding 5 wires around Core filler twisted Filler yes wire arrangement brown, black, blue, white, green-yellow Cable weigth 41,8 g/m Material jacket PUR Shore hardness jacket 90 ± 5 Shore A Freedom from ingredients (jacket) 4,8 mm Tolerance outer diameter (sheath) ± 5 % Material wire insulation PP Amount wires 5 Outer diameter insulation 1,25 mm Outer diameter tolerance cor	Operating temperature max.	85 °C
Note on strain relief Protect the connectors by suitable measures from mechanical loads, e.g. by the usage of cable ties. Attention: Observe the permissible bending radii when laying cables, as the IP protection class can be endangered by excessive bending forces. Conformity Product standard DIN EN 61076-2-101 (M12) Installation Cable Cable identification 035 Cable Type 3 Jacket Color yellow Type of Certificate cURus Amount stranding 1 Stranding 5 wires around Core filler twisted Filler yes wire arrangement brown, black, blue, white, green-yellow Cable weight 41,8 g/m Material jacket PUR Shore hardness jacket 90±5 Shore A Freedom from ingredients (jacket) lead-free, cadmium-free, CFC-free, halogen-free, silicone-free Outer-diameter (jacket) 4,8 mm Tolerance outer diameter (sheath) ± 5 % Material wire insulation PP Amount wires 5 Outer diameter insulation 1,25 mm Outer diameter note and a surface insulation 70 ± 5 Shore D	Additional condition temperature range	depending on cable quality
Attention: Observe the permissible bending radii when laying cables, as the IP protection class can be endangered by excessive bending forces. Conformity Product standard DIN EN 61076-2-101 (M12) Installation Cable Cable identification 035 Cable Type 3 Jacket Color yellow Type of Certificate cURus Amount stranding 1 Stranding 5 wires around Core filler twisted Filler yes wire arrangement brown, black, blue, white, green-yellow Cable weigth 41,8 g/m Material jacket PUR Shore hardness jacket 90 ± 5 Shore A Freedom from ingredients (jacket) 4,8 mm Tolerance outer diameter (sheath) ± 5 % Material wire insulation PP Material wire insulation 1,25 mm Outer diameter tolerance core insulation 70 ± 5 Shore D	Important installation notes	
Attention: Observe the permissible bending radii when laying cables, as the IP protection class can be endangered by excessive bending forces. Conformity Product standard DIN EN 61076-2-101 (M12) Installation Cable Cable identification 035 Cable Type 3 Jacket Color yellow Type of Certificate cURus Amount stranding 1 Stranding 5 wires around Core filler twisted Filler yes wire arrangement brown, black, blue, white, green-yellow Cable weigth 41,8 g/m Material jacket PUR Shore hardness jacket 90 ± 5 Shore A Freedom from ingredients (jacket) 4,8 mm Tolerance outer diameter (sheath) ± 5 % Material wire insulation PP Material wire insulation 1,25 mm Outer diameter tolerance core insulation 70 ± 5 Shore D	Note on strain relief	Protect the connectors by suitable measures from mechanical loads, e.g. by the usage of cable ties.
Product standard DIN EN 61076-2-101 (M12) Installation Cable Cable identification 035 Cable Type 3 Jacket Color yellow Type of Certificate cURus Amount stranding 1 Stranding 5 wires around Core filler twisted Filler yes wire arrangement brown, black, blue, white, green-yellow Cable weigth 41,8 g/m Material jacket PUR Shore hardness jacket 90 ± 5 Shore A Freedom from ingredients (jacket) 4.8 mm Material wire insulation PP Amount wires 5 Outer diameter insulation 1,25 mm Outer diameter tolerance core insulation 50 ± 5 Shore D Shore bardness wire insulation 70 ± 5 Shore D	Note on bending radius	Attention: Observe the permissible bending radii when laying cables, as the IP protection class can be
Installation Cable Cable identification 035 Cable Type 3 Jacket Color yellow Type of Certificate cURus Amount stranding 1 Stranding 5 wires around Core filler twisted Filler yes wire arrangement brown, black, blue, white, green-yellow Cable weigth 41,8 g/m Material jacket PUR Shore hardness jacket 90 ± 5 Shore A Freedom from ingredients (jacket) lead-free, cadmium-free, CFC-free, halogen-free, silicone-free Outer-diameter (jacket) 4,8 mm Tolerance outer diameter (sheath) ± 5 % Material wire insulation PP Amount wires 5 Outer diameter insulation 1,25 mm Outer diameter tolerance core insulation ± 5 % Shore hardness wire insulation 70 ± 5 Shore D	Conformity	
Cable identification 035 Cable Type 3 Jacket Color yellow Type of Certificate cURus Amount stranding 1 Stranding 5 wires around Core filler twisted Filler yes wire arrangement brown, black, blue, white, green-yellow Cable weigth 41,8 g/m Material jacket PUR Shore hardness jacket 90 ± 5 Shore A Freedom from ingredients (jacket) lead-free, cadmium-free, CFC-free, halogen-free, silicone-free Outer-diameter (jacket) 4,8 mm Tolerance outer diameter (sheath) ± 5 % Material wire insulation PP Amount wires 5 Outer diameter insulation 1,25 mm Outer diameter tolerance core insulation ± 5 % Shore hardness wire insulation 70 ± 5 Shore D	Product standard	DIN EN 61076-2-101 (M12)
Cable Type 3 Jacket Color yellow Type of Certificate cURus Amount stranding 1 Stranding 5 wires around Core filler twisted Filler yes wire arrangement brown, black, blue, white, green-yellow Cable weigth 41,8 g/m Material jacket PUR Shore hardness jacket 90 ± 5 Shore A Freedom from ingredients (jacket) lead-free, cadmium-free, CFC-free, halogen-free, silicone-free Outer-diameter (jacket) 4,8 mm Tolerance outer diameter (sheath) ± 5 % Material wire insulation PP Amount wires 5 Outer diameter insulation 1,25 mm Outer diameter tolerance core insulation ± 5 % Shore hardness wire insulation 70 ± 5 Shore D	Installation Cable	
Cable Type 3 Jacket Color yellow Type of Certificate cURus Amount stranding 1 Stranding 5 wires around Core filler twisted Filler yes wire arrangement brown, black, blue, white, green-yellow Cable weigth 41,8 g/m Material jacket PUR Shore hardness jacket 90 ± 5 Shore A Freedom from ingredients (jacket) lead-free, cadmium-free, CFC-free, halogen-free, silicone-free Outer-diameter (jacket) 4,8 mm Tolerance outer diameter (sheath) ± 5 % Material wire insulation PP Amount wires 5 Outer diameter insulation 1,25 mm Outer diameter tolerance core insulation ± 5 % Shore hardness wire insulation 70 ± 5 Shore D	Cable identification	035
Jacket Color yellow Type of Certificate cURus Amount stranding 1 Stranding 5 wires around Core filler twisted Filler yes wire arrangement brown, black, blue, white, green-yellow Cable weigth 41,8 g/m Material jacket PUR Shore hardness jacket 90 ± 5 Shore A Freedom from ingredients (jacket) lead-free, cadmium-free, CFC-free, halogen-free, silicone-free Outer-diameter (jacket) 4,8 mm Tolerance outer diameter (sheath) ± 5 % Material wire insulation PP Amount wires 5 Outer diameter insulation 1,25 mm Outer diameter tolerance core insulation ± 5 % Shore hardness wire insulation 70 ± 5 Shore D		
Type of Certificate cURus Amount stranding 1 Stranding 5 wires around Core filler twisted Filler yes wire arrangement brown, black, blue, white, green-yellow Cable weigth 41,8 g/m Material jacket PUR Shore hardness jacket 90 ± 5 Shore A Freedom from ingredients (jacket) lead-free, cadmium-free, CFC-free, halogen-free, silicone-free Outer-diameter (jacket) 4,8 mm Tolerance outer diameter (sheath) ± 5 % Material wire insulation PP Amount wires 5 Outer diameter insulation 1,25 mm Outer diameter tolerance core insulation ± 5 % Shore hardness wire insulation 70 ± 5 Shore D		
Amount stranding 1 Stranding 5 wires around Core filler twisted Filler yes wire arrangement brown, black, blue, white, green-yellow Cable weigth 41,8 g/m Material jacket PUR Shore hardness jacket 90 ± 5 Shore A Freedom from ingredients (jacket) lead-free, cadmium-free, CFC-free, halogen-free, silicone-free Outer-diameter (jacket) 4,8 mm Tolerance outer diameter (sheath) ± 5 % Material wire insulation PP Amount wires 5 Outer diameter insulation 1,25 mm Outer diameter tolerance core insulation ± 5 % Shore hardness wire insulation 70 ± 5 Shore D		·
Stranding 5 wires around Core filler twisted Filler yes wire arrangement brown, black, blue, white, green-yellow Cable weigth 41,8 g/m Material jacket PUR Shore hardness jacket 90 ± 5 Shore A Freedom from ingredients (jacket) lead-free, cadmium-free, CFC-free, halogen-free, silicone-free Outer-diameter (jacket) 4,8 mm Tolerance outer diameter (sheath) ± 5 % Material wire insulation PP Amount wires 5 Outer diameter insulation 1,25 mm Outer diameter tolerance core insulation ± 5 % Shore hardness wire insulation 70 ± 5 Shore D		
Filler yes wire arrangement brown, black, blue, white, green-yellow Cable weigth 41,8 g/m Material jacket PUR Shore hardness jacket 90 ± 5 Shore A Freedom from ingredients (jacket) lead-free, cadmium-free, CFC-free, halogen-free, silicone-free Outer-diameter (jacket) 4,8 mm Tolerance outer diameter (sheath) ± 5 % Material wire insulation PP Amount wires 5 Outer diameter insulation 1,25 mm Outer diameter tolerance core insulation ± 5 % Shore hardness wire insulation 70 ± 5 Shore D		5 wires around Core filler twisted
Cable weigth 41,8 g/m Material jacket PUR Shore hardness jacket 90 ± 5 Shore A Freedom from ingredients (jacket) lead-free, cadmium-free, CFC-free, halogen-free Outer-diameter (jacket) 4,8 mm Tolerance outer diameter (sheath) ± 5 % Material wire insulation PP Amount wires 5 Outer diameter insulation 1,25 mm Outer diameter tolerance core insulation ± 5 % Shore hardness wire insulation 70 ± 5 Shore D	Filler	yes
Material jacket PUR Shore hardness jacket 90 ± 5 Shore A Freedom from ingredients (jacket) lead-free, cadmium-free, CFC-free, halogen-free, silicone-free Outer-diameter (jacket) 4,8 mm Tolerance outer diameter (sheath) ± 5 % Material wire insulation PP Amount wires 5 Outer diameter insulation 1,25 mm Outer diameter tolerance core insulation ± 5 % Shore hardness wire insulation 70 ± 5 Shore D	wire arrangement	brown, black, blue, white, green-yellow
Material jacket PUR Shore hardness jacket 90 ± 5 Shore A Freedom from ingredients (jacket) lead-free, cadmium-free, CFC-free, halogen-free, silicone-free Outer-diameter (jacket) 4,8 mm Tolerance outer diameter (sheath) ± 5 % Material wire insulation PP Amount wires 5 Outer diameter insulation 1,25 mm Outer diameter tolerance core insulation ± 5 % Shore hardness wire insulation 70 ± 5 Shore D		
Shore hardness jacket 90 ± 5 Shore A Freedom from ingredients (jacket) lead-free, cadmium-free, CFC-free, halogen-free, silicone-free Outer-diameter (jacket) 4,8 mm Tolerance outer diameter (sheath) ± 5 % Material wire insulation PP Amount wires 5 Outer diameter insulation 1,25 mm Outer diameter tolerance core insulation ± 5 % Shore hardness wire insulation 70 ± 5 Shore D		
Outer-diameter (jacket) 4,8 mm Tolerance outer diameter (sheath) ± 5 % Material wire insulation PP Amount wires 5 Outer diameter insulation 1,25 mm Outer diameter tolerance core insulation ± 5 % Shore hardness wire insulation 70 ± 5 Shore D	Shore hardness jacket	90 ± 5 Shore A
Tolerance outer diameter (sheath) $\pm 5\%$ Material wire insulation PP Amount wires 5 Outer diameter insulation 1,25 mm Outer diameter tolerance core insulation $\pm 5\%$ Shore hardness wire insulation 70 ± 5 Shore D	·	lead-free, cadmium-free, CFC-free, halogen-free, silicone-free
Material wire insulation PP Amount wires 5 Outer diameter insulation 1,25 mm Outer diameter tolerance core insulation ± 5 % Shore hardness wire insulation 70 ± 5 Shore D	Outer-diameter (jacket)	4,8 mm
Amount wires 5 Outer diameter insulation 1,25 mm Outer diameter tolerance core insulation ± 5 % Shore hardness wire insulation 70 ± 5 Shore D	Tolerance outer diameter (sheath)	±5%
Outer diameter insulation 1,25 mm Outer diameter tolerance core insulation ± 5 % Shore hardness wire insulation 70 ± 5 Shore D	Material wire insulation	PP
Outer diameter tolerance core insulation $\pm 5\%$ Shore hardness wire insulation 70 ± 5 Shore D	Amount wires	5
Shore hardness wire insulation 70 ± 5 Shore D	Outer diameter insulation	1,25 mm
	Outer diameter tolerance core insulation	±5%
Ingredient freeness wire insulation lead-free, cadmium-free, CFC-free, halogen-free, silicone-free	Shore hardness wire insulation	70 ± 5 Shore D
	Ingredient freeness wire insulation	lead-free, cadmium-free, CFC-free, halogen-free, silicone-free



Amount strands (wire)	42
Diameter of single wires	0,1 mm
Conductor crosssection (wire)	0,34 mm²
Material conductor wire	Stranded copper wire, bare
Conductor type (wire)	strand class 6
Traversing distance (C-track)	10 m @ 25 °C horizontal
Nominal voltage AC max.	300 V
Current load capacity (standard)	to DIN VDE 0298-4
Current load capacity min. wire	4,5 A
Electrical resistance line constant wire	57 Ω/km @ 20 °C
AC withstand voltage (wire - wire)	2,5 kV @ 60 s
Power frequency withstand voltage (wire - jacket)	2,5 kV @ 60 s
Min. operating temperature (static)	-40 °C
Max. operating temperature (fixed)	80 °C / 90 °C @ 10000 h Operation
Operating temperature min. (dynamic)	-25 °C
Operating temperature max. (dynamic)	80 °C / 90 °C @ 10000 h Operation
Flame resistance	UL 1581 § 1100 FT2 IEC 60332-2-2 UL 1581 § 1090
chemical resistance	Good, application-related testing
Gasoline resistance	Good, application-related testing
Oil resistance	DIN EN 60811-404 Good, application-related testing
Bending radius (fixed)	5 x Outer diameter
Bending radius (dynamic)	10 x Outer diameter
Travel speed (C-track)	10 Mio. @ 25 °C
No. of torsion cycles	2 Mio.
Torsion stress	± 180 °/m
Torsion speed	35 cycles/min