

M12 Power female recept. T-cod. front

PVC-wires 4x1.5 0.5m

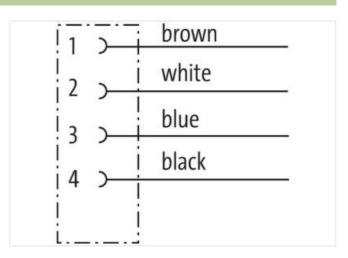
Flange female M12, 4-pole T-coded Front mounting with multi-strand wire

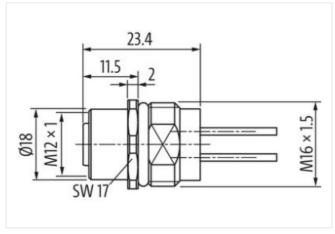
The resistance to aggressive media should be individually tested for your application. Further details on request. Further cable lengths on request.

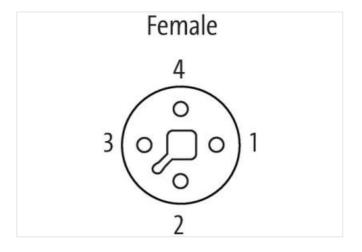
Link to Product

Illustration









Product may differ from Image

Cable length	0,5 m	
Side 1		
Tightening torque	0,6 Nm	
Coating contact	gold plated	
Family construction form	M12P	
Thread	M12 x 1	
Coding	Т	

The information in this Product-PDF has been compiled with the utmost care.

Liability for the correctness completeness and topicality of the information is restricted to gross negligence. Version: 2024-05-17



stay connected

Material contact	Copper alloy	
Commercial data		
ECLASS-6.0	27279220	
ECLASS-6.1	27279220	
ECLASS-7.0	27440103	
ECLASS-8.0	27440103	
ECLASS-9.0	27440103	
ECLASS-10.1	27440103	
ECLASS-11.1	27440103	
ECLASS-12.0	27440103	
ETIM-5.0	EC002635	
customs tariff number	85444290	
GTIN	4048879651585	
Packaging unit	1	
Electrical data Supply		
Operating voltage AC max.	63 V	
Operating voltage DC max.	63 V	
Current operating per contact max.	12 A	
Installation Connection		
Mounting set	M16 x 1.5	
Width across flats	SW17	
Mating cycles min.	100	
	100	
Device protection Electrical		
Degree of protection (EN IEC 60529)	IP68	
Additional condition protection degree	inserted, screwed	
Pollution Degree	3	
Rated surge voltage	1,5 kV	
Material group (IEC 60664-1)	II	
Mechanical data Material data		
Material contact carrier	PA	
Mechanical data Mounting data		
Mounting method	inserted, screwed	
Environmental characteristics Climatic		
Operating temperature min.	-40 °C	
Operating temperature max.	85 °C	
Additional condition temperature range	depending on cable quality	
· · ·	depending on cable quality	
Important installation notes		
Note on strain relief	Protect the connectors by suitable measures from mechanical loads, e.g. by the usage of cable ties.	
Note on bending radius	Attention: Observe the permissible bending radii when laying cables, as the IP protection class can be endangered by excessive bending forces.	
Resistances Cable		
Cable identification	941	
wire arrangement	brown, white, blue, black	
Material wire insulation	PVC	
Amount wires	4	
Conductor crosssection (wire)	1,5 mm²	
Min. operating temperature (static)	-40 °C	
Max. operating temperature (fixed)	85 °C	
Flame resistance	UL 1581 § 1090 UL 1581 § 1100 FT2 IEC 60332-2-2	
chemical resistance	Good, application-related testing	
Gasoline resistance	Good, application-related testing	

The information in this Product-PDF has been compiled with the utmost care. Liability for the correctness completeness and topicality of the information is restricted to gross negligence. Version: 2024-05-17



Oil resistance

DIN EN 60811-404 | Good, application-related testing