

## M8 male 0° A-cod. / MSUD valve plug CI-9.4mm small

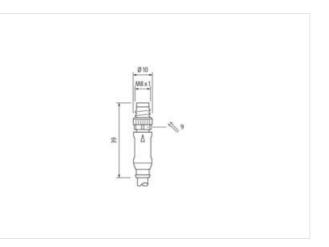
PVC 3x0.34 bk UL/CSA 1m

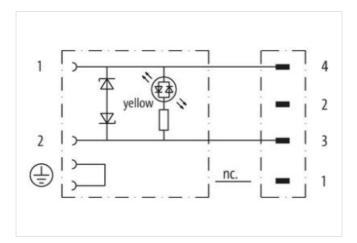
MSUD Plastic housings with good resistance against chemicals and oils. Form CI (9.4 mm) Male M8 straight 24 V AC ±20% / DC ±25% 4-pole Z-Diode + LED Art-No. 7005 - M8 Lite - (plastic hexagonal screw) on request Further cable lengths on request.

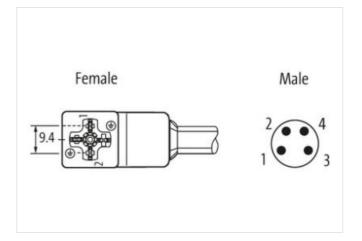
## Link to Product

Illustration



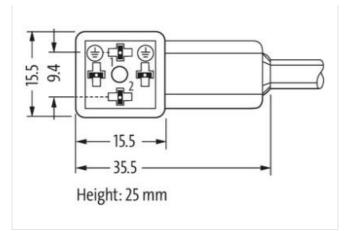






The information in this Product-PDF has been compiled with the utmost care. Liability for the correctness completeness and topicality of the information is restricted to gross negligence. Version: 2024-05-19





Product may differ from Image

Cable length	1 m
Side 1	
Tightening torque	0,4 Nm
Mounting method	inserted, screwed
Coating contact	silver-plated
Family construction form	MSUD
Thread	M3
suitable for corrugated tube (internal Ø)	6,5 mm
Material contact	Copper alloy
Material	PUR
No. of poles	4
Side 2	
Tightening torque	0,4 Nm
Mounting method	inserted, screwed
Coating contact	gold plated
Family construction form	M8
Thread	M8 x 1
Material contact	Copper alloy
Material	PBT
No. of poles	4
Width across flats	SW9
Commercial data	
ECLASS-6.0	27279218
ECLASS-7.0	27279218
ECLASS-8.0	27279218
ECLASS-9.0	27060311
ECLASS-10.1	27060312
ECLASS-11.1	27060312
ECLASS-12.0	27060312
ETIM-5.0	EC001855
customs tariff number	85444290
GTIN	4048879119023
Packaging unit	1
Electrical data   Supply	
Operating voltage AC	24 V
Operating voltage AC min.	19,2 V
Operating voltage AC max.	28,8 V

The information in this Product-PDF has been compiled with the utmost care. Liability for the correctness completeness and topicality of the information is restricted to gross negligence. Version: 2024-05-19



Operating voltage DC	24 V
Operating voltage DC min.	18 V
· · · · ·	30 V
Operating voltage DC max. Cut-off peak voltage max.	55 V
	4 A
Current operating per contact max.	15 mA
	ISTIA
Diagnostics	
Status indication LED	yellow
Device protection   Electrical	
Degree of protection (EN IEC 60529)	IP65, IP67
Additional condition protection degree	inserted, screwed
Pollution Degree	3
Rated surge voltage	0,8 kV
Material group (IEC 60664-1)	I
Additional suppressor	Diode, Z-Diode
Mechanical data   Material data	
Coating locking	Nickeled
Color housing	black
Material gasket	PUR
Material housing	Plastic
Locking material	Zinc die-casting
Mechanical data   Mounting data	
Mounting method	inserted, screwed
Environmental characteristics   Climatic	
Operating temperature min.	-25 °C
opolating temperature mini	20 0
Operating temperature max	85 °C
Operating temperature max. Additional condition temperature range	85 °C depending on cable quality
Additional condition temperature range	85 °C depending on cable quality
Additional condition temperature range Important installation notes	depending on cable quality
Additional condition temperature range	depending on cable quality Protect the connectors by suitable measures from mechanical loads, e.g. by the usage of cable ties.
Additional condition temperature range Important installation notes	depending on cable quality
Additional condition temperature range Important installation notes Note on strain relief	depending on cable quality Protect the connectors by suitable measures from mechanical loads, e.g. by the usage of cable ties. Attention: Observe the permissible bending radii when laying cables, as the IP protection class can be
Additional condition temperature range Important installation notes Note on strain relief Note on bending radius	depending on cable quality Protect the connectors by suitable measures from mechanical loads, e.g. by the usage of cable ties. Attention: Observe the permissible bending radii when laying cables, as the IP protection class can be
Additional condition temperature range Important installation notes Note on strain relief Note on bending radius Conformity	depending on cable quality         Protect the connectors by suitable measures from mechanical loads, e.g. by the usage of cable ties.         Attention: Observe the permissible bending radii when laying cables, as the IP protection class can be endangered by excessive bending forces.
Additional condition temperature range         Important installation notes         Note on strain relief         Note on bending radius         Conformity         Product standard	depending on cable quality         Protect the connectors by suitable measures from mechanical loads, e.g. by the usage of cable ties.         Attention: Observe the permissible bending radii when laying cables, as the IP protection class can be endangered by excessive bending forces.         DIN EN 61076-2-114 (M8)
Additional condition temperature range         Important installation notes         Note on strain relief         Note on bending radius         Conformity         Product standard         Installation   Cable         Cable identification	depending on cable quality         Protect the connectors by suitable measures from mechanical loads, e.g. by the usage of cable ties.         Attention: Observe the permissible bending radii when laying cables, as the IP protection class can be endangered by excessive bending forces.
Additional condition temperature range Important installation notes Note on strain relief Note on bending radius Conformity Product standard Installation   Cable	depending on cable quality         Protect the connectors by suitable measures from mechanical loads, e.g. by the usage of cable ties.         Attention: Observe the permissible bending radii when laying cables, as the IP protection class can be endangered by excessive bending forces.         DIN EN 61076-2-114 (M8)         613         1
Additional condition temperature range         Important installation notes         Note on strain relief         Note on bending radius         Conformity         Product standard         Installation   Cable         Cable identification         Cable Type         Jacket Color	depending on cable quality Protect the connectors by suitable measures from mechanical loads, e.g. by the usage of cable ties. Attention: Observe the permissible bending radii when laying cables, as the IP protection class can be endangered by excessive bending forces. DIN EN 61076-2-114 (M8) 613
Additional condition temperature range         Important installation notes         Note on strain relief         Note on bending radius         Conformity         Product standard         Installation   Cable         Cable identification         Cable Type         Jacket Color         Type of Certificate	depending on cable quality         Protect the connectors by suitable measures from mechanical loads, e.g. by the usage of cable ties.         Attention: Observe the permissible bending radii when laying cables, as the IP protection class can be endangered by excessive bending forces.         DIN EN 61076-2-114 (M8)         613         1         black
Additional condition temperature range         Important installation notes         Note on strain relief         Note on bending radius         Conformity         Product standard         Installation   Cable         Cable identification         Cable Type         Jacket Color	depending on cable quality         Protect the connectors by suitable measures from mechanical loads, e.g. by the usage of cable ties.         Attention: Observe the permissible bending radii when laying cables, as the IP protection class can be endangered by excessive bending forces.         DIN EN 61076-2-114 (M8)         613         1         black         cURus
Additional condition temperature range         Important installation notes         Note on strain relief         Note on bending radius         Conformity         Product standard         Installation   Cable         Cable identification         Cable Type         Jacket Color         Type of Certificate         Amount stranding	depending on cable quality Protect the connectors by suitable measures from mechanical loads, e.g. by the usage of cable ties. Attention: Observe the permissible bending radii when laying cables, as the IP protection class can be endangered by excessive bending forces. DIN EN 61076-2-114 (M8) 613 1 black cURus 1
Additional condition temperature range         Important installation notes         Note on strain relief         Note on bending radius         Conformity         Product standard         Installation   Cable         Cable identification         Cable Type         Jacket Color         Type of Certificate         Amount stranding         Stranding	depending on cable quality         Protect the connectors by suitable measures from mechanical loads, e.g. by the usage of cable ties.         Attention: Observe the permissible bending radii when laying cables, as the IP protection class can be endangered by excessive bending forces.         DIN EN 61076-2-114 (M8)         613         1         black         cURus         1         3 wires twisted
Additional condition temperature range         Important installation notes         Note on strain relief         Note on bending radius         Conformity         Product standard         Installation   Cable         Cable identification         Cable Type         Jacket Color         Type of Certificate         Amount stranding         Stranding         wire arrangement	depending on cable quality Protect the connectors by suitable measures from mechanical loads, e.g. by the usage of cable ties. Attention: Observe the permissible bending radii when laying cables, as the IP protection class can be endangered by excessive bending forces. DIN EN 61076-2-114 (M8) 613 1 black cURus 1 3 wires twisted brown, black, blue
Additional condition temperature range         Important installation notes         Note on strain relief         Note on bending radius         Conformity         Product standard         Installation   Cable         Cable identification         Cable Type         Jacket Color         Type of Certificate         Amount stranding         Stranding         wire arrangement         Cable weigth	depending on cable quality         Protect the connectors by suitable measures from mechanical loads, e.g. by the usage of cable ties.         Attention: Observe the permissible bending radii when laying cables, as the IP protection class can be endangered by excessive bending forces.         DIN EN 61076-2-114 (M8)         613         1         black         cURus         1         3 wires twisted         brown, black, blue         34,1 g/m
Additional condition temperature range         Important installation notes         Note on strain relief         Note on bending radius         Conformity         Product standard         Installation   Cable         Cable identification         Cable Type         Jacket Color         Type of Certificate         Amount stranding         Stranding         wire arrangement         Cable weigth         Material jacket	depending on cable quality Protect the connectors by suitable measures from mechanical loads, e.g. by the usage of cable ties. Attention: Observe the permissible bending radii when laying cables, as the IP protection class can be endangered by excessive bending forces. DIN EN 61076-2-114 (M8) 613 1 black cURus 1 3 wires twisted brown, black, blue 34,1 g/m PVC
Additional condition temperature range         Important installation notes         Note on strain relief         Note on bending radius         Conformity         Product standard         Installation   Cable         Cable identification         Cable Type         Jacket Color         Type of Certificate         Amount stranding         Stranding         wire arrangement         Cable weigth         Material jacket         Shore hardness jacket	depending on cable quality Protect the connectors by suitable measures from mechanical loads, e.g. by the usage of cable ties. Attention: Observe the permissible bending radii when laying cables, as the IP protection class can be endangered by excessive bending forces. DIN EN 61076-2-114 (M8) 613 1 613 1 black cURus 1 3 wires twisted brown, black, blue 34,1 g/m PVC 85 ± 5 Shore A
Additional condition temperature range         Important installation notes         Note on strain relief         Note on bending radius         Conformity         Product standard         Installation   Cable         Cable identification         Cable Type         Jacket Color         Type of Certificate         Amount stranding         Stranding         wire arrangement         Cable weigth         Material jacket         Shore hardness jacket         Freedom from ingredients (jacket)	depending on cable quality         Protect the connectors by suitable measures from mechanical loads, e.g. by the usage of cable ties.         Attention: Observe the permissible bending radii when laying cables, as the IP protection class can be endangered by excessive bending forces.         DIN EN 61076-2-114 (M8)         613         1         black         cURus         1         3 wires twisted         brown, black, blue         34,1 g/m         PVC         85 ± 5 Shore A         lead-free, cadmium-free, CFC-free, silicone-free
Additional condition temperature range         Important installation notes         Note on strain relief         Note on bending radius         Conformity         Product standard         Installation   Cable         Cable identification         Cable Type         Jacket Color         Type of Certificate         Amount stranding         Stranding         wire arrangement         Cable weigth         Material jacket         Shore hardness jacket         Freedom from ingredients (jacket)         Outer-diameter (jacket)	depending on cable quality         Protect the connectors by suitable measures from mechanical loads, e.g. by the usage of cable ties.         Attention: Observe the permissible bending radii when laying cables, as the IP protection class can be endangered by excessive bending forces.         DIN EN 61076-2-114 (M8)         613         1         black         cURus         1         3 wires twisted         brown, black, blue         34,1 g/m         PVC         85 ± 5 Shore A         lead-free, cadmium-free, CFC-free, silicone-free         4,6 mm
Additional condition temperature range         Important installation notes         Note on strain relief         Note on bending radius         Conformity         Product standard         Installation   Cable         Cable identification         Cable Type         Jacket Color         Type of Certificate         Amount stranding         Stranding         wire arrangement         Cable weigth         Material jacket         Shore hardness jacket         Freedom from ingredients (jacket)         Outer-diameter (jacket)	depending on cable quality         Protect the connectors by suitable measures from mechanical loads, e.g. by the usage of cable ties.         Attention: Observe the permissible bending radii when laying cables, as the IP protection class can be endangered by excessive bending forces.         DIN EN 61076-2-114 (M8)         613         1         black         cURus         1         3 wires twisted         brown, black, blue         34,1 g/m         PVC         85 ± 5 Shore A         lead-free, cadmium-free, CFC-free, silicone-free         4,6 mm         ± 5 %
Additional condition temperature range         Important installation notes         Note on strain relief         Note on bending radius         Conformity         Product standard         Installation   Cable         Cable identification         Cable Type         Jacket Color         Type of Certificate         Amount stranding         Stranding         wire arrangement         Cable weigth         Material jacket         Shore hardness jacket         Freedom from ingredients (jacket)         Outer-diameter (jacket)         Tolerance outer diameter (sheath)         Material wire insulation	depending on cable quality         Protect the connectors by suitable measures from mechanical loads, e.g. by the usage of cable ties.         Attention: Observe the permissible bending radii when laying cables, as the IP protection class can be endangered by excessive bending forces.         DIN EN 61076-2-114 (M8)         613         1         black         cURus         1         3 wires twisted         brown, black, blue         34,1 g/m         PVC         85 ± 5 Shore A         lead-free, cadmium-free, CFC-free, silicone-free         4,6 mm         ± 5 %         PVC
Additional condition temperature range         Important installation notes         Note on strain relief         Note on bending radius         Conformity         Product standard         Installation   Cable         Cable identification         Cable Type         Jacket Color         Type of Certificate         Amount stranding         Stranding         wire arrangement         Cable weigth         Material jacket         Shore hardness jacket         Freedom from ingredients (jacket)         Outer-diameter (jacket)         Tolerance outer diameter (sheath)         Material wire insulation         Amount wires	depending on cable quality         Protect the connectors by suitable measures from mechanical loads, e.g. by the usage of cable ties.         Attention: Observe the permissible bending radii when laying cables, as the IP protection class can be endangered by excessive bending forces.         DIN EN 61076-2-114 (M8)         613         1         black         cURus         1         3 wires twisted         brown, black, blue         34,1 g/m         PVC         85 ± 5 Shore A         lead-free, cadmium-free, CFC-free, silicone-free         4,6 mm         ± 5 %         PVC         3

The information in this Product-PDF has been compiled with the utmost care. Liability for the correctness completeness and topicality of the information is restricted to gross negligence. Version: 2024-05-19



Shore hardness wire insulation	45 ± 5 Shore D
Material properties wire insulation	good machinability
Ingredient freeness wire insulation	lead-free, cadmium-free, CFC-free, silicone-free
Amount strands (wire)	19
Diameter of single wires	0,15 mm
Conductor crosssection (wire)	0,34 mm <sup>2</sup>
Material conductor wire	Stranded copper wire, bare
Conductor type (wire)	Strand class 5
Nominal voltage AC max.	300 V
Current load capacity (standard)	to DIN VDE 0298-4
Current load capacity min. wire	6 A
Electrical resistance line constant wire	57 Ω/km @ 20 °C
AC withstand voltage (wire - wire)	2 kV @ 60 s
Power frequency withstand voltage (wire - jacket)	2 kV @ 60 s
Min. operating temperature (static)	-30 °C
Max. operating temperature (fixed)	0° ℃
Operating temperature min. (dynamic)	-5 °C
Operating temperature max. (dynamic)	0° ℃
UV resistance	DIN EN ISO 4892-2 A
Flame resistance	IEC 60332-2-2   UL 1581 § 1100 FT2   UL 1581 § 1090
chemical resistance	Good, application-related testing
Gasoline resistance	Good, application-related testing
Oil resistance	Good, application-related testing   DIN EN 60811-404
Bending radius (fixed)	5 x Outer diameter

The information in this Product-PDF has been compiled with the utmost care. Liability for the correctness completeness and topicality of the information is restricted to gross negligence. Version: 2024-05-19