

3

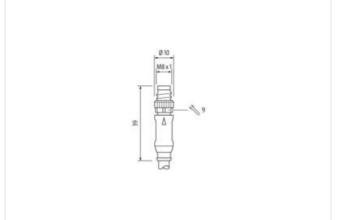
## M8 male 0° / M8 female 90° A-cod. LED

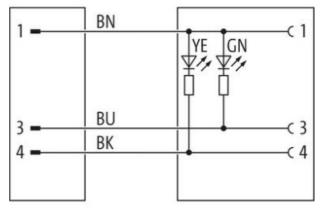
PUR 3x0.25 gy UL/CSA+drag ch. 0.3m

Male straight – female 90° M8 – M8, 3-pole 2× LED (PNP), (NPN) on request Art-No. 7005 - M8 Lite - (plastic hexagonal screw) on request Further cable lengths on request. Plastic housings with good resistance against chemicals and oils. The resistance to aggressive media should be individually tested for your application. Further details on request.

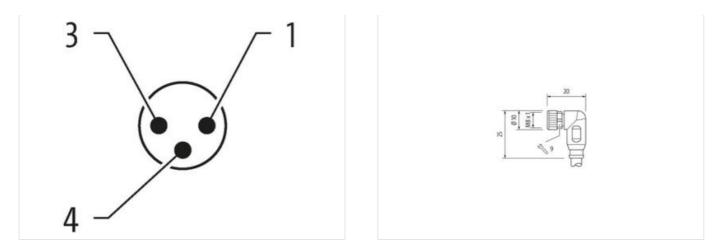
## Link to Product











Product may differ from Image



| Cable length  | 0,3 m          |
|---|----------------|
| Side 1  |                |
| Tightening torque                                   | 0,4 Nm         |
| Family construction form                            | M8             |
| Thread  | M8 x 1         |
| suitable for corrugated tube (internal Ø)           | 6,5 mm         |
| Width across flats                                  | SW9            |
| Side 2  |                |
| Tightening torque                                   | 0,4 Nm         |
| Thread  | M8 x 1         |
| Commercial data                                     |                |
| ECLASS-6.0  | 27279218       |
| ECLASS-6.1  | 27279218       |
| ECLASS-7.0  | 27279218       |
| ECLASS-8.0  | 27279218       |
| ECLASS-9.0  | 27060311       |
| ECLASS-10.1   | 27060311       |
| ECLASS-11.1   | 27060311       |
| ECLASS-12.0   | 27060311       |
| ETIM-5.0  | EC001855       |
| customs tariff number                               | 85444290       |
| GTIN  | 4048879127578  |
| Packaging unit                                      | 1              |
| Electrical data   Supply                            |                |
| Operating voltage DC                                | 24 V           |
| Operating voltage DC min.                           | 18 V           |
| Operating voltage DC max.                           | 30 V           |
| Operating voltage DC max. (UL-listed)               | 30 V           |
| Current operating per contact max.                  | 4 A            |
| Diagnostics   |                |
| Status indication LED                               | green, yellow  |
| Device protection   Electrical                      |                |
| ation in this Product-PDF has been compiled with th | he utmost care |

The information in this Product-PDF has been compiled with the utmost care. Liability for the correctness completeness and topicality of the information is restricted to gross negligence. Version: 2024-05-20



| Degree of protection (EN IEC 60529)      | IP65, IP67, IP68, IP66K  |
|--|--|
| Additional condition protection degree   | inserted, screwed  |
| Pollution Degree                         | 3  |
| Rated surge voltage                      | 0.8 kV   |
| Material group (IEC 60664-1)             |  |
| Mechanical data   Material data          |  |
|  | Nielestad  |
| Coating locking                          | Nickeled<br>PUR  |
| Material housing                         |  |
| Locking material                         | Zinc die-casting   |
| Mechanical data   Mounting data          |  |
| Mounting method                          | inserted, screwed, Shaking protection  |
| Environmental characteristics   Climatic |  |
| Operating temperature min.               | -25 °C   |
| Operating temperature max.               | 85 °C  |
| Additional condition temperature range   | depending on cable quality   |
| Important installation notes             |  |
| Note on strain relief                    | Protect the connectors by suitable measures from mechanical loads, e.g. by the usage of cable ties.  |
| Note on bending radius                   | Attention: Observe the permissible bending radii when laying cables, as the IP protection class can be endangered by excessive bending forces. |
| -  | Circangered by excessive benuing iordes.   |
| Conformity                               |  |
| Product standard                         | DIN EN 61076-2-114 (M8)  |
| Installation   Cable                     |  |
| Cable identification                     | 230  |
| Cable Type                               | 3  |
| Jacket Color                             | gray   |
| Type of Certificate                      | cURus  |
| Amount stranding                         | 1  |
| Stranding                                | 3 wires twisted  |
| wire arrangement                         | brown, black, blue   |
| Cable weigth                             | 26,4 g/m   |
| Material jacket                          | PUR  |
| Shore hardness jacket                    | 90 ± 5 Shore A   |
| Freedom from ingredients (jacket)        | lead-free, cadmium-free, CFC-free, halogen-free, silicone-free   |
| Outer-diameter (jacket)                  | 4,1 mm   |
| Tolerance outer diameter (sheath)        | ±5%  |
| Material wire insulation                 | PP   |
| Amount wires                             | 3  |
| Outer diameter insulation                | 1,25 mm  |
| Outer diameter tolerance core insulation | ± 5 %  |
| Shore hardness wire insulation           | 70 ± 5 Shore D   |
| Ingredient freeness wire insulation      | lead-free, cadmium-free, CFC-free, halogen-free, silicone-free   |
| Amount strands (wire)                    | 32   |
| Diameter of single wires                 | 0,1 mm   |
| Conductor crosssection (wire)            | 0,25 mm²   |
| Material conductor wire                  | Stranded copper wire, bare   |
| Conductor type (wire)                    | strand class 6   |
| Traversing distance (C-track)            | 10 m @ 25 °C   horizontal  |
| Nominal voltage AC max.                  | 300 V  |
| Current load capacity (standard)         | to DIN VDE 0298-4  |
| Current load capacity min. wire          | 4,5 A  |
| Electrical resistance line constant wire | 79 Ω/km @ 20 °C  |
| AC withstand voltage (wire - wire)       | 2,5 kV @ 60 s  |

The information in this Product-PDF has been compiled with the utmost care. Liability for the correctness completeness and topicality of the information is restricted to gross negligence. Version: 2024-05-20



| Power frequency withstand voltage (wire - jacket) | 2,5 kV @ 60 s  |
|---|--|
| Min. operating temperature (static)               | -40 °C   |
| Max. operating temperature (fixed)                | 80 °C / 90 °C @ 10000 h Operation                    |
| Operating temperature min. (dynamic)              | -25 ℃  |
| Operating temperature max. (dynamic)              | 80 °C / 90 °C @ 10000 h Operation                    |
| Flame resistance                                  | IEC 60332-2-2   UL 1581 § 1090   UL 1581 § 1100 FT2  |
| chemical resistance                               | Good, application-related testing                    |
| Gasoline resistance                               | Good, application-related testing                    |
| Oil resistance                                    | Good, application-related testing   DIN EN 60811-404 |
| Bending radius (fixed)                            | 5 x Outer diameter                                   |
| Bending radius (dynamic)                          | 10 x Outer diameter                                  |
| Travel speed (C-track)                            | 10 Mio. @ 25 °C                                      |
| No. of torsion cycles                             | 2 Mio.   |
| Torsion stress                                    | ± 180 °/m  |
| Torsion speed                                     | 35 cycles/min  |

The information in this Product-PDF has been compiled with the utmost care. Liability for the correctness completeness and topicality of the information is restricted to gross negligence. Version: 2024-05-20