

## 7/8" male 0° IDC

5-pol., 0,75 - 1,5mm<sup>2</sup>, 6,8 - 12,5mm

Male straight 7/8" (5-pole) IDC terminals

Connection cross section: 0.75...1.5 mm<sup>2</sup>

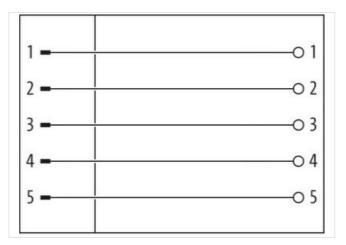
Plastic housings with good resistance against chemicals and oils.

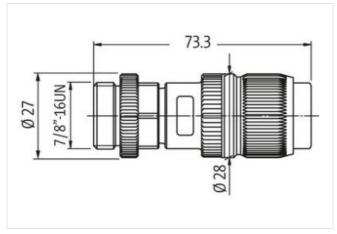
The resistance to aggressive media should be individually tested for your application. Further details on request.

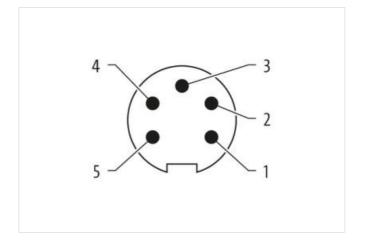
## **Link to Product**

## Illustration









Product may differ from Image

Side 1		
Tightening torque	1,5 Nm	
Thread	7/8"	
Commercial data		
ECLASS-6.0	27279218	
ECLASS-6.1	27260702	
ECLASS-7.0	27440102	
ECLASS-8.0	27440102	
ECLASS-9.0	27440116	

The information in this Product-PDF has been compiled with the utmost care.
Liability for the correctness completeness and topicality of the information is restricted to gross negligence. Version: 2024-05-06



ECLASS-10.1	27440102
ECLASS-11.1	27440102
ECLASS-12.0	27440116
ETIM-5.0	EC002635
customs tariff number	85366990
GTIN	4048879134774
Packaging unit	1
Electrical data   Supply	
Current operating per contact max.	10 A
Current phase - neutral	230 V
Current phase - phase	400 V
Installation	
Connection cross section min.	0,75 mm <sup>2</sup>
Connection cross section max.	1,5 mm <sup>2</sup>
Single wire diameter min.	0,15 mm
Installation   Connection	
Wire insulation diameter max.	2,8 mm
Installation   Pin assignment	
No. of poles	5
Device protection   Electrical	
Degree of protection (EN IEC 60529)	IP65, IP67
Additional condition protection degree	inserted, screwed
Pollution Degree	3
Rated surge voltage	4 kV
Material group (IEC 60664-1)	I
Mechanical data   Material data	
Locking material	Brass
Mechanical data   Mounting data	
Mounting method	inserted, screwed, Shaking protection
Clamping range min.	6,8 mm
Clamping range max.	9,5 mm
Environmental characteristics   Climatic	
Operating temperature min.	-40 °C
Operating temperature max.	85 °C
Important installation notes	
Note on strain relief	Protect the connectors by suitable measures from mechanical loads, e.g. by the usage of cable ties.
Note on bending radius	Attention: Observe the permissible bending radii when laying cables, as the IP protection class can be endangered by excessive bending forces.