


M12 male 0° / M12 female 0° A-cod.

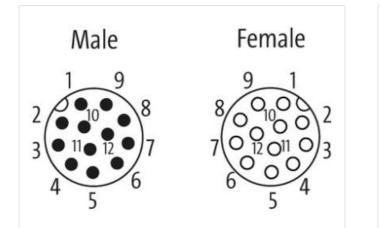
PVC 12x0.14 bk 0.3m

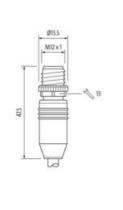
Male straight – female straight M12 – M12, 12-pole Art-No. 7005 - M12 Lite - (plastic hexagonal screw) on request Plastic housings with good resistance against chemicals and oils. The resistance to aggressive media should be individually tested for your application. Further details on request. Further cable lengths on request.

Link to Product



| - | brown ! | C 1 |
|------|-------------------|-------|
| 2 - | blue | —c 2 |
| 3 - | i white i | —c 3 |
| 4 💻 | green | |
| 5 - | j pink j | -c 5 |
| 6 💻 | yellow ! | —c 6 |
| 7 💻 | black | —c 7 |
| 8 💻 | i gray i | —c 8 |
| 9 💻 | red | —c 9 |
| 10 - | <u>į violet į</u> | C 10 |
| 11 - | gray/pink | —c 11 |
| 12 | red/blue | —c 12 |

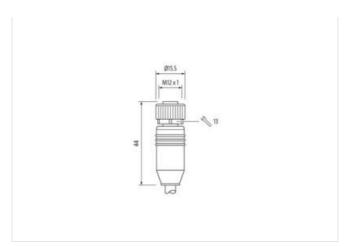




The information in this Product-PDF has been compiled with the utmost care. Liability for the correctness completeness and topicality of the information is restricted to gross negligence. Version: 2024-05-16

Murrelektronik A.S. | Christian August Thorings vei 7 | 4033 Stavanger | Fon +47 32 1790-80 | Fax +47 32 1790-90 | shop@murrelektronik.no | shop.murrelektronik.no





Product may differ from Image



| Cable length | 0,3 m |
|--|-------------------------|
| Side 1 | |
| Tightening torque | 0,6 Nm |
| Mounting method | inserted, screwed |
| Family construction form | M12 |
| Thread | M12 x 1 |
| Width across flats | SW13 |
| Side 2 | |
| Tightening torque | 0,6 Nm |
| Mounting method | inserted, screwed |
| Thread | M12 x 1 |
| Commercial data | |
| ECLASS-6.0 | 27279218 |
| ECLASS-6.1 | 27279218 |
| ECLASS-7.0 | 27279218 |
| ECLASS-8.0 | 27279218 |
| ECLASS-9.0 | 27060311 |
| ECLASS-10.1 | 27060311 |
| ECLASS-11.1 | 27060311 |
| ECLASS-12.0 | 27060311 |
| ETIM-5.0 | EC001855 |
| customs tariff number | 85444290 |
| GTIN | 4048879291484 |
| Packaging unit | 1 |
| Electrical data Supply | |
| Operating voltage AC max. | 30 V |
| Operating voltage DC max. | 30 V |
| Current operating per contact max. | 1,5 A |
| Device protection Electrical | |
| Degree of protection (EN IEC 60529) | IP65, IP67, IP68, IP66K |
| Additional condition protection degree | inserted, screwed |
| | |

The information in this Product-PDF has been compiled with the utmost care. Liability for the correctness completeness and topicality of the information is restricted to gross negligence. Version: 2024-05-16

Murrelektronik A.S. | Christian August Thorings vei 7 | 4033 Stavanger | Fon +47 32 1790-80 | Fax +47 32 1790-90 | shop@murrelektronik.no | shop.murrelektronik.no



| Pollution Degree | 3 | |
|--|---|--|
| Rated surge voltage | 0,8 kV | |
| Material group (IEC 60664-1) | | |
| Mechanical data Material data | | |
| Coating locking | Nickeled | |
| Locking material | Zinc die-casting | |
| | | |
| Mechanical data Mounting data | incarted account Obalian antestian | |
| Mounting method | inserted, screwed, Shaking protection | |
| Environmental characteristics Climatic | | |
| Operating temperature min. | -25 °C | |
| Operating temperature max. | 85 °C | |
| Additional condition temperature range | depending on cable quality | |
| Important installation notes | | |
| Note on strain relief | Protect the connectors by suitable measures from mechanical loads, e.g. by the usage of cable ties. | |
| Note on bending radius | Attention: Observe the permissible bending radii when laying cables, as the IP protection class can be endangered by excessive bending forces. | |
| Conformity | | |
| Product standard | DIN EN 61076-2-101 (M12) | |
| Installation Cable | | |
| Cable identification | 493 | |
| Jacket Color | gray | |
| Amount stranding | 1 | |
| Stranding | 6 wires twisted | |
| Cable shielding (type) | copper braiding, bare | |
| Filler | yes | |
| wire arrangement | white, brown, green, yellow, gray, pink, blue, red | |
| Cable weigth | 37,4 g/m | |
| Material jacket | PUR | |
| Outer-diameter (jacket) | 5,2 mm | |
| Tolerance outer diameter (sheath) | ±5% | |
| Amount wires | 6 | |
| Outer diameter insulation | 1,05 mm | |
| Outer diameter tolerance core insulation | ±5% | |
| Amount strands (wire) | 18 | |
| Diameter of single wires | 0,1 mm | |
| Conductor crosssection (wire) | 0,14 mm ² | |
| Material conductor wire | Stranded copper wire, bare | |
| Min. operating temperature (static) | -40 °C | |
| Max. operating temperature (fixed) | 80 °C | |
| Operating temperature min. (dynamic) | -5 °C | |
| Operating temperature max. (dynamic) | 80 °C | |
| UV resistance | DIN EN ISO 4892-2 A | |
| Flame resistance | UL 1581 § 1100 FT2 UL 1581 § 1090 IEC 60332-2-2 | |
| chemical resistance | Good, application-related testing | |
| Gasoline resistance | Good, application-related testing | |
| Oil resistance | Good, application-related testing DIN EN 60811-404 | |
| Bending radius (fixed) | 10 x Outer diameter | |
| Bending radius (dynamic) | 10 x Outer diameter | |
| Travel speed (C-track) | 4 Mio. | |

The information in this Product-PDF has been compiled with the utmost care. Liability for the correctness completeness and topicality of the information is restricted to gross negligence. Version: 2024-05-16

Murrelektronik A.S. | Christian August Thorings vei 7 | 4033 Stavanger | Fon +47 32 1790-80 | Fax +47 32 1790-90 | shop@murrelektronik.no | shop.murrelektronik.no