

M12 male 0° / M12 female 0° Y-cod. shielded

PUR AWG20/26 shielded gn UL/CSA+drag ch. 0.6m

Ethernet CAT5
Male straight – female straight
M12 – M12, 8-pole
Y-coded
shielded

Transmission properties with channel transmission up to 50 m


Further cable lengths on request.

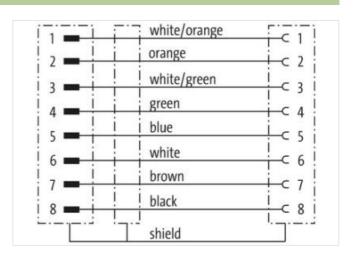
Plastic housings with good resistance against chemicals and oils.

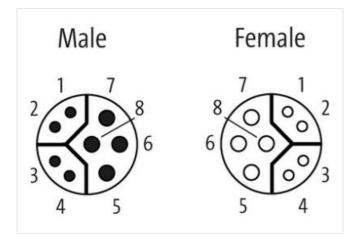
The resistance to aggressive media should be individually tested for your application. Further details on request.

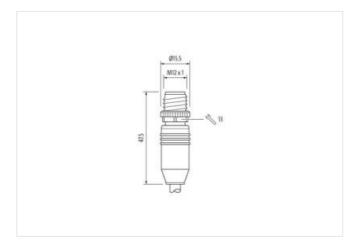
Link to Product

Illustration



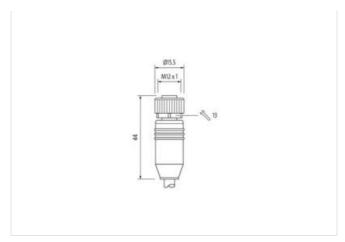








stay connected



Product may differ from Image



0,6 M 0,6 Nm M12 M12 x 1 Y
M12 M12 x 1 Y
M12 M12 x 1 Y
M12 x 1 Y
Υ
DUD
PUR
SW13
0,6 Nm
M12
M12 x 1
Υ
PUR
27061801
27060307
27060307
27060307
27060307
27060307
27060307
27060307
85444290
4048879857055
1
50 V
50 V
30 V
30 V
0,5 A

The information in this Product-PDF has been compiled with the utmost care. Liability for the correctness completeness and topicality of the information is restricted to gross negligence. Version: 2024-05-19



stay connected

Operating current per power contact max.	6 A
Industrial communication	
Transfer parameters	CAT5e, Class D (ISO/IEC 11801)
Data transmission rate max.	100 MBit/s
Industrial communication Ethernet func	tionality
duplex	Full duplex
Device protection Electrical	· · · · · · · ·
•	IDAT IDAT IDAA IDAAK
Degree of protection (EN IEC 60529)	IP65, IP67, IP68, IP66K
Additional condition protection degree Pollution Degree	inserted, screwed 3
Rated surge voltage	0,8 kV
Material group (IEC 60664-1)	U,0 KV
,	'
Mechanical data Material data	
Coating locking	Nickeled
Locking material	Zinc die-casting
Mechanical data Mounting data	
Mounting method	inserted, screwed, Shaking protection
Environmental characteristics Climatic	
Operating temperature min.	-25 °C
Operating temperature max.	85 °C
Additional condition temperature range	depending on cable quality
Important installation notes	
Note on strain relief	Protect the connectors by suitable measures from mechanical loads, e.g. by the usage of cable ties.
	Attention: Observe the permissible bending radii when laying cables, as the IP protection class can be
Note on bending radius	endangered by excessive bending forces.
Installation Cable	
Cable identification	805
Jacket Color	green
Type of Certificate	cURus
Amount stranding	1
O: "	
Stranding	4 wires around 1 Filler twisted
Stranding Amount stranding (type 2)	4 wires around 1 Filler twisted 1
Amount stranding (type 2)	1
Amount stranding (type 2) Stranding (type 2) Cable shielding (type) Cable shielding (coverage)	1 4 wires around Stranding combination with Filler twisted
Amount stranding (type 2) Stranding (type 2) Cable shielding (type) Cable shielding (coverage) Pair shielding (type)	1 4 wires around Stranding combination with Filler twisted copper braid, tinned 85 % copper braid, tinned
Amount stranding (type 2) Stranding (type 2) Cable shielding (type) Cable shielding (coverage) Pair shielding (type) Banding	1 4 wires around Stranding combination with Filler twisted copper braid, tinned 85 %
Amount stranding (type 2) Stranding (type 2) Cable shielding (type) Cable shielding (coverage) Pair shielding (type) Banding Filler	1 4 wires around Stranding combination with Filler twisted copper braid, tinned 85 % copper braid, tinned Fleece, Foil yes
Amount stranding (type 2) Stranding (type 2) Cable shielding (type) Cable shielding (coverage) Pair shielding (type) Banding Filler wire arrangement	1 4 wires around Stranding combination with Filler twisted copper braid, tinned 85 % copper braid, tinned Fleece, Foil yes black, brown, white, blue, (orange-white, green, orange, green-white)
Amount stranding (type 2) Stranding (type 2) Cable shielding (type) Cable shielding (coverage) Pair shielding (type) Banding Filler wire arrangement Cable weigth	1 4 wires around Stranding combination with Filler twisted copper braid, tinned 85 % copper braid, tinned Fleece, Foil yes black, brown, white, blue, (orange-white, green, orange, green-white) 107,8 g/m
Amount stranding (type 2) Stranding (type 2) Cable shielding (type) Cable shielding (coverage) Pair shielding (type) Banding Filler wire arrangement Cable weigth Material jacket	1 4 wires around Stranding combination with Filler twisted copper braid, tinned 85 % copper braid, tinned Fleece, Foil yes black, brown, white, blue, (orange-white, green, orange, green-white) 107,8 g/m PUR
Amount stranding (type 2) Stranding (type 2) Cable shielding (type) Cable shielding (coverage) Pair shielding (type) Banding Filler wire arrangement Cable weigth Material jacket Shore hardness jacket	1 4 wires around Stranding combination with Filler twisted copper braid, tinned 85 % copper braid, tinned Fleece, Foil yes black, brown, white, blue, (orange-white, green, orange, green-white) 107,8 g/m PUR 90 ± 5 Shore A
Amount stranding (type 2) Stranding (type 2) Cable shielding (type) Cable shielding (coverage) Pair shielding (type) Banding Filler wire arrangement Cable weigth Material jacket Shore hardness jacket Freedom from ingredients (jacket)	1 4 wires around Stranding combination with Filler twisted copper braid, tinned 85 % copper braid, tinned Fleece, Foil yes black, brown, white, blue, (orange-white, green, orange, green-white) 107,8 g/m PUR 90 ± 5 Shore A lead-free, cadmium-free, CFC-free, halogen-free, silicone-free
Amount stranding (type 2) Stranding (type 2) Cable shielding (type) Cable shielding (coverage) Pair shielding (type) Banding Filler wire arrangement Cable weigth Material jacket Shore hardness jacket Freedom from ingredients (jacket) Outer-diameter (jacket)	1 4 wires around Stranding combination with Filler twisted copper braid, tinned 85 % copper braid, tinned Fleece, Foil yes black, brown, white, blue, (orange-white, green, orange, green-white) 107,8 g/m PUR 90 ± 5 Shore A lead-free, cadmium-free, CFC-free, halogen-free, silicone-free 8,1 mm
Amount stranding (type 2) Stranding (type 2) Cable shielding (type) Cable shielding (coverage) Pair shielding (type) Banding Filler wire arrangement Cable weigth Material jacket Shore hardness jacket Freedom from ingredients (jacket) Outer-diameter (jacket) Tolerance outer diameter (sheath)	1 4 wires around Stranding combination with Filler twisted copper braid, tinned 85 % copper braid, tinned Fleece, Foil yes black, brown, white, blue, (orange-white, green, orange, green-white) 107,8 g/m PUR 90 ± 5 Shore A lead-free, cadmium-free, CFC-free, halogen-free, silicone-free 8,1 mm ± 5 %
Amount stranding (type 2) Stranding (type 2) Cable shielding (type) Cable shielding (coverage) Pair shielding (type) Banding Filler wire arrangement Cable weigth Material jacket Shore hardness jacket Freedom from ingredients (jacket) Outer-diameter (jacket) Tolerance outer diameter (sheath) Material wire insulation	1 4 wires around Stranding combination with Filler twisted copper braid, tinned 85 % copper braid, tinned Fleece, Foil yes black, brown, white, blue, (orange-white, green, orange, green-white) 107,8 g/m PUR 90 ± 5 Shore A lead-free, cadmium-free, CFC-free, halogen-free, silicone-free 8,1 mm ± 5 % PP
Amount stranding (type 2) Stranding (type 2) Cable shielding (type) Cable shielding (coverage) Pair shielding (type) Banding Filler wire arrangement Cable weigth Material jacket Shore hardness jacket Freedom from ingredients (jacket) Outer-diameter (jacket) Tolerance outer diameter (sheath) Material wire insulation Amount wires	1 4 wires around Stranding combination with Filler twisted copper braid, tinned 85 % copper braid, tinned Fleece, Foil yes black, brown, white, blue, (orange-white, green, orange, green-white) 107,8 g/m PUR 90 ± 5 Shore A lead-free, cadmium-free, CFC-free, halogen-free, silicone-free 8,1 mm ± 5 % PP
Amount stranding (type 2) Stranding (type 2) Cable shielding (type) Cable shielding (coverage) Pair shielding (type) Banding Filler wire arrangement Cable weigth Material jacket Shore hardness jacket Freedom from ingredients (jacket) Outer-diameter (jacket) Tolerance outer diameter (sheath) Material wire insulation Amount wires Outer diameter insulation	1 4 wires around Stranding combination with Filler twisted copper braid, tinned 85 % copper braid, tinned Fleece, Foil yes black, brown, white, blue, (orange-white, green, orange, green-white) 107,8 g/m PUR 90 ± 5 Shore A lead-free, cadmium-free, CFC-free, halogen-free, silicone-free 8,1 mm ± 5 % PP 4 1,5 mm
Amount stranding (type 2) Stranding (type 2) Cable shielding (type) Cable shielding (coverage) Pair shielding (type) Banding Filler wire arrangement Cable weigth Material jacket Shore hardness jacket Freedom from ingredients (jacket) Outer-diameter (jacket) Tolerance outer diameter (sheath) Material wire insulation Amount wires	1 4 wires around Stranding combination with Filler twisted copper braid, tinned 85 % copper braid, tinned Fleece, Foil yes black, brown, white, blue, (orange-white, green, orange, green-white) 107,8 g/m PUR 90 ± 5 Shore A lead-free, cadmium-free, CFC-free, halogen-free, silicone-free 8,1 mm ± 5 % PP



Amount strands (wire)	19
Diameter of single wires	20 AWG
Conductor crosssection (wire)	20 AWG
Material conductor wire	Stranded copper wire, bare
Material wire insulation (Data)	PP
Outer diameter wire insulation (Data)	1,1 mm
Tolerance outer diameter wire insulation (data)	±5%
Shore hardness wire insulation (Data)	55 ± 5 Shore D
Ingredient freeness wire insulation (Data)	lead-free, cadmium-free, CFC-free, halogen-free, silicone-free
Amount wires (Data)	4
Amount strands wire (Data)	19
Diameter of single wires (Data)	26 AWG
Conductor crosssection wire (Data)	26 AWG
Material conductor wire (Data)	Stranded copper wire, bare
Traversing distance (C-track)	5 m
Nominal voltage AC max.	60 V
Current load capacity (standard)	to DIN VDE 0298-4
Current load capacity min. wire	5,9 A
Current load capacity min. Wire (Data)	2 A
Characteristic impedance	100 Ω ± 15 % @ 1 MHz
Electrical resistance line constant wire	35 Ω/km
Electrical resistance coating wire (Data)	140 Ω/km
AC withstand voltage (wire - wire)	1 kV @ 60 s
Electrical capacity line constant (wire - wire)	52000 pF/km
Power frequency withstand voltage (wire - jacket)	1 kV @ 60 s
AC withstand voltage (wire - shield)	1 kV @ 60 s
Min. operating temperature (static)	-50 °C
Max. operating temperature (fixed)	80 °C / 90 °C @ 10000 h Operation
Operating temperature min. (dynamic)	-40 °C
Operating temperature max. (dynamic)	80 °C / 90 °C @ 10000 h Operation
Flame resistance	UL 1581 § 1100 FT2 IEC 60332-2-2 UL 1581 § 1090
chemical resistance	Good, application-related testing
Gasoline resistance	Good, application-related testing
Oil resistance	Good, application-related testing DIN EN 60811-404
Bending radius (installation)	x Outer diameter
Bending radius (fixed)	5 x Outer diameter
Bending radius (dynamic)	10 x Outer diameter
Travel speed (C-track)	5 Mio.
No. of torsion cycles	2 Mio.
Torsion stress	± 30 °/m
Torsion speed	35 cycles/min