

## M12 male 0° A-cod. / MSUD valve plug C-8mm

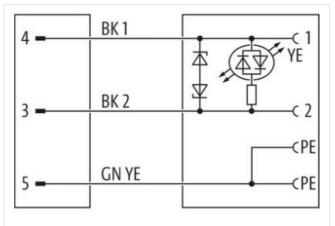
PUR 3x0.75 bk UL/CSA 3m

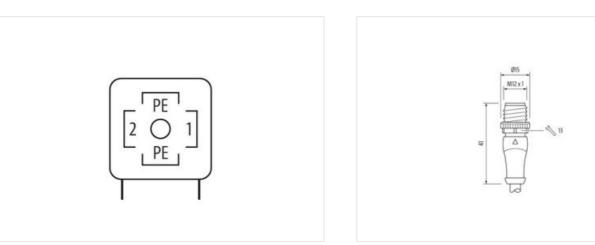
Form C (8 mm) – M12, male straight 24 V AC ±20% / DC ±25% LED and suppression Further cable lengths on request. Plastic housings with good resistance against chemicals and oils. The resistance to aggressive media should be individually tested for your application. Further details on request.

## Link to Product



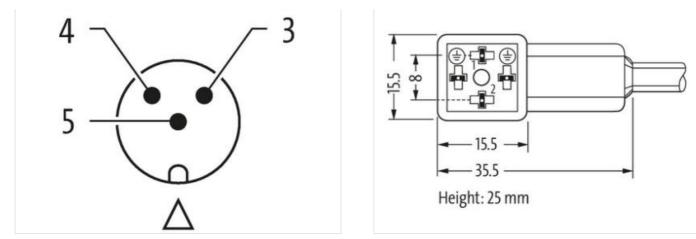






The information in this Product-PDF has been compiled with the utmost care. Liability for the correctness completeness and topicality of the information is restricted to gross negligence. Version: 2024-05-20





Product may differ from Image



Cable length	3 m
Side 1	
Tightening torque	0,6 Nm
Mounting method	inserted, screwed
Family construction form	M12
Thread	M12 x 1
suitable for corrugated tube (internal Ø)	10 mm
Coding	A
No. of poles	3
Width across flats	SW13
Degree of protection (EN IEC 60529)	IP67
Side 2	
Tightening torque	0,4 Nm
Family construction form	MSUD C
Thread	M2.5
No. of poles	4
Degree of protection (EN IEC 60529)	IP67
Commercial data	
ECLASS-6.0	27279218
ECLASS-6.1	27279218
ECLASS-7.0	27279218
ECLASS-8.0	27279218
ECLASS-9.0	27060312
ECLASS-10.1	27060312
ECLASS-11.1	27060312
ECLASS-12.0	27060312
ETIM-5.0	EC001855
customs tariff number	85444290
GTIN	4048879145749
Packaging unit	1
Electrical data	
Capacity CX	20 ms

The information in this Product-PDF has been compiled with the utmost care. Liability for the correctness completeness and topicality of the information is restricted to gross negligence. Version: 2024-05-20



## Electrical data | Supply

Electrical data   Supply	
Operating voltage AC	24 V
Operating voltage AC min.	19,2 V
Operating voltage AC max.	28,8 V
Operating voltage DC	24 V
Operating voltage DC min.	18 V
Operating voltage DC max.	30 V
Cut-off peak voltage max.	55 V
Current operating per contact max.	4 A
Diagnostics	
Status indication LED	yellow
Device protection   Electrical	
Additional condition protection degree	inserted, screwed
Pollution Degree	3
Rated surge voltage	0,8 kV
Material group (IEC 60664-1)	
Additional suppressor	Z-Diode
Mechanical data   Material data	
Coating locking	Nickeled
Color housing	black
Material housing	Plastic
Locking material	Zinc die-casting
Mechanical data   Mounting data	
Mounting method	inserted, screwed
Environmental characteristics   Climatic	
Operating temperature min.	-25 °C
Operating temperature max.	85 °C
Additional condition temperature range	depending on cable quality
Important installation notes	
Important installation notes Note on strain relief	Protect the connectors by suitable measures from mechanical loads, e.g. by the usage of cable ties. Attention: Observe the permissible bending radii when laying cables, as the IP protection class can be
Important installation notes	Protect the connectors by suitable measures from mechanical loads, e.g. by the usage of cable ties.
Important installation notes Note on strain relief	Protect the connectors by suitable measures from mechanical loads, e.g. by the usage of cable ties. Attention: Observe the permissible bending radii when laying cables, as the IP protection class can be
Important installation notes Note on strain relief Note on bending radius	Protect the connectors by suitable measures from mechanical loads, e.g. by the usage of cable ties. Attention: Observe the permissible bending radii when laying cables, as the IP protection class can be
Important installation notes Note on strain relief Note on bending radius Conformity	Protect the connectors by suitable measures from mechanical loads, e.g. by the usage of cable ties. Attention: Observe the permissible bending radii when laying cables, as the IP protection class can be endangered by excessive bending forces.
Important installation notes         Note on strain relief         Note on bending radius         Conformity         Product standard	Protect the connectors by suitable measures from mechanical loads, e.g. by the usage of cable ties. Attention: Observe the permissible bending radii when laying cables, as the IP protection class can be endangered by excessive bending forces.
Important installation notes         Note on strain relief         Note on bending radius         Conformity         Product standard         Installation   Cable         Cable identification         Cable Type	Protect the connectors by suitable measures from mechanical loads, e.g. by the usage of cable ties. Attention: Observe the permissible bending radii when laying cables, as the IP protection class can be endangered by excessive bending forces. DIN EN 61076-2-101 (M12); DIN EN 175301-803 (Valve Plug)
Important installation notes         Note on strain relief         Note on bending radius         Conformity         Product standard         Installation   Cable         Cable identification         Cable Type         Printing color of wire insulation	Protect the connectors by suitable measures from mechanical loads, e.g. by the usage of cable ties.         Attention: Observe the permissible bending radii when laying cables, as the IP protection class can be endangered by excessive bending forces.         DIN EN 61076-2-101 (M12); DIN EN 175301-803 (Valve Plug)         626
Important installation notes         Note on strain relief         Note on bending radius         Conformity         Product standard         Installation   Cable         Cable identification         Cable Type         Printing color of wire insulation         Jacket Color	Protect the connectors by suitable measures from mechanical loads, e.g. by the usage of cable ties.         Attention: Observe the permissible bending radii when laying cables, as the IP protection class can be endangered by excessive bending forces.         DIN EN 61076-2-101 (M12); DIN EN 175301-803 (Valve Plug)         626         2         white (isolation black)         black
Important installation notes         Note on strain relief         Note on bending radius         Conformity         Product standard         Installation   Cable         Cable identification         Cable Type         Printing color of wire insulation	Protect the connectors by suitable measures from mechanical loads, e.g. by the usage of cable ties.         Attention: Observe the permissible bending radii when laying cables, as the IP protection class can be endangered by excessive bending forces.         DIN EN 61076-2-101 (M12); DIN EN 175301-803 (Valve Plug)         626         2         white (isolation black)
Important installation notes         Note on strain relief         Note on bending radius         Conformity         Product standard         Installation   Cable         Cable identification         Cable Identification         Cable Type         Printing color of wire insulation         Jacket Color         Type of Certificate         Amount stranding	Protect the connectors by suitable measures from mechanical loads, e.g. by the usage of cable ties.         Attention: Observe the permissible bending radii when laying cables, as the IP protection class can be endangered by excessive bending forces.         DIN EN 61076-2-101 (M12); DIN EN 175301-803 (Valve Plug)         626         2         white (isolation black)         black         cURus         1
Important installation notes         Note on strain relief         Note on bending radius         Conformity         Product standard         Installation   Cable         Cable identification         Cable Type         Printing color of wire insulation         Jacket Color         Type of Certificate	Protect the connectors by suitable measures from mechanical loads, e.g. by the usage of cable ties.         Attention: Observe the permissible bending radii when laying cables, as the IP protection class can be endangered by excessive bending forces.         DIN EN 61076-2-101 (M12); DIN EN 175301-803 (Valve Plug)         626         2         white (isolation black)         black         cURus
Important installation notes         Note on strain relief         Note on bending radius         Conformity         Product standard         Installation   Cable         Cable identification         Cable Type         Printing color of wire insulation         Jacket Color         Type of Certificate         Amount stranding         Stranding         wire arrangement	Protect the connectors by suitable measures from mechanical loads, e.g. by the usage of cable ties.         Attention: Observe the permissible bending radii when laying cables, as the IP protection class can be endangered by excessive bending forces.         DIN EN 61076-2-101 (M12); DIN EN 175301-803 (Valve Plug)         626         2         white (isolation black)         black         cURus         1
Important installation notes         Note on strain relief         Note on bending radius         Conformity         Product standard         Installation   Cable         Cable identification         Cable Type         Printing color of wire insulation         Jacket Color         Type of Certificate         Amount stranding         Stranding	Protect the connectors by suitable measures from mechanical loads, e.g. by the usage of cable ties.         Attention: Observe the permissible bending radii when laying cables, as the IP protection class can be endangered by excessive bending forces.         DIN EN 61076-2-101 (M12); DIN EN 175301-803 (Valve Plug)         626         2         white (isolation black)         black         cURus         1         3 wires twisted         black 1, black 2, green-yellow         55,33 g/m
Important installation notes         Note on strain relief         Note on bending radius         Conformity         Product standard         Installation   Cable         Cable identification         Cable Type         Printing color of wire insulation         Jacket Color         Type of Certificate         Amount stranding         Stranding         wire arrangement	Protect the connectors by suitable measures from mechanical loads, e.g. by the usage of cable ties.         Attention: Observe the permissible bending radii when laying cables, as the IP protection class can be endangered by excessive bending forces.         DIN EN 61076-2-101 (M12); DIN EN 175301-803 (Valve Plug)         626         2         white (isolation black)         black         cURus         1         3 wires twisted         black 1, black 2, green-yellow
Important installation notes         Note on strain relief         Note on bending radius         Conformity         Product standard         Installation   Cable         Cable identification         Cable identification         Cable Type         Printing color of wire insulation         Jacket Color         Type of Certificate         Amount stranding         Stranding         wire arrangement         Cable weigth	Protect the connectors by suitable measures from mechanical loads, e.g. by the usage of cable ties.         Attention: Observe the permissible bending radii when laying cables, as the IP protection class can be endangered by excessive bending forces.         DIN EN 61076-2-101 (M12); DIN EN 175301-803 (Valve Plug)         626         2         white (isolation black)         black         cURus         1         3 wires twisted         black 1, black 2, green-yellow         55,33 g/m
Important installation notes         Note on strain relief         Note on bending radius         Conformity         Product standard         Installation   Cable         Cable identification         Cable Type         Printing color of wire insulation         Jacket Color         Type of Certificate         Amount stranding         Stranding         wire arrangement         Cable weigth         Material jacket	Protect the connectors by suitable measures from mechanical loads, e.g. by the usage of cable ties.         Attention: Observe the permissible bending radii when laying cables, as the IP protection class can be endangered by excessive bending forces.         DIN EN 61076-2-101 (M12); DIN EN 175301-803 (Valve Plug)         626         2         white (isolation black)         black         cURus         1         3 wires twisted         black 1, black 2, green-yellow         55,33 g/m         PUR
Important installation notesNote on strain reliefNote on bending radiusConformityProduct standardInstallation   CableCable identificationCable identificationCable TypePrinting color of wire insulationJacket ColorType of CertificateAmount strandingStrandingwire arrangementCable weigthMaterial jacketShore hardness jacket	Protect the connectors by suitable measures from mechanical loads, e.g. by the usage of cable ties.         Attention: Observe the permissible bending radii when laying cables, as the IP protection class can be endangered by excessive bending forces.         DIN EN 61076-2-101 (M12); DIN EN 175301-803 (Valve Plug)         626         2         white (isolation black)         black         cURus         1         3 wires twisted         black 1, black 2, green-yellow         55,33 g/m         PUR         85 ± 5 Shore A
Important installation notes         Note on strain relief         Note on bending radius         Conformity         Product standard         Installation   Cable         Cable identification         Cable identification         Cable Type         Printing color of wire insulation         Jacket Color         Type of Certificate         Amount stranding         Stranding         wire arrangement         Cable weigth         Material jacket         Shore hardness jacket         Freedom from ingredients (jacket)	Protect the connectors by suitable measures from mechanical loads, e.g. by the usage of cable ties.         Attention: Observe the permissible bending radii when laying cables, as the IP protection class can be endangered by excessive bending forces.         DIN EN 61076-2-101 (M12); DIN EN 175301-803 (Valve Plug)         626         2         white (isolation black)         black         cURus         1         3 wires twisted         black 1, black 2, green-yellow         55,33 g/m         PUR         85 ± 5 Shore A         lead-free, cadmium-free, CFC-free, silicone-free
Important installation notesNote on strain reliefNote on bending radiusConformityProduct standardInstallation   CableCable identificationCable identificationCable TypePrinting color of wire insulationJacket ColorType of CertificateAmount strandingStrandingwire arrangementCable weigthMaterial jacketShore hardness jacketFreedom from ingredients (jacket)Outer-diameter (jacket)	Protect the connectors by suitable measures from mechanical loads, e.g. by the usage of cable ties.         Attention: Observe the permissible bending radii when laying cables, as the IP protection class can be endangered by excessive bending forces.         DIN EN 61076-2-101 (M12); DIN EN 175301-803 (Valve Plug)         626         2         white (isolation black)         black         cURus         1         3 wires twisted         black 1, black 2, green-yellow         55,33 g/m         PUR         85 ± 5 Shore A         lead-free, cadmium-free, CFC-free, silicone-free         5,9 mm

The information in this Product-PDF has been compiled with the utmost care. Liability for the correctness completeness and topicality of the information is restricted to gross negligence. Version: 2024-05-20



Amount wires	3
Outer diameter insulation	1,8 mm
Outer diameter tolerance core insulation	±5%
Shore hardness wire insulation	43 ± 5 Shore D
Ingredient freeness wire insulation	lead-free, cadmium-free, CFC-free, silicone-free
Printing color of wire insulation	white (isolation black)
Amount strands (wire)	42
Diameter of single wires	0,15 mm
Conductor crosssection (wire)	0,75 mm <sup>2</sup>
Material conductor wire	Stranded copper wire, bare
Conductor type (wire)	strand class 6
Traversing distance (C-track)	5 m @ 25 °C   horizontal
Nominal voltage AC max.	300 V
Current load capacity (standard)	to DIN VDE 0298-4
Current load capacity min. wire	12 A
Electrical resistance line constant wire	26 Ω/km @ 20 °C
AC withstand voltage (wire - wire)	2 kV @ 60 s
Power frequency withstand voltage (wire - jacket)	2 kV @ 60 s
Min. operating temperature (static)	-30 °C
Max. operating temperature (fixed)	80 °C
Operating temperature min. (dynamic)	-5 °C
Operating temperature max. (dynamic)	80 °C
chemical resistance	Good, application-related testing
Gasoline resistance	Good, application-related testing
Oil resistance	DIN EN 60811-404
Bending radius (fixed)	10 x Outer diameter
Bending radius (dynamic)	15 x Outer diameter
Travel speed (C-track)	2 Mio. @ 25 °C

The information in this Product-PDF has been compiled with the utmost care. Liability for the correctness completeness and topicality of the information is restricted to gross negligence. Version: 2024-05-20