

## M12 male 0° A-cod. / MSUD valve plug BI-11mm

PUR 3x0.75 bk UL/CSA+drag ch. 0.3m

**MSUD** 

Form BI (11 mm) - M12, male straight 24 V AC  $\pm 20\%$  / DC  $\pm 25\%$ 

LED and suppression

Further cable lengths on request.

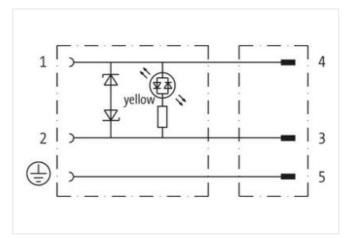
Plastic housings with good resistance against chemicals and oils.

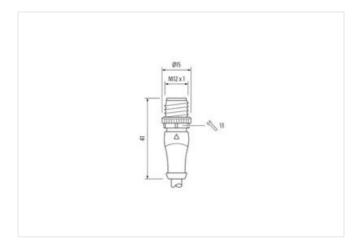
The resistance to aggressive media should be individually tested for your application. Further details on request.

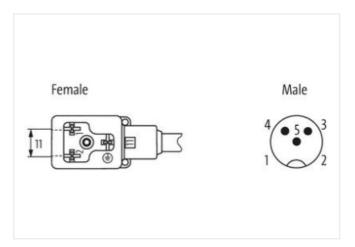
## **Link to Product**

## Illustration



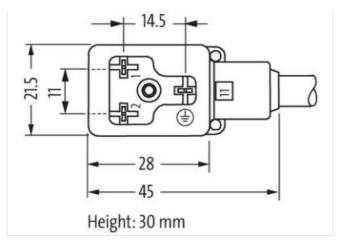








stay connected



Product may differ from Image



| Cable length                              | 0,3 m         |
|---|---------------|
| Side 1                                    |               |
| Tightening torque                         | 0,4 Nm        |
| Family construction form                  | MSUD          |
| Thread                                    | M3            |
| No. of poles                              | 3             |
| Degree of protection (EN IEC 60529)       | IP67          |
| Side 2                                    |               |
| Tightening torque                         | 0,6 Nm        |
| Family construction form                  | M12           |
| Thread                                    | M12 x 1       |
| suitable for corrugated tube (internal Ø) | 10 mm         |
| Coding                                    | A             |
| No. of poles                              | 3             |
| Width across flats                        | SW13          |
| Degree of protection (EN IEC 60529)       | IP67          |
| Commercial data                           |               |
| ECLASS-6.0                                | 27279218      |
| ECLASS-6.1                                | 27279218      |
| ECLASS-7.0                                | 27279218      |
| ECLASS-8.0                                | 27279218      |
| ECLASS-9.0                                | 27060312      |
| ECLASS-10.1                               | 27060312      |
| ECLASS-11.1                               | 27060312      |
| ECLASS-12.0                               | 27060312      |
| ETIM-5.0                                  | EC001855      |
| customs tariff number                     | 85444290      |
| GTIN                                      | 4048879148795 |
| Packaging unit                            | 1             |
| Electrical data                           |               |
| Capacity CX                               | 20 ms         |
| Electrical data   Supply                  |               |



stay connected

| Operating voltage AC                          | 24 V  |
|---|---|
| Operating voltage AC min.                     | 19,2 V  |
| Operating voltage AC max.                     | 28.8 V  |
| Operating voltage DC                          | 24 V  |
| Operating voltage DC min.                     | 18 V  |
| Operating voltage DC max.                     | 30 V  |
| Cut-off peak voltage max.                     | 55 V  |
| Current operating per contact max.            | 4 A   |
| Diagnostics                                   |   |
| Status indication LED                         | yellow  |
| Device protection   Electrical                |   |
| Additional condition protection degree        | inserted, screwed   |
| Pollution Degree                              | 3   |
| Rated surge voltage                           | 0,8 kV  |
| Mechanical data   Material data               |   |
| ·   | black   |
| Color housing  Material housing               | Plastic   |
| ·   | 1 Idollo  |
| Mechanical data   Mounting data               |   |
| Mounting method                               | inserted, screwed   |
| Environmental characteristics   Climatic      |   |
| Operating temperature min.                    | -25 °C  |
| Operating temperature max.                    | 85 °C   |
| Additional condition temperature range        | depending on cable quality  |
| Important installation notes                  |   |
| •   | District the connectors by suitable massives from machanical leads of a by the years of cable ties  |
| Note on strain relief  Note on bending radius | Protect the connectors by suitable measures from mechanical loads, e.g. by the usage of cable ties.  Attention: Observe the permissible bending radii when laying cables, as the IP protection class can be endangered by excessive bending forces. |
| O and a smaller                               | oridangerod by exceeding forest.  |
| Conformity                                    |   |
| Product standard                              | DIN EN 61076-2-101 (M12); DIN EN 175301-803 (Ventilstecker)   |
| Installation   Cable                          |   |
| Cable identification                          | 636   |
| Cable Type                                    | 3   |
| Printing color of wire insulation             | white (isolation black)   |
| Jacket Color                                  | black   |
| Type of Certificate                           | cURus   |
| Amount stranding                              | 1   |
| Stranding                                     | 3 wires twisted   |
| wire arrangement                              | black 1, black 2, green-yellow  |
| Cable weigth                                  | 56,1 g/m  |
| Material jacket                               | PUR   |
| Shore hardness jacket                         | 90 ± 5 Shore A  |
| Freedom from ingredients (jacket)             | lead-free, cadmium-free, CFC-free, halogen-free, silicone-free  |
| Outer-diameter (jacket)                       | 5,9 mm  |
| Tolerance outer diameter (sheath)             | ± 5 %   |
| Material wire insulation                      | PP  |
| Amount wires                                  | 3   |
| Outer diameter insulation                     | 1,85 mm   |
| Outer diameter tolerance core insulation      | ±5%   |
| Shore hardness wire insulation                | 70 ± 5 Shore D  |
| Ingredient freeness wire insulation           | lead-free, cadmium-free, CFC-free, halogen-free, silicone-free  |
|   | white (isolation black)   |

The information in this Product-PDF has been compiled with the utmost care. Liability for the correctness completeness and topicality of the information is restricted to gross negligence. Version: 2024-05-19



| Amount strands (wire)                             | 42   |
|---|--|
| Diameter of single wires                          | 0,15 mm  |
| Conductor crosssection (wire)                     | 0,75 mm²   |
| Material conductor wire                           | Stranded copper wire, bare                           |
| Conductor type (wire)                             | strand class 6                                       |
| Traversing distance (C-track)                     | 10 m @ 25 °C   horizontal                            |
| Nominal voltage AC max.                           | 300 V  |
| Current load capacity (standard)                  | to DIN VDE 0298-4                                    |
| Current load capacity min. wire                   | 12 A   |
| Electrical resistance line constant wire          | 26 Ω/km @ 20 °C                                      |
| AC withstand voltage (wire - wire)                | 2,5 kV @ 60 s  |
| Power frequency withstand voltage (wire - jacket) | 2,5 kV @ 60 s  |
| Min. operating temperature (static)               | -40 °C   |
| Max. operating temperature (fixed)                | 80 °C / 90 °C @ 10000 h Operation                    |
| Operating temperature min. (dynamic)              | -25 °C   |
| Operating temperature max. (dynamic)              | 80 °C / 90 °C @ 10000 h Operation                    |
| UV resistance                                     | DIN EN ISO 4892-2 A                                  |
| Flame resistance                                  | IEC 60332-2-2   UL 1581 § 1100 FT2   UL 1581 § 1090  |
| chemical resistance                               | Good, application-related testing                    |
| Gasoline resistance                               | Good, application-related testing                    |
| Oil resistance                                    | Good, application-related testing   DIN EN 60811-404 |
| Bending radius (fixed)                            | 5 x Outer diameter                                   |
| Bending radius (dynamic)                          | 10 x Outer diameter                                  |
| Travel speed (C-track)                            | 10 Mio. @ 25 °C                                      |
| No. of torsion cycles                             | 2 Mio.   |
| Torsion stress                                    | ± 180 °/m  |
| Torsion speed                                     | 35 cycles/min  |