

## M12 male 0° A-cod. / MSUD valve plug A-18mm

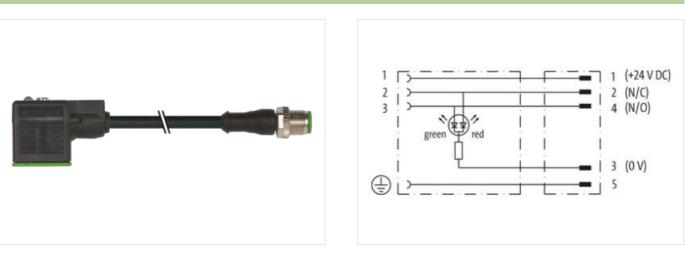
PUR 5x0.34 bk UL/CSA 1.5m

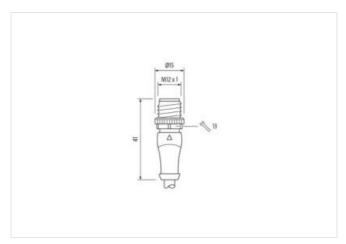
## 

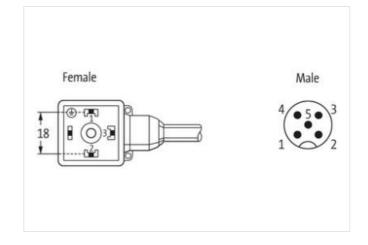
Form A (18 mm) – M12, male straight 24 V DC ±25% LED (red/green) for pressure switches Further cable lengths on request. Plastic housings with good resistance against chemicals and oils. The resistance to aggressive media should be individually tested for your application. Further details on request.

## Link to Product

Illustration



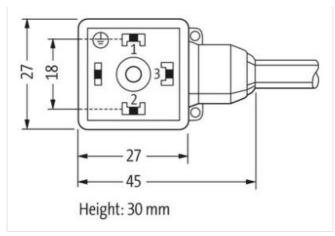




The information in this Product-PDF has been compiled with the utmost care. Liability for the correctness completeness and topicality of the information is restricted to gross negligence. Version: 2024-05-19

Murrelektronik A.S. | Christian August Thorings vei 7 | 4033 Stavanger | Fon +47 32 1790-80 | Fax +47 32 1790-90 | shop@murrelektronik.no | shop.murrelektronik.no





Product may differ from Image



Cable length	1,5 m
Side 1	
Tightening torque	0,4 Nm
Family construction form	MSUD
Thread	M3
Degree of protection (EN IEC 60529)	IP67
Side 2	
Tightening torque	0,6 Nm
Family construction form	M12
Thread	M12 x 1
Width across flats	SW13
Degree of protection (EN IEC 60529)	IP67
Commercial data	
ECLASS-6.0	27279218
ECLASS-6.1	27279218
ECLASS-7.0	27279218
ECLASS-8.0	27279218
ECLASS-9.0	27060312
ECLASS-10.1	27060312
ECLASS-11.1	27060312
ECLASS-12.0	27060312
ETIM-5.0	EC001855
customs tariff number	85444290
GTIN	4048879150491
Packaging unit	1
Electrical data   Supply	
Operating voltage DC	24 V
Operating voltage DC min.	18 V
Operating voltage DC max.	30 V
Current operating per contact max.	4 A
Device protection   Electrical	
Additional condition protection degree	inserted, screwed

The information in this Product-PDF has been compiled with the utmost care. Liability for the correctness completeness and topicality of the information is restricted to gross negligence. Version: 2024-05-19

Murrelektronik A.S. | Christian August Thorings vei 7 | 4033 Stavanger | Fon +47 32 1790-80 | Fax +47 32 1790-90 | shop@murrelektronik.no | shop.murrelektronik.no



Pollution Degree	3
Rated surge voltage	0,8 kV
Mechanical data   Material data	
olor housing	black
faterial housing	Plastic
Mechanical data   Mounting data	
Nounting method	inserted, screwed
Environmental characteristics   Climatic	
Operating temperature min.	-25 °C
perating temperature max.	85 °C
dditional condition temperature range	depending on cable quality
Important installation notes	
lote on strain relief	Protect the connectors by suitable measures from mechanical loads, e.g. by the usage of cable ties.
lote on bending radius	Attention: Observe the permissible bending radii when laying cables, as the IP protection class can be endangered by excessive bending forces.
Conformity	
Conformity	
roduct standard	DIN EN 61076-2-101 (M12); DIN EN 175301-803 (Ventilstecker)
Cable	
able identification	625
able Type	2 (PUR/PVC)
pproval (cable)	UL (AWM-Style 20549/1731), CSA; CE conform
able weight [g/m]	54,78 g
laterial wire	Cu wire, bare
esistor (core)	max. 57 Ω/km (20 °C)
ingle wire Ø (core)	0.1 mm
Construction (core)	42× 0.1 mm (multi-strand wire class 6)
iameter (core)	5× 0.34 mm <sup>2</sup>
WG	similar to AWG 22
laterial wire isolation	PVC
laterial property wire insulation	CFC-, cadmium-, silicone- and lead-free
hore hardness wire isolation	43 ±5 D
Vire-Ø incl. isolation	1.25 mm ±5%
color/numbering of wires	br, bk, bl, wh, gnye longitudinally striped
tranding combination	5 wires twisted around central filler
hield	no
laterial jacket	PUR/PVC
faterial property (jacket)	CFC-, halogen-, cadmium-, silicone- and lead-free, matt, low-adhesion, machine easy to process, abrasion- resistant, hydrolysis and microbial resistant
hore hardness jacket	80 ±5 A (PVC-under jacket); 85 ±5 A (PUR-jacket)
uter-Ø (jacket)	5.0 mm ±5%
olor jacket	black
hemical resistance	good resistance to oil, gasoline and chemicals
lominal voltage	UL 300 V AC
est voltage	2000 V AC
urrent load capacity	to DIN VDE 0298-4
emperature range (fixed)	-30+80 °C
emperature range (mobile)	-5+80 °C
emperature range (mobile)	-5+80 °C 10× outer Ø
<b>G</b> ( )	15× outer Ø
Bending radius (dynamic)	
lo. of bending cycles (C-track) ravel speed (C-track)	max. 2 Mio. (25 °C) max. 3.3 m/s

The information in this Product-PDF has been compiled with the utmost care. Liability for the correctness completeness and topicality of the information is restricted to gross negligence. Version: 2024-05-19

Murrelektronik A.S. | Christian August Thorings vei 7 | 4033 Stavanger | Fon +47 32 1790-80 | Fax +47 32 1790-90 | shop@murrelektronik.no | shop.murrelektronik.no