

## Y-Distributor M12 male / M12 female 0° A-cod.

PUR 3x0.34 ye UL/CSA+drag ch. 1.5m

Y-connector M12 – M12, 4-pole Male straight – females straight bridged

Art-No. 7005 - M12 Lite - (plastic hexagonal screw) on request


Plastic housings with good resistance against chemicals and oils.

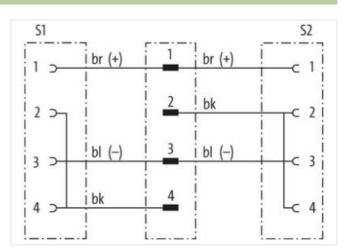
The resistance to aggressive media should be individually tested for your application. Further details on request.

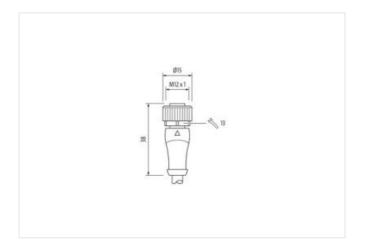
Further cable lengths on request.

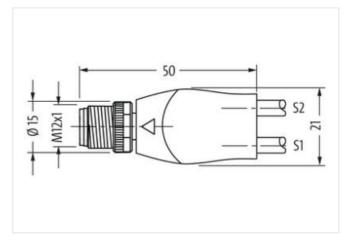
## **Link to Product**

## Illustration

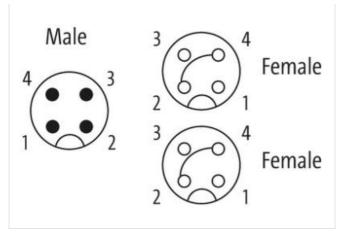












Product may differ from Image





Cable length	1,5 m
Side 1	
Tightening torque	0,6 Nm
Mounting method	inserted, screwed
Family construction form	M12
Thread	M12 x 1
suitable for corrugated tube (internal Ø)	10 mm
Coding	A
Material	PUR
Width across flats	SW13
Degree of protection (EN IEC 60529)	IP65, IP66K, IP67
Side 2	
Tightening torque	0,6 Nm
Mounting method	inserted, screwed
Family construction form	M12
Thread	M12 x 1
Coding	A
Material	PUR
Width across flats	SW13
Degree of protection (EN IEC 60529)	IP65, IP66K, IP67
Side 3	
Family construction form	M12
Coding	A
Commercial data	
ECLASS-6.0	27279218
ECLASS-7.0	27279218
ECLASS-8.0	27279218
ECLASS-9.0	27060311
ECLASS-10.1	27060313
ECLASS-11.1	27060313
ECLASS-12.0	27060313
ETIM-5.0	EC001855

The information in this Product-PDF has been compiled with the utmost care. Liability for the correctness completeness and topicality of the information is restricted to gross negligence. Version: 2024-05-12



stay connected

customs tariff number	85444290
GTIN	4048879157216
Packaging unit	1
Electrical data   Supply	
	OF O.V.
Operating voltage AC max.	250 V
Operating voltage DC max.	250 V
Operating voltage AC (UL-listed)	30 V 30 V
Operating voltage DC (UL-listed)	4 A
Current operating per contact max.	4 A
Installation   Connection	
Mounting set	M12 x 1
Device protection   Electrical	
Additional condition protection degree	inserted, screwed
Pollution Degree	3
Rated surge voltage	2,5 kV
Material group (IEC 60664-1)	I
Mechanical data   Material data	
Coating locking	Nickeled
Coating of fitting	nickel plated
Material gasket	FKM
Locking material	Zinc die-casting
Material screw connection	Zinc die-casting
Mechanical data   Mounting data	
Mounting method	inserted, screwed, Shaking protection
Environmental characteristics   Climatic	
Operating temperature min.	-25 °C
Operating temperature max.	85 °C
Additional condition temperature range	depending on cable quality
Important installation notes	
Note on strain relief	Protect the connectors by suitable measures from mechanical loads, e.g. by the usage of cable ties.
Note on bending radius	Attention: Observe the permissible bending radii when laying cables, as the IP protection class can be endangered by excessive bending forces.
Conformity	
Product standard	DIN EN 61076-2-101 (M12)
Installation   Cable	511 211 01070 2 101 (M12)
·	•••
Cable identification	033
Cable Type	3
Jacket Color	yellow
Type of Certificate	cURus 1
Amount stranding Stranding	
Stranding	3 wires twisted brown, black, blue
wire arrangement Traversing distance (C-track)	10 m @ 25 °C   horizontal
Cable weigth	29,7 g/m
Material jacket	PUR
Shore hardness jacket	90 ± 5 Shore A
Freedom from ingredients (jacket)	lead-free, cadmium-free, CFC-free, halogen-free, silicone-free
Outer-diameter (jacket)	4,1 mm
Tolerance outer diameter (sheath)	±5% PP
Material wire insulation	3
Amount wires	3

The information in this Product-PDF has been compiled with the utmost care. Liability for the correctness completeness and topicality of the information is restricted to gross negligence. Version: 2024-05-12



stav	connected

Outer diameter tolerance core insulation         ± 5 %           Shore hardness wire insulation         70 ± 5 Shore D           Ingredient freeness wire insulation         lead-free, cadmium-free, CFC-free, halogen-free, silicone-free           Amount strands (wire)         42           Diameter of single wires         0,1 mm           Conductor crosssection (wire)         0,34 mm²           Material conductor wire         Stranded copper wire, bare           Conductor type (wire)         strand class 6           Nominal voltage (wire)         strand class 6           Nominal voltage (a Saccial Vision (a Saccial Vision)         to DIN VDE 0298-4           Current load capacity (standard)         to DIN VDE 0298-4           Current load capacity min. wire         6 A           Electrical resistance line constant wire         57 0/mm @ 20 °C           CA withstand voltage (wire - wire)         2,5 kV @ 60 s           Power frequency withstand voltage (wire - wire)         2,5 kV @ 60 s           Min. operating temperature (static)         40 °C           Max. operating temperature (fixed)         80 °C / 90 °C @ 10000 h Operation           Operating temperature min. (dynamic)         -25 °C           Operating temperature max. (dynamic)         80 °C / 90 °C @ 10000 h Operation           Flame resistance         Good, applicatio	Outer diameter insulation	1,25 mm
Ingredient freeness wire insulation lead-free, cadmium-free, CFC-free, halogen-free, silicone-free  Amount strands (wire) 42  Diameter of single wires 0,1 mm  Conductor crosssection (wire) 0,34 mm²  Material conductor wire Stranded copper wire, bare Conductor type (wire) strand class 6  Nominal voltage AC max. 300 V  Current load capacity (standard) to DIN VDE 0298-4  Current load capacity (standard) to DIN VDE 0298-4  Current load capacity min. wire 6 A  Electrical resistance line constant wire 57 Ω/km @ 20 °C  AC withstand voltage (wire - wire) 2,5 kV @ 60 s  Power frequency withstand voltage (wire - jacket) 2,5 kV @ 60 s  Min. operating temperature (static) 40 °C  Max. operating temperature (fixed) 80 °C / 90 °C @ 10000 h Operation  Operating temperature min. (dynamic) -25 °C  Operating temperature max. (dynamic) 80 °C / 90 °C @ 10000 h Operation  Flame resistance UL 1581 § 1991   EC 60332-2-2   UL 1581 § 1100 FT2  chemical resistance Good, application-related testing  Gasoline resistance Good, application-related testing  Gasoline resistance Good, application-related testing   DIN EN 60811-404  Bending radius (fixed) 5 × Outer diameter  Travel speed (C-track) 10 Min. @ 25 °C  No. of torsion cycles 2 Min.  Torsion stress ± 180 °/m	Outer diameter tolerance core insulation	±5%
Amount strands (wire)         42           Diameter of single wires         0,1 mm           Conductor crosssection (wire)         0,34 mm²           Material conductor wire         Stranded copper wire, bare           Conductor type (wire)         strand class 6           Nominal voltage AC max.         300 V           Current load capacity (standard)         to DIN VDE 0298-4           Current load capacity min. wire         6 A           Electrical resistance line constant wire         57 Ω/km @ 20 °C           AC withstand voltage (wire - wire)         2,5 kV @ 60 s           Power frequency withstand voltage (wire - jacket)         2,5 kV @ 60 s           Min. operating temperature (static)         -40 °C           Max. operating temperature (fixed)         80 °C / 90 °C @ 10000 h Operation           Operating temperature min. (dynamic)         -25 °C           Operating temperature max. (dynamic)         80 °C / 90 °C @ 10000 h Operation           Flame resistance         UL 1581 § 1090   IEC 60332-2-2   UL 1581 § 1100 FT2           chemical resistance         Good, application-related testing           Gasoline resistance         Good, application-related testing           Oil resistance         Good, application-related testing   DIN EN 60811-404           Bending radius (fixed)         5 x Outer diameter <td>Shore hardness wire insulation</td> <td>70 ± 5 Shore D</td>	Shore hardness wire insulation	70 ± 5 Shore D
Diameter of single wires  0,1 mm  Conductor crosssection (wire)  0,34 mm²  Material conductor wire  Stranded copper wire, bare  Conductor type (wire)  strand class 6  Nominal voltage AC max.  300 V  Current load capacity (standard)  Current load capacity (standard)  Current load capacity (standard)  Current load capacity min. wire  6 A  Electrical resistance line constant wire  57 Ω/km @ 20 °C  AC withstand voltage (wire - wire)  2,5 kV @ 60 s  Power frequency withstand voltage (wire - alacket)  Min. operating temperature (static)  40 °C  Max. operating temperature (static)  Operating temperature min. (dynamic)  25 °C  Operating temperature min. (dynamic)  Flame resistance  UL 1581 § 1090   EC 60332-2-2   UL 1581 § 1100 FT2  chemical resistance  Good, application-related testing  Gasoline resistance  Good, application-related testing  Oil resistance  Good, application-related testing  Bending radius (fixed)  5 × Outer diameter  Travel speed (C-track)  10 × Outer diameter  Travel speed (C-track)  10 Min. of torsion cycles  ± 180 °/m	Ingredient freeness wire insulation	lead-free, cadmium-free, CFC-free, halogen-free, silicone-free
Conductor crosssection (wire)  Material conductor wire  Stranded copper wire, bare  Stranded copper wire, bare  Stranded copper wire, bare  Stranded copper wire, bare  Strand class 6  Nominal voltage AC max.  300 V  Current load capacity (standard)  to DIN VDE 0298-4  Current load capacity min. wire  6 A  Electrical resistance line constant wire  57 Ω/km @ 20 °C  AC withstand voltage (wire - wire)  2,5 kV @ 60 s  Power frequency withstand voltage (wire - iacket)  Min. operating temperature (static)  Max. operating temperature (fixed)  80 °C / 90 °C @ 10000 h Operation  Operating temperature min. (dynamic)  Operating temperature max. (dynamic)  80 °C / 90 °C @ 10000 h Operation  Flame resistance  UL 1581 § 1090   IEC 60332-2-2   UL 1581 § 1100 FT2  chemical resistance  Good, application-related testing  Gasoline resistance  Good, application-related testing  Oil resistance  Good, application-related testing  Dil resistance  Good application-related testing	Amount strands (wire)	42
Material conductor wire Stranded copper wire, bare  Conductor type (wire) strand class 6  Nominal voltage AC max. 300 V  Current load capacity (standard) to DIN VDE 0298-4  Current load capacity min. wire 6 A  Electrical resistance line constant wire 57 Ω/km @ 20 °C  AC withstand voltage (wire - wire) 2,5 kV @ 60 s  Power frequency withstand voltage (wire - acket) 2,5 kV @ 60 s  Min. operating temperature (static) -40 °C  Max. operating temperature (fixed) 80 °C / 90 °C @ 10000 h Operation  Operating temperature min. (dynamic) -25 °C  Operating temperature max. (dynamic) 80 °C / 90 °C @ 10000 h Operation  Flame resistance UL 1581 § 1090   IEC 60332-2-2   UL 1581 § 1100 FT2  chemical resistance Good, application-related testing  Gasoline resistance Good, application-related testing  Oil resistance Good, application-related testing   DIN EN 60811-404  Bending radius (fixed) 5 × Outer diameter  Travel speed (C-track) 10 Mio. @ 25 °C  No. of torsion cycles ± 180 °/m	Diameter of single wires	0,1 mm
Conductor type (wire) strand class 6  Nominal voltage AC max. 300 V  Current load capacity (standard) to DIN VDE 0298-4  Current load capacity min. wire 6 A  Electrical resistance line constant wire 57 Ω/km @ 20 °C  AC withstand voltage (wire - wire) 2,5 kV @ 60 s  Power frequency withstand voltage (wire - acket) 2,5 kV @ 60 s  Min. operating temperature (static) -40 °C  Max. operating temperature (fixed) 80 °C / 90 °C @ 10000 h Operation  Operating temperature min. (dynamic) -25 °C  Operating temperature max. (dynamic) 80 °C / 90 °C @ 10000 h Operation  Flame resistance UL 1581 § 1090   IEC 60332-2-2   UL 1581 § 1100 FT2 chemical resistance Good, application-related testing  Gasoline resistance Good, application-related testing  Oil resistance Good, application-related testing   DIN EN 60811-404  Bending radius (fixed) 5 x Outer diameter  Travel speed (C-track) 10 Mio. @ 25 °C  No. of torsion cycles 2 Mio.  Torsion stress ± 180 °/m	Conductor crosssection (wire)	0,34 mm²
Nominal voltage AC max.  Gurrent load capacity (standard)  to DIN VDE 0298-4  Current load capacity min. wire  6 A  Electrical resistance line constant wire  57 Ω/km @ 20 °C  AC withstand voltage (wire - wire)  2,5 kV @ 60 s  Power frequency withstand voltage (wire - jacket)  Min. operating temperature (static)  Max. operating temperature (fixed)  Operating temperature min. (dynamic)  Operating temperature min. (dynamic)  Operating temperature max. (dynamic)  Plame resistance  UL 1581 § 1090   IEC 60332-2-2   UL 1581 § 1100 FT2  Chemical resistance  Good, application-related testing  Gasoline resistance  Good, application-related testing  Oil resistance  Good, application-related testing   DIN EN 60811-404  Bending radius (fixed)  5 x Outer diameter  Bending radius (dynamic)  10 x Outer diameter  Travel speed (C-track)  10 Mio. @ 25 °C  No. of torsion cycles  ± 180 °/m	Material conductor wire	Stranded copper wire, bare
Current load capacity (standard) to DIN VDE 0298-4  Current load capacity min. wire 6 A  Electrical resistance line constant wire 57 Ω/km @ 20 °C  AC withstand voltage (wire - wire) 2,5 kV @ 60 s  Power frequency withstand voltage (wire - jacket) 2,5 kV @ 60 s  Min. operating temperature (static) -40 °C  Max. operating temperature (fixed) 80 °C / 90 °C @ 10000 h Operation  Operating temperature min. (dynamic) -25 °C  Operating temperature max. (dynamic) 80 °C / 90 °C @ 10000 h Operation  Flame resistance UL 1581 § 1090   IEC 60332-2-2   UL 1581 § 1100 FT2  chemical resistance Good, application-related testing  Gasoline resistance Good, application-related testing  Oil resistance Good, application-related testing   DIN EN 60811-404  Bending radius (fixed) 5 × Outer diameter  Bending radius (dynamic) 10 × Outer diameter  Travel speed (C-track) 10 Mio. @ 25 °C  No. of torsion cycles ± 180 °/m	Conductor type (wire)	strand class 6
Current load capacity min. wire 6 A  Electrical resistance line constant wire 57 \( \Omega \text{kM} \) \( \omega \text{ 20 °C} \)  AC withstand voltage (wire - wire) 2.5 kV \( \omega \text{ 60 s} \)  Power frequency withstand voltage (wire - jacket) 2.5 kV \( \omega \text{ 60 s} \)  Min. operating temperature (static) -40 °C  Max. operating temperature (fixed) 80 °C / 90 °C \( \omega \text{ 10000 h Operation} \)  Operating temperature min. (dynamic) -25 °C  Operating temperature max. (dynamic) 80 °C / 90 °C \( \omega \text{ 10000 h Operation} \)  Flame resistance UL 1581 \( \green \text{ 1090   IEC 60332-2-2   UL 1581 \( \green \text{ 1100 FT2} \)  chemical resistance Good, application-related testing  Gasoline resistance Good, application-related testing  Oil resistance Good, application-related testing   DIN EN 60811-404  Bending radius (fixed) 5 x Outer diameter  Bending radius (dynamic) 10 x Outer diameter  Travel speed (C-track) 10 Mio. \( \omega \text{ 25 °C} \)  No. of torsion cycles 2 Mio.  Torsion stress \( \pm \text{ 180 °/m} \)	Nominal voltage AC max.	300 V
Electrical resistance line constant wire 57 Ω/km @ 20 °C  AC withstand voltage (wire - wire) 2,5 kV @ 60 s  Power frequency withstand voltage (wire - jacket) 2,5 kV @ 60 s  Min. operating temperature (static) -40 °C  Max. operating temperature (fixed) 80 °C / 90 °C @ 10000 h Operation  Operating temperature min. (dynamic) -25 °C  Operating temperature max. (dynamic) 80 °C / 90 °C @ 10000 h Operation  Flame resistance UL 1581 § 1090   IEC 60332-2-2   UL 1581 § 1100 FT2  chemical resistance Good, application-related testing  Gasoline resistance Good, application-related testing  Oil resistance Good, application-related testing   DIN EN 60811-404  Bending radius (fixed) 5 x Outer diameter  Bending radius (dynamic) 10 x Outer diameter  Travel speed (C-track) 10 Mio. @ 25 °C  No. of torsion cycles 2 Mio.  Torsion stress ± 180 °/m	Current load capacity (standard)	to DIN VDE 0298-4
AC withstand voltage (wire - wire)  2,5 kV @ 60 s  Power frequency withstand voltage (wire - jacket)  Min. operating temperature (static)  Max. operating temperature (fixed)  Operating temperature min. (dynamic)  Operating temperature min. (dynamic)  Operating temperature max. (dynamic)  Volume resistance  UL 1581 § 1090   IEC 60332-2-2   UL 1581 § 1100 FT2  Chemical resistance  Good, application-related testing  Gasoline resistance  Good, application-related testing  Oil resistance  Good, application-related testing   DIN EN 60811-404  Bending radius (fixed)  5 x Outer diameter  Bending radius (dynamic)  10 x Outer diameter  Travel speed (C-track)  10 Mio. @ 25 °C  No. of torsion cycles  ± 180 °/m	Current load capacity min. wire	6 A
Power frequency withstand voltage (wire - jacket)  Min. operating temperature (static)  Max. operating temperature (fixed)  Operating temperature min. (dynamic)  Operating temperature min. (dynamic)  Plame resistance  UL 1581 § 1090   IEC 60332-2-2   UL 1581 § 1100 FT2  Chemical resistance  Good, application-related testing  Gasoline resistance  Good, application-related testing  Oil resistance  Good, application-related testing   DIN EN 60811-404  Bending radius (fixed)  5 x Outer diameter  Bending radius (dynamic)  10 x Outer diameter  Travel speed (C-track)  10 Mio. @ 25 °C  No. of torsion cycles  ± 180 °/m	Electrical resistance line constant wire	57 Ω/km @ 20 °C
Second	AC withstand voltage (wire - wire)	2,5 kV @ 60 s
Max. operating temperature (fixed)  Operating temperature min. (dynamic)  -25 °C  Operating temperature max. (dynamic)  Flame resistance  UL 1581 § 1090   IEC 60332-2-2   UL 1581 § 1100 FT2  chemical resistance  Good, application-related testing  Gasoline resistance  Good, application-related testing  Oil resistance  Good, application-related testing   DIN EN 60811-404  Bending radius (fixed)  5 x Outer diameter  Bending radius (dynamic)  10 x Outer diameter  Travel speed (C-track)  No. of torsion cycles  2 Mio.  Torsion stress  ± 180 °/m		2,5 kV @ 60 s
Operating temperature min. (dynamic)  Operating temperature max. (dynamic)  Flame resistance  UL 1581 § 1090   IEC 60332-2-2   UL 1581 § 1100 FT2  chemical resistance  Good, application-related testing  Gasoline resistance  Good, application-related testing  Oil resistance  Good, application-related testing   DIN EN 60811-404  Bending radius (fixed)  5 x Outer diameter  Bending radius (dynamic)  10 x Outer diameter  Travel speed (C-track)  No. of torsion cycles  2 Mio.  Torsion stress  ± 180 °/m	Min. operating temperature (static)	-40 °C
Operating temperature max. (dynamic) 80 °C / 90 °C @ 10000 h Operation  Flame resistance UL 1581 § 1090   IEC 60332-2-2   UL 1581 § 1100 FT2  chemical resistance Good, application-related testing  Gasoline resistance Good, application-related testing  Oil resistance Good, application-related testing   DIN EN 60811-404  Bending radius (fixed) 5 x Outer diameter  Bending radius (dynamic) 10 x Outer diameter  Travel speed (C-track) 10 Mio. @ 25 °C  No. of torsion cycles 2 Mio.  Torsion stress ± 180 °/m	Max. operating temperature (fixed)	80 °C / 90 °C @ 10000 h Operation
Flame resistance  UL 1581 § 1090   IEC 60332-2-2   UL 1581 § 1100 FT2  chemical resistance  Good, application-related testing  Gasoline resistance  Good, application-related testing  Oil resistance  Good, application-related testing   DIN EN 60811-404  Bending radius (fixed)  5 x Outer diameter  Bending radius (dynamic)  10 x Outer diameter  Travel speed (C-track)  10 Mio. @ 25 °C  No. of torsion cycles  2 Mio.  Torsion stress  ± 180 °/m	Operating temperature min. (dynamic)	-25 °C
chemical resistance Good, application-related testing Gasoline resistance Good, application-related testing Oil resistance Good, application-related testing   DIN EN 60811-404  Bending radius (fixed) 5 x Outer diameter  Bending radius (dynamic) 10 x Outer diameter  Travel speed (C-track) 10 Mio. @ 25 °C  No. of torsion cycles 2 Mio.  Torsion stress ± 180 °/m	Operating temperature max. (dynamic)	80 °C / 90 °C @ 10000 h Operation
Gasoline resistance Good, application-related testing Oil resistance Good, application-related testing   DIN EN 60811-404  Bending radius (fixed) 5 x Outer diameter  Bending radius (dynamic) 10 x Outer diameter  Travel speed (C-track) 10 Mio. @ 25 °C  No. of torsion cycles 2 Mio.  Torsion stress ± 180 °/m	Flame resistance	UL 1581 § 1090   IEC 60332-2-2   UL 1581 § 1100 FT2
Oil resistance Good, application-related testing   DIN EN 60811-404  Bending radius (fixed) 5 x Outer diameter  Bending radius (dynamic) 10 x Outer diameter  Travel speed (C-track) 10 Mio. @ 25 °C  No. of torsion cycles 2 Mio.  Torsion stress ± 180 °/m	chemical resistance	Good, application-related testing
Bending radius (fixed) 5 x Outer diameter  Bending radius (dynamic) 10 x Outer diameter  Travel speed (C-track) 10 Mio. @ 25 °C  No. of torsion cycles 2 Mio.  Torsion stress ± 180 °/m	Gasoline resistance	Good, application-related testing
Bending radius (dynamic) 10 x Outer diameter  Travel speed (C-track) 10 Mio. @ 25 °C  No. of torsion cycles 2 Mio.  Torsion stress ± 180 °/m	Oil resistance	Good, application-related testing   DIN EN 60811-404
Travel speed (C-track)         10 Mio. @ 25 °C           No. of torsion cycles         2 Mio.           Torsion stress         ± 180 °/m	Bending radius (fixed)	5 x Outer diameter
No. of torsion cycles         2 Mio.           Torsion stress         ± 180 °/m	Bending radius (dynamic)	10 x Outer diameter
Torsion stress ± 180 °/m	Travel speed (C-track)	10 Mio. @ 25 °C
	No. of torsion cycles	2 Mio.
Torsion speed 35 cycles/min	Torsion stress	± 180 °/m
	Torsion speed	35 cycles/min