

Y-Distributor M12 male / M12 female 0° A-cod.

PUR 3x0.34 ye UL/CSA 0.3m

⚠ NOTICE ⚠ PRODUCT IS DISCONTINUED. PLEASE HAVE A LOOK AT THE ALTERNATIVE PRODUCTS.

Y-connector M12 – M12, 4-pole Male straight – females straight bridged


Art-No. 7005 - M12 Lite - (plastic hexagonal screw) on request

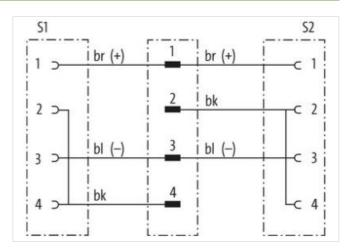
Plastic housings with good resistance against chemicals and oils.

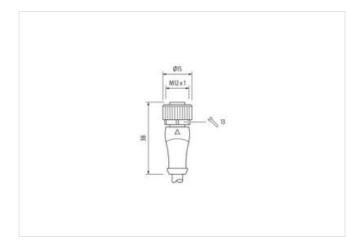
The resistance to aggressive media should be individually tested for your application. Further details on request. Further cable lengths on request.

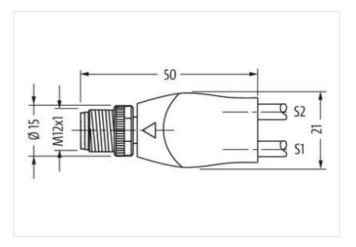
Link to Product

Illustration



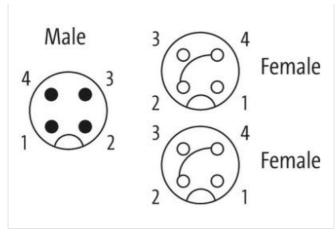








stay connected



Product may differ from Image





Cable length	0,3 m
Side 1	
Tightening torque	0,6 Nm
Mounting method	inserted, screwed
Family construction form	M12
Thread	M12 x 1
suitable for corrugated tube (internal Ø)	10 mm
Coding	A
Material	PUR
Width across flats	SW13
Degree of protection (EN IEC 60529)	IP65, IP66K, IP67
Side 2	
Tightening torque	0,6 Nm
Mounting method	inserted, screwed
Family construction form	M12
Thread	M12 x 1
Coding	A
Material	PUR
Width across flats	SW13
Degree of protection (EN IEC 60529)	IP65, IP66K, IP67
Side 3	
Family construction form	M12
Coding	A
Commercial data	
ECLASS-6.0	27279218
ECLASS-6.1	27279218
ECLASS-7.0	27279218
ECLASS-8.0	27279218
ECLASS-9.0	27060313
ECLASS-10.1	27060313
ECLASS-11.1	27060313
ECLASS-12.0	27060313

The information in this Product-PDF has been compiled with the utmost care. Liability for the correctness completeness and topicality of the information is restricted to gross negligence. Version: 2024-04-26



stay connected

ETIM-5.0	EC001855
customs tariff number	85444290
GTIN	4048879157285
Packaging unit	1
Electrical data Supply	
Operating voltage AC max.	250 V
Operating voltage DC max.	250 V
Operating voltage AC (UL-listed)	30 V
Operating voltage DC (UL-listed)	30 V
Current operating per contact max.	4 A
Installation Connection	
	M12 x 1
Mounting set	MIZXI
Device protection Electrical	
Additional condition protection degree	inserted, screwed
Pollution Degree	3
Rated surge voltage	2,5 kV
Material group (IEC 60664-1)	I
Mechanical data Material data	
Coating locking	Nickeled
Coating of fitting	nickel plated
Material gasket	FKM
Locking material	Zinc die-casting
Material screw connection	Zinc die-casting
Mechanical data Mounting data	
Mounting method	inserted, screwed, Shaking protection
Environmental characteristics Climati	
Operating temperature min.	-25 °C
Operating temperature max.	85 °C
Additional condition temperature range	depending on cable quality
Conformity	
•	DIN EN MATERIAL (MATERIAL)
Product standard	DIN EN 61076-2-101 (M12)
Cable	
Cable identification	000
Cable Type	023
	2 (PUR/PVC)
Approval (cable)	
Approval (cable) Cable weight [g/m]	2 (PUR/PVC)
Cable weight [g/m] Material wire	2 (PUR/PVC) UL (AWM-Style 20549/1731), CSA; CE conform
Cable weight [g/m] Material wire Resistor (core)	2 (PUR/PVC) UL (AWM-Style 20549/1731), CSA; CE conform 35,97 g
Cable weight [g/m] Material wire Resistor (core) Single wire Ø (core)	2 (PUR/PVC) UL (AWM-Style 20549/1731), CSA; CE conform 35,97 g Cu wire, bare max. 57 Ω/km (20 °C) 0.1 mm
Cable weight [g/m] Material wire Resistor (core) Single wire Ø (core) Construction (core)	2 (PUR/PVC) UL (AWM-Style 20549/1731), CSA; CE conform 35,97 g Cu wire, bare max. 57 Ω/km (20 °C) 0.1 mm 42× 0.1 mm (multi-strand wire class 6)
Cable weight [g/m] Material wire Resistor (core) Single wire Ø (core) Construction (core) Diameter (core)	2 (PUR/PVC) UL (AWM-Style 20549/1731), CSA; CE conform 35,97 g Cu wire, bare max. 57 Ω/km (20 °C) 0.1 mm 42× 0.1 mm (multi-strand wire class 6) 3× 0.34 mm²
Cable weight [g/m] Material wire Resistor (core) Single wire Ø (core) Construction (core) Diameter (core) AWG	2 (PUR/PVC) UL (AWM-Style 20549/1731), CSA; CE conform 35,97 g Cu wire, bare max. 57 Ω/km (20 °C) 0.1 mm 42× 0.1 mm (multi-strand wire class 6) 3× 0.34 mm² similar to AWG 22
Cable weight [g/m] Material wire Resistor (core) Single wire Ø (core) Construction (core) Diameter (core) AWG Material wire isolation	2 (PUR/PVC) UL (AWM-Style 20549/1731), CSA; CE conform 35,97 g Cu wire, bare max. 57 Ω/km (20 °C) 0.1 mm 42× 0.1 mm (multi-strand wire class 6) 3× 0.34 mm² similar to AWG 22 PVC
Cable weight [g/m] Material wire Resistor (core) Single wire Ø (core) Construction (core) Diameter (core) AWG Material wire isolation Material property wire insulation	2 (PUR/PVC) UL (AWM-Style 20549/1731), CSA; CE conform 35,97 g Cu wire, bare max. 57 Ω/km (20 °C) 0.1 mm 42× 0.1 mm (multi-strand wire class 6) 3× 0.34 mm² similar to AWG 22 PVC CFC-, cadmium-, silicone- and lead-free
Cable weight [g/m] Material wire Resistor (core) Single wire Ø (core) Construction (core) Diameter (core) AWG Material wire isolation Material property wire insulation Shore hardness wire isolation	2 (PUR/PVC) UL (AWM-Style 20549/1731), CSA; CE conform 35,97 g Cu wire, bare max. 57 Ω/km (20 °C) 0.1 mm 42× 0.1 mm (multi-strand wire class 6) 3× 0.34 mm² similar to AWG 22 PVC CFC-, cadmium-, silicone- and lead-free 43 ±5 D
Cable weight [g/m] Material wire Resistor (core) Single wire Ø (core) Construction (core) Diameter (core) AWG Material wire isolation Material property wire insulation Shore hardness wire isolation Wire-Ø incl. isolation	2 (PUR/PVC) UL (AWM-Style 20549/1731), CSA; CE conform 35,97 g Cu wire, bare max. 57 Ω/km (20 °C) 0.1 mm 42× 0.1 mm (multi-strand wire class 6) 3× 0.34 mm² similar to AWG 22 PVC CFC-, cadmium-, silicone- and lead-free 43 ±5 D 1.25 mm ±5%
Cable weight [g/m] Material wire Resistor (core) Single wire Ø (core) Construction (core) Diameter (core) AWG Material wire isolation Material property wire insulation Shore hardness wire isolation Wire-Ø incl. isolation Color/numbering of wires	2 (PUR/PVC) UL (AWM-Style 20549/1731), CSA; CE conform 35,97 g Cu wire, bare max. 57 Ω/km (20 °C) 0.1 mm 42× 0.1 mm (multi-strand wire class 6) 3× 0.34 mm² similar to AWG 22 PVC CFC-, cadmium-, silicone- and lead-free 43 ±5 D 1.25 mm ±5% br, bk, bl
Cable weight [g/m] Material wire Resistor (core) Single wire Ø (core) Construction (core) Diameter (core) AWG Material wire isolation Material property wire insulation Shore hardness wire isolation Wire-Ø incl. isolation Color/numbering of wires Stranding combination	2 (PUR/PVC) UL (AWM-Style 20549/1731), CSA; CE conform 35,97 g Cu wire, bare max. 57 Ω/km (20 °C) 0.1 mm 42× 0.1 mm (multi-strand wire class 6) 3× 0.34 mm² similar to AWG 22 PVC CFC-, cadmium-, silicone- and lead-free 43 ±5 D 1.25 mm ±5% br, bk, bl 3 wires twisted
Cable weight [g/m] Material wire Resistor (core) Single wire Ø (core) Construction (core) Diameter (core) AWG Material wire isolation Material property wire insulation Shore hardness wire isolation Wire-Ø incl. isolation Color/numbering of wires	2 (PUR/PVC) UL (AWM-Style 20549/1731), CSA; CE conform 35,97 g Cu wire, bare max. 57 Ω/km (20 °C) 0.1 mm 42× 0.1 mm (multi-strand wire class 6) 3× 0.34 mm² similar to AWG 22 PVC CFC-, cadmium-, silicone- and lead-free 43 ±5 D 1.25 mm ±5% br, bk, bl



Material property (jacket)	CFC-, halogen-, cadmium-, silicone- and lead-free, matt, low-adhesion, machine easy to process, abrasion-resistant, hydrolysis and microbial resistant
Shore hardness jacket	80 ±5 A (PVC-under jacket); 85 ±5 A (PUR-jacket)
Outer-Ø (jacket)	4.3 mm ±5%
Color jacket	yellow
chemical resistance	good resistance to oil, gasoline and chemicals
Nominal voltage	UL 300 V AC
Test voltage	2000 V AC
Current load capacity	to DIN VDE 0298-4
Temperature range (fixed)	-30+80 °C
Temperature range (mobile)	-5+80 °C
Bending radius (fixed)	10× outer Ø
Bending radius (dynamic)	15× outer Ø
No. of bending cycles (C-track)	max. 2 Mio. (25 °C)
Travel speed (C-track)	max. 3.3 m/s
Acceleration (C-track)	max. 5 m/s ²