

## M12 male 90° / M8 female 90° A-cod.

PVC 3x0.25 gy UL/CSA 3m

Male 90° - female 90°

M12 - M8, 3-pole

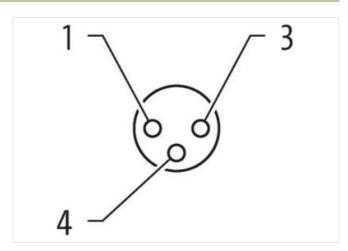
Plastic housings with good resistance against chemicals and oils.

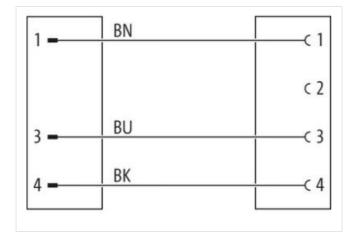
The resistance to aggressive media should be individually tested for your application. Further details on request. Further cable lengths on request.

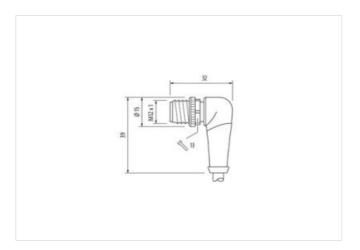
## **Link to Product**

## Illustration



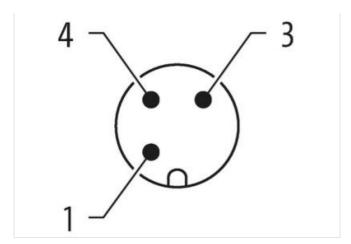


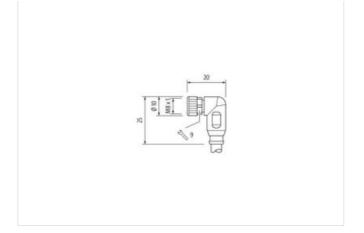






stay connected





Product may differ from Image











Cable length	3 m
Side 1	
Tightening torque	0,6 Nm
Mounting method	inserted, screwed
Family construction form	M12
Thread	M12 x 1
suitable for corrugated tube (internal Ø)	10 mm
Material	PUR
Width across flats	SW13
Degree of protection (EN IEC 60529)	IP66K, IP67
Side 2	
Tightening torque	0,4 Nm
Mounting method	inserted, screwed
Family construction form	M8
Thread	M8 x 1
suitable for corrugated tube (internal Ø)	6,5 mm
Material	PUR
Width across flats	SW9
Degree of protection (EN IEC 60529)	IP66K, IP67
Commercial data	
ECLASS-6.0	27279218
ECLASS-7.0	27279218
ECLASS-8.0	27279218
ECLASS-9.0	27060311
ECLASS-10.1	27060311
ECLASS-11.1	27060311
ECLASS-12.0	27060311
ETIM-5.0	EC001855
customs tariff number	85444290
GTIN	4048879158442
Packaging unit	1
Electrical data   Supply	



stay connected

Operating voltage AC max.	50 V
Operating voltage DC max.	60 V
Operating voltage AC (UL-listed)	30 V
Operating voltage DC (UL-listed)	30 V
Current operating per contact max.	4 A
Device protection   Electrical	
Additional condition protection degree	inserted, screwed
Pollution Degree	3
Rated surge voltage	1,5 kV
Material group (IEC 60664-1)	<u> </u>
Mechanical data   Material data	
Coating locking	Nickeled
Coating of fitting	nickel plated
Locking material	Zinc die-casting
Material screw connection	Zinc die-casting
Mechanical data   Mounting data	
	Constant arrowed Obelian and other
Mounting method	inserted, screwed, Shaking protection
Environmental characteristics   Climatic	
Operating temperature min.	-25 °C
Operating temperature max.	85 °C
Additional condition temperature range	depending on cable quality
Conformity	
Product standard	DIN EN 61076-2-101 (M12), DIN EN 61076-2-114 (M8)
Installation   Cable	
Cable identification	210
Cable Type	1
Jacket Color	gray
Type of Certificate	cURus
Amount stranding	1
Stranding	3 wires twisted
Stranding wire arrangement	3 wires twisted brown, black, blue
wire arrangement	brown, black, blue
wire arrangement  Cable weigth	brown, black, blue 29,37 g/m
wire arrangement  Cable weigth  Material jacket	brown, black, blue 29,37 g/m PVC
wire arrangement  Cable weigth  Material jacket  Shore hardness jacket	brown, black, blue 29,37 g/m  PVC 85 ± 5 Shore A
wire arrangement  Cable weigth  Material jacket  Shore hardness jacket  Freedom from ingredients (jacket)	brown, black, blue  29,37 g/m  PVC  85 ± 5 Shore A  lead-free, cadmium-free, CFC-free, silicone-free
wire arrangement  Cable weigth  Material jacket  Shore hardness jacket  Freedom from ingredients (jacket)  Outer-diameter (jacket)	brown, black, blue  29,37 g/m  PVC  85 ± 5 Shore A  lead-free, cadmium-free, CFC-free, silicone-free  4,5 mm
wire arrangement  Cable weigth  Material jacket  Shore hardness jacket  Freedom from ingredients (jacket)  Outer-diameter (jacket)  Tolerance outer diameter (sheath)	brown, black, blue  29,37 g/m  PVC  85 ± 5 Shore A  lead-free, cadmium-free, CFC-free, silicone-free  4,5 mm  ± 5 %
wire arrangement  Cable weigth  Material jacket  Shore hardness jacket  Freedom from ingredients (jacket)  Outer-diameter (jacket)  Tolerance outer diameter (sheath)  Material wire insulation	brown, black, blue  29,37 g/m  PVC  85 ± 5 Shore A  lead-free, cadmium-free, CFC-free, silicone-free  4,5 mm  ± 5 %  PVC
wire arrangement  Cable weigth  Material jacket  Shore hardness jacket  Freedom from ingredients (jacket)  Outer-diameter (jacket)  Tolerance outer diameter (sheath)  Material wire insulation  Amount wires	brown, black, blue  29,37 g/m  PVC  85 ± 5 Shore A  lead-free, cadmium-free, CFC-free, silicone-free  4,5 mm  ± 5 %  PVC  3  1,25 mm  ± 5 %
wire arrangement Cable weigth Material jacket Shore hardness jacket Freedom from ingredients (jacket) Outer-diameter (jacket) Tolerance outer diameter (sheath) Material wire insulation Amount wires Outer diameter insulation Outer diameter tolerance core insulation Shore hardness wire insulation	brown, black, blue  29,37 g/m  PVC  85 ± 5 Shore A  lead-free, cadmium-free, CFC-free, silicone-free  4,5 mm  ± 5 %  PVC  3  1,25 mm  ± 5 %  45 ± 5 Shore D
wire arrangement  Cable weigth  Material jacket  Shore hardness jacket  Freedom from ingredients (jacket)  Outer-diameter (jacket)  Tolerance outer diameter (sheath)  Material wire insulation  Amount wires  Outer diameter insulation  Outer diameter tolerance core insulation  Shore hardness wire insulation  Material properties wire insulation	brown, black, blue  29,37 g/m  PVC  85 ± 5 Shore A  lead-free, cadmium-free, CFC-free, silicone-free  4,5 mm  ± 5 %  PVC  3  1,25 mm  ± 5 %  45 ± 5 Shore D  good machinability
wire arrangement Cable weigth Material jacket Shore hardness jacket Freedom from ingredients (jacket) Outer-diameter (jacket) Tolerance outer diameter (sheath) Material wire insulation Amount wires Outer diameter insulation Outer diameter tolerance core insulation Shore hardness wire insulation Material properties wire insulation Ingredient freeness wire insulation	brown, black, blue  29,37 g/m  PVC  85 ± 5 Shore A  lead-free, cadmium-free, CFC-free, silicone-free  4,5 mm  ± 5 %  PVC  3  1,25 mm  ± 5 %  45 ± 5 Shore D  good machinability  lead-free, cadmium-free, CFC-free, silicone-free
wire arrangement Cable weigth Material jacket Shore hardness jacket Freedom from ingredients (jacket) Outer-diameter (jacket) Tolerance outer diameter (sheath) Material wire insulation Amount wires Outer diameter insulation Outer diameter tolerance core insulation Shore hardness wire insulation Material properties wire insulation Ingredient freeness wire insulation Amount strands (wire)	brown, black, blue  29,37 g/m  PVC  85 ± 5 Shore A  lead-free, cadmium-free, CFC-free, silicone-free  4,5 mm  ± 5 %  PVC  3  1,25 mm  ± 5 %  45 ± 5 Shore D  good machinability  lead-free, cadmium-free, CFC-free, silicone-free  14
wire arrangement Cable weigth Material jacket Shore hardness jacket Freedom from ingredients (jacket) Outer-diameter (jacket) Tolerance outer diameter (sheath) Material wire insulation Amount wires Outer diameter insulation Outer diameter tolerance core insulation Shore hardness wire insulation Material properties wire insulation Ingredient freeness wire insulation Amount strands (wire) Diameter of single wires	brown, black, blue  29,37 g/m  PVC  85 ± 5 Shore A  lead-free, cadmium-free, CFC-free, silicone-free  4,5 mm  ± 5 %  PVC  3  1,25 mm  ± 5 %  45 ± 5 Shore D  good machinability  lead-free, cadmium-free, CFC-free, silicone-free
wire arrangement Cable weigth Material jacket Shore hardness jacket Freedom from ingredients (jacket) Outer-diameter (jacket) Tolerance outer diameter (sheath) Material wire insulation Amount wires Outer diameter insulation Outer diameter tolerance core insulation Shore hardness wire insulation Material properties wire insulation Ingredient freeness wire insulation Amount strands (wire) Diameter of single wires Conductor crosssection (wire)	brown, black, blue  29,37 g/m  PVC  85 ± 5 Shore A  lead-free, cadmium-free, CFC-free, silicone-free  4,5 mm  ± 5 %  PVC  3  1,25 mm  ± 5 %  45 ± 5 Shore D  good machinability  lead-free, cadmium-free, CFC-free, silicone-free  14  0,15 mm  0,25 mm²
wire arrangement Cable weigth Material jacket Shore hardness jacket Freedom from ingredients (jacket) Outer-diameter (jacket) Tolerance outer diameter (sheath) Material wire insulation Amount wires Outer diameter insulation Outer diameter tolerance core insulation Shore hardness wire insulation Material properties wire insulation Ingredient freeness wire insulation Amount strands (wire) Diameter of single wires Conductor crosssection (wire) Material conductor wire	brown, black, blue  29,37 g/m  PVC  85 ± 5 Shore A  lead-free, cadmium-free, CFC-free, silicone-free  4,5 mm  ± 5 %  PVC  3  1,25 mm  ± 5 %  45 ± 5 Shore D  good machinability  lead-free, cadmium-free, CFC-free, silicone-free  14  0,15 mm  0,25 mm²  Stranded copper wire, bare
wire arrangement Cable weigth Material jacket Shore hardness jacket Freedom from ingredients (jacket) Outer-diameter (jacket) Tolerance outer diameter (sheath) Material wire insulation Amount wires Outer diameter insulation Outer diameter tolerance core insulation Shore hardness wire insulation Ingredient freeness wire insulation Amount strands (wire) Diameter of single wires Conductor crosssection (wire) Material conductor wire Conductor type (wire)	brown, black, blue  29,37 g/m  PVC  85 ± 5 Shore A  lead-free, cadmium-free, CFC-free, silicone-free  4,5 mm  ± 5 %  PVC  3  1,25 mm  ± 5 %  45 ± 5 Shore D  good machinability  lead-free, cadmium-free, CFC-free, silicone-free  14  0,15 mm  0,25 mm²  Stranded copper wire, bare  Strand class 5
wire arrangement Cable weigth Material jacket Shore hardness jacket Freedom from ingredients (jacket) Outer-diameter (jacket) Tolerance outer diameter (sheath) Material wire insulation Amount wires Outer diameter insulation Outer diameter tolerance core insulation Shore hardness wire insulation Material properties wire insulation Ingredient freeness wire insulation Amount strands (wire) Diameter of single wires Conductor crosssection (wire) Material conductor wire Conductor type (wire) Current load capacity (standard)	brown, black, blue  29,37 g/m  PVC  85 ± 5 Shore A  lead-free, cadmium-free, CFC-free, silicone-free  4,5 mm  ± 5 %  PVC  3  1,25 mm  ± 5 %  45 ± 5 Shore D  good machinability  lead-free, cadmium-free, CFC-free, silicone-free  14  0,15 mm  0,25 mm²  Stranded copper wire, bare  Strand class 5  to DIN VDE 0298-4
wire arrangement Cable weigth Material jacket Shore hardness jacket Freedom from ingredients (jacket) Outer-diameter (jacket) Tolerance outer diameter (sheath) Material wire insulation Amount wires Outer diameter insulation Outer diameter tolerance core insulation Shore hardness wire insulation Ingredient freeness wire insulation Amount strands (wire) Diameter of single wires Conductor crosssection (wire) Material conductor wire Conductor type (wire)	brown, black, blue  29,37 g/m  PVC  85 ± 5 Shore A  lead-free, cadmium-free, CFC-free, silicone-free  4,5 mm  ± 5 %  PVC  3  1,25 mm  ± 5 %  45 ± 5 Shore D  good machinability  lead-free, cadmium-free, CFC-free, silicone-free  14  0,15 mm  0,25 mm²  Stranded copper wire, bare  Strand class 5

The information in this Product-PDF has been compiled with the utmost care. Liability for the correctness completeness and topicality of the information is restricted to gross negligence. Version: 2024-04-24



Nominal voltage power AC max.	300 V
Power frequency withstand voltage power (wire - jacket)	2 kV @ 60 s
AC withstand voltage power (wire - wire)	2 kV @ 60 s
Min. operating temperature (static)	-30 °C
Max. operating temperature (fixed)	80 °C
Operating temperature min. (dynamic)	-5 °C
Operating temperature max. (dynamic)	80 °C
Flame resistance	UL 1581 § 1100 FT2   UL 1581 § 1090   IEC 60332-2-2
chemical resistance	Good, application-related testing
Gasoline resistance	Good, application-related testing
Oil resistance	DIN EN 60811-404   Good, application-related testing
Bending radius (fixed)	5 x Outer diameter
Bending radius (dynamic)	10 x Outer diameter