

M12 male 0° / M8 female 90° A-cod. LED

PUR 3x0.25 bk UL/CSA+robot+drag ch. 1m

Male straight – female 90° Zinc die casting, save-cover coated M12 – M8, 3-pole LED (yellow/green)

Plastic housings with good resistance against chemicals and oils.

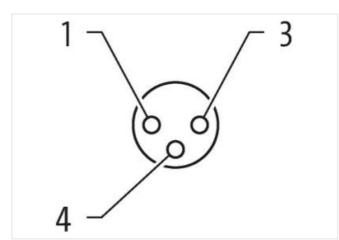
The resistance to aggressive media should be individually tested for your application. Further details on request.

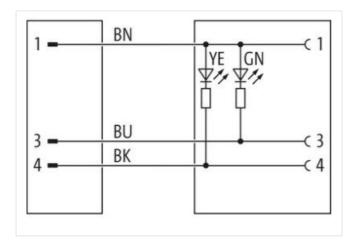
Further cable lengths on request.

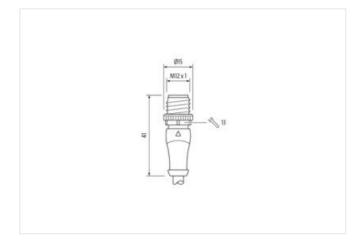
Link to Product

Illustration





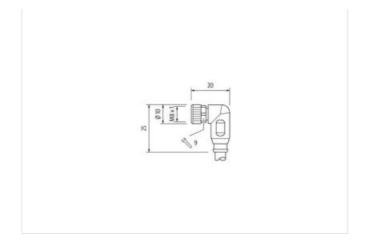






stay connected





Product may differ from Image











Side 1 Tightening torque 0,6 Nm Mounting method inserted, screwed Coating contact gold plated Family construction form M12 Thread M12 x 1 suitable for corrugated tube (internal Ø) 10 mm Material contact Copper alloy Material PUR No. of poles 3 Width across flats SW13 Degree of protection (EN IEC 60529) IP66K, IP67 Side 2	
Mounting method inserted, screwed Coating contact gold plated Family construction form M12 Thread M12 x 1 suitable for corrugated tube (internal Ø) 10 mm Material contact Copper alloy Material PUR No. of poles 3 Width across flats SW13 Degree of protection (EN IEC 60529) IP66K, IP67	
Coating contact gold plated Family construction form M12 Thread M12 x 1 suitable for corrugated tube (internal Ø) 10 mm Material contact Copper alloy Material PUR No. of poles 3 Width across flats SW13 Degree of protection (EN IEC 60529) IP66K, IP67	
Family construction form M12 Thread M12 x 1 suitable for corrugated tube (internal Ø) 10 mm Material contact Copper alloy Material PUR No. of poles 3 Width across flats SW13 Degree of protection (EN IEC 60529) IP66K, IP67	
Thread M12 x 1 suitable for corrugated tube (internal Ø) 10 mm Material contact Copper alloy Material PUR No. of poles 3 Width across flats SW13 Degree of protection (EN IEC 60529) IP66K, IP67	
suitable for corrugated tube (internal Ø) 10 mm Material contact Copper alloy Material PUR No. of poles 3 Width across flats SW13 Degree of protection (EN IEC 60529) IP66K, IP67	
Material contact Copper alloy Material PUR No. of poles 3 Width across flats SW13 Degree of protection (EN IEC 60529) IP66K, IP67	
Material PUR No. of poles 3 Width across flats SW13 Degree of protection (EN IEC 60529) IP66K, IP67	
No. of poles 3 Width across flats SW13 Degree of protection (EN IEC 60529) IP66K, IP67	
Width across flats SW13 Degree of protection (EN IEC 60529) IP66K, IP67	
Degree of protection (EN IEC 60529) IP66K, IP67	
Side 2	
Tightening torque 0,4 Nm	
Mounting method inserted, screwed	
Coating contact gold plated	
Family construction form M8	
Thread M8 x 1	
suitable for corrugated tube (internal \emptyset) 6,5 mm	
Material contact Copper alloy	
Material PUR	
No. of poles 3	
Width across flats SW9	
Degree of protection (EN IEC 60529) IP66K, IP67	
Commercial data	
ECLASS-6.0 27279218	
ECLASS-7.0 27279218	
ECLASS-8.0 27279218	
ECLASS-9.0 27060311	
ECLASS-10.1 27060311	
ECLASS-11.1 27060311	



stay connected

FOLACO 10.0	27060311
ECLASS-12.0	
ETIM-5.0	EC001855
customs tariff number	85444290
GTIN	4048879159166
Packaging unit	1
Electrical data Supply	
Operating voltage DC	24 V
Operating voltage DC min.	18 V
Operating voltage DC max.	30 V
Operating voltage DC max. (UL-listed)	30 V
Current operating per contact max.	4 A
Current consumption max.	5 mA
Diagnostics	
Status indication LED	green, yellow
Device protection Electrical	
Additional condition protection degree	inserted, screwed
Pollution Degree	3
Rated surge voltage	0,8 kV
Material group (IEC 60664-1)	I
Mechanical data Material data	
Coating locking	safe-cover coated
Coating of fitting	nickel plated
Material gasket	FKM
Locking material	Zinc die-casting
Material screw connection	Zinc die-casting
Mechanical data Mounting data	
Mounting method	inserted, screwed, Shaking protection
Environmental characteristics Climatic	``
Operating temperature min.	-25 °C
Operating temperature max.	85 °C
Additional condition temperature range	depending on cable quality
, ,	depending on each quality
Conformity	
Product standard	DIN EN 61076-2-101 (M12), DIN EN 61076-2-114 (M8)
Installation Cable	
Cable identification	650
Cable Type	5
Jacket Color	black
Type of Certificate	cURus
Amount stranding	1
Stranding	3 wires twisted
Stranding wire arrangement	brown, black, blue
Stranding wire arrangement No. of bending cycles (C-track)	brown, black, blue 10 Mio. @ 25 °C
Stranding wire arrangement No. of bending cycles (C-track) Cable weigth	brown, black, blue 10 Mio. @ 25 °C 26,4 g/m
Stranding wire arrangement No. of bending cycles (C-track)	brown, black, blue 10 Mio. @ 25 °C 26,4 g/m PUR
Stranding wire arrangement No. of bending cycles (C-track) Cable weigth	brown, black, blue 10 Mio. @ 25 °C 26,4 g/m
Stranding wire arrangement No. of bending cycles (C-track) Cable weigth Material jacket	brown, black, blue 10 Mio. @ 25 °C 26,4 g/m PUR
Stranding wire arrangement No. of bending cycles (C-track) Cable weigth Material jacket Shore hardness jacket	brown, black, blue 10 Mio. @ 25 °C 26,4 g/m PUR 58 ± 3 Shore D
Stranding wire arrangement No. of bending cycles (C-track) Cable weigth Material jacket Shore hardness jacket Freedom from ingredients (jacket)	brown, black, blue 10 Mio. @ 25 °C 26,4 g/m PUR 58 ± 3 Shore D lead-free, cadmium-free, CFC-free, halogen-free, silicone-free
Stranding wire arrangement No. of bending cycles (C-track) Cable weigth Material jacket Shore hardness jacket Freedom from ingredients (jacket) Outer-diameter (jacket)	brown, black, blue 10 Mio. @ 25 °C 26,4 g/m PUR 58 ± 3 Shore D lead-free, cadmium-free, CFC-free, halogen-free, silicone-free 4,3 mm
Stranding wire arrangement No. of bending cycles (C-track) Cable weigth Material jacket Shore hardness jacket Freedom from ingredients (jacket) Outer-diameter (jacket) Tolerance outer diameter (sheath)	brown, black, blue 10 Mio. @ 25 °C 26,4 g/m PUR 58 ± 3 Shore D lead-free, cadmium-free, CFC-free, halogen-free 4,3 mm ± 5 %
Stranding wire arrangement No. of bending cycles (C-track) Cable weigth Material jacket Shore hardness jacket Freedom from ingredients (jacket) Outer-diameter (jacket) Tolerance outer diameter (sheath) Material wire insulation	brown, black, blue 10 Mio. @ 25 °C 26,4 g/m PUR 58 ± 3 Shore D lead-free, cadmium-free, CFC-free, halogen-free 4,3 mm ± 5 % PP

The information in this Product-PDF has been compiled with the utmost care. Liability for the correctness completeness and topicality of the information is restricted to gross negligence. Version: 2024-04-25



stay connected

Outer diameter tolerance core insulation	±5%
Shore hardness wire insulation	74 ± 3 Shore D
Ingredient freeness wire insulation	lead-free, cadmium-free, CFC-free, halogen-free, silicone-free
Amount strands (wire)	32
Diameter of single wires	0,1 mm
Conductor crosssection (wire)	0,25 mm ²
Material conductor wire	Stranded copper wire, bare
Conductor type (wire)	strand class 6
Traversing distance (C-track)	5 m @ 25 °C horizontal
Current load capacity (standard)	to DIN VDE 0298-4
Current load capacity min. wire	4,5 A
Electrical resistance line constant wire	79 Ω/km @ 20 °C
Nominal voltage power AC max.	300 V
Power frequency withstand voltage power (wire - jacket)	2,5 kV @ 60 s
AC withstand voltage power (wire - wire)	2,5 kV @ 60 s
Min. operating temperature (static)	-40 °C
Max. operating temperature (fixed)	80 °C / 90 °C @ 10000 h Operation
Operating temperature min. (dynamic)	-25 °C
Operating temperature max. (dynamic)	80 °C / 90 °C @ 10000 h Operation
UV resistance	DIN EN ISO 4892-2 A
Flame resistance	IEC 60332-2-2 UL 1581 § 1100 FT2 UL 1581 § 1090
chemical resistance	Good, application-related testing
Gasoline resistance	Good, application-related testing
Oil resistance	DIN EN 60811-404 Good, application-related testing
Bending radius (fixed)	5 x Outer diameter
Bending radius (dynamic)	10 x Outer diameter
No. of torsion cycles	1 Mio.
Torsion speed	35 cycles/min
Torsion stress	± 360 °/m