

M12 male 0° / M8 female 90° A-cod. LED

PUR 3x0.25 bk UL/CSA+drag ch. 5m

Male straight – female 90° M12 – M8, 3-pole


LED (yellow/green)

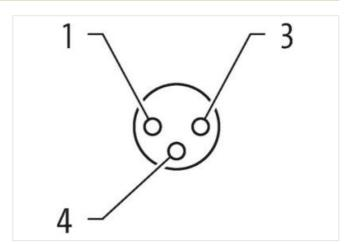
Plastic housings with good resistance against chemicals and oils.

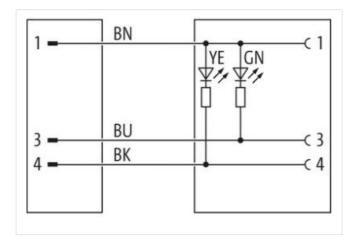
The resistance to aggressive media should be individually tested for your application. Further details on request. Further cable lengths on request.

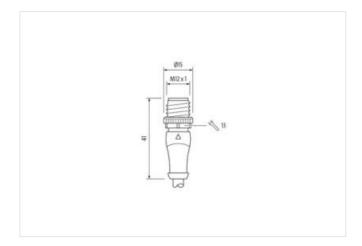
Link to Product

Illustration





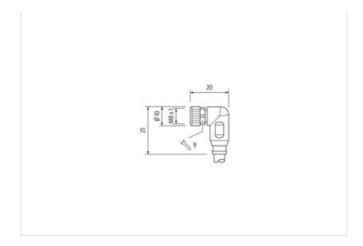






stay connected





Product may differ from Image











Cable length	5 m
Side 1	
Tightening torque	0,6 Nm
Mounting method	inserted, screwed
Coating contact	gold plated
Family construction form	M12
Thread	M12 x 1
suitable for corrugated tube (internal Ø)	10 mm
Material contact	Copper alloy
Material	PUR
No. of poles	3
Width across flats	SW13
Degree of protection (EN IEC 60529)	IP66K, IP67
Side 2	
Tightening torque	0,4 Nm
Mounting method	inserted, screwed
Coating contact	gold plated
Family construction form	M8
Thread	M8 x 1
suitable for corrugated tube (internal \emptyset)	6,5 mm
Material contact	Copper alloy
Material	PUR
No. of poles	3
Width across flats	SW9
Degree of protection (EN IEC 60529)	IP66K, IP67
Commercial data	
ECLASS-6.0	27279218
ECLASS-7.0	27279218
ECLASS-8.0	27279218
ECLASS-9.0	27060311
ECLASS-10.1	27060311
ECLASS-11.1	27060311



stay connected

FOLAGO 40 0	27060311
ECLASS-12.0	
ETIM-5.0	EC001855
customs tariff number	85444290
GTIN	4048879159241
Packaging unit	1
Electrical data Supply	
Operating voltage DC	24 V
Operating voltage DC min.	18 V
Operating voltage DC max.	30 V
Operating voltage DC max. (UL-listed)	30 V
Current operating per contact max.	4 A
Current consumption max.	5 mA
Diagnostics	
Status indication LED	green, yellow
Device protection Electrical	
Additional condition protection degree	inserted, screwed
Pollution Degree	3
Rated surge voltage	0,8 kV
Material group (IEC 60664-1)	I
Mechanical data Material data	
Coating locking	Nickeled
Coating of fitting	nickel plated
Material gasket	FKM
Locking material	Zinc die-casting
Material screw connection	Zinc die-casting
Mechanical data Mounting data	
Mounting method	inserted, screwed, Shaking protection
Environmental characteristics Climatic	
Operating temperature min.	-25 °C
<u> </u>	
Operating temperature max.	85 °C
Operating temperature max. Additional condition temperature range	
Additional condition temperature range	85 °C
Additional condition temperature range Conformity	85 °C depending on cable quality
Additional condition temperature range Conformity Product standard	85 °C
Additional condition temperature range Conformity Product standard Installation Cable	85 °C depending on cable quality DIN EN 61076-2-101 (M12), DIN EN 61076-2-114 (M8)
Additional condition temperature range Conformity Product standard Installation Cable Cable identification	85 °C depending on cable quality DIN EN 61076-2-101 (M12), DIN EN 61076-2-114 (M8) 630
Additional condition temperature range Conformity Product standard Installation Cable Cable identification Cable Type	85 °C depending on cable quality DIN EN 61076-2-101 (M12), DIN EN 61076-2-114 (M8) 630 3
Additional condition temperature range Conformity Product standard Installation Cable Cable identification Cable Type Jacket Color	85 °C depending on cable quality DIN EN 61076-2-101 (M12), DIN EN 61076-2-114 (M8) 630 3 black
Additional condition temperature range Conformity Product standard Installation Cable Cable identification Cable Type Jacket Color Type of Certificate	85 °C depending on cable quality DIN EN 61076-2-101 (M12), DIN EN 61076-2-114 (M8) 630 3 black cURus
Additional condition temperature range Conformity Product standard Installation Cable Cable identification Cable Type Jacket Color Type of Certificate Amount stranding	85 °C depending on cable quality DIN EN 61076-2-101 (M12), DIN EN 61076-2-114 (M8) 630 3 black cURus 1
Additional condition temperature range Conformity Product standard Installation Cable Cable identification Cable Type Jacket Color Type of Certificate Amount stranding Stranding	85 °C depending on cable quality DIN EN 61076-2-101 (M12), DIN EN 61076-2-114 (M8) 630 3 black cURus 1 3 wires twisted
Additional condition temperature range Conformity Product standard Installation Cable Cable identification Cable Type Jacket Color Type of Certificate Amount stranding Stranding wire arrangement	85 °C depending on cable quality DIN EN 61076-2-101 (M12), DIN EN 61076-2-114 (M8) 630 3 black cURus 1 3 wires twisted brown, black, blue
Additional condition temperature range Conformity Product standard Installation Cable Cable identification Cable Type Jacket Color Type of Certificate Amount stranding Stranding wire arrangement No. of bending cycles (C-track)	85 °C depending on cable quality DIN EN 61076-2-101 (M12), DIN EN 61076-2-114 (M8) 630 3 black cURus 1 3 wires twisted brown, black, blue 10 Mio. @ 25 °C
Additional condition temperature range Conformity Product standard Installation Cable Cable identification Cable Type Jacket Color Type of Certificate Amount stranding Stranding wire arrangement No. of bending cycles (C-track) Cable weigth	85 °C depending on cable quality DIN EN 61076-2-101 (M12), DIN EN 61076-2-114 (M8) 630 3 black cURus 1 3 wires twisted brown, black, blue 10 Mio. @ 25 °C 26,4 g/m
Additional condition temperature range Conformity Product standard Installation Cable Cable identification Cable Type Jacket Color Type of Certificate Amount stranding Stranding wire arrangement No. of bending cycles (C-track) Cable weigth Material jacket	85 °C depending on cable quality DIN EN 61076-2-101 (M12), DIN EN 61076-2-114 (M8) 630 3 black cURus 1 3 wires twisted brown, black, blue 10 Mio. @ 25 °C
Additional condition temperature range Conformity Product standard Installation Cable Cable identification Cable Type Jacket Color Type of Certificate Amount stranding Stranding wire arrangement No. of bending cycles (C-track) Cable weigth Material jacket Shore hardness jacket	85 °C depending on cable quality DIN EN 61076-2-101 (M12), DIN EN 61076-2-114 (M8) 630 3 black cURus 1 3 wires twisted brown, black, blue 10 Mio. @ 25 °C 26,4 g/m PUR 90 ± 5 Shore A
Additional condition temperature range Conformity Product standard Installation Cable Cable identification Cable Type Jacket Color Type of Certificate Amount stranding Stranding wire arrangement No. of bending cycles (C-track) Cable weigth Material jacket Shore hardness jacket Freedom from ingredients (jacket)	85 °C depending on cable quality DIN EN 61076-2-101 (M12), DIN EN 61076-2-114 (M8) 630 3 black cURus 1 3 wires twisted brown, black, blue 10 Mio. @ 25 °C 26,4 g/m PUR 90 ± 5 Shore A lead-free, cadmium-free, CFC-free, halogen-free, silicone-free
Additional condition temperature range Conformity Product standard Installation Cable Cable identification Cable Type Jacket Color Type of Certificate Amount stranding Stranding wire arrangement No. of bending cycles (C-track) Cable weigth Material jacket Shore hardness jacket Freedom from ingredients (jacket) Outer-diameter (jacket)	85 °C depending on cable quality DIN EN 61076-2-101 (M12), DIN EN 61076-2-114 (M8) 630 3 black cURus 1 3 wires twisted brown, black, blue 10 Mio. @ 25 °C 26,4 g/m PUR 90 ± 5 Shore A lead-free, cadmium-free, CFC-free, halogen-free, silicone-free 4,1 mm
Additional condition temperature range Conformity Product standard Installation Cable Cable identification Cable Type Jacket Color Type of Certificate Amount stranding Stranding wire arrangement No. of bending cycles (C-track) Cable weigth Material jacket Shore hardness jacket Freedom from ingredients (jacket) Outer-diameter (jacket) Tolerance outer diameter (sheath)	85 °C depending on cable quality DIN EN 61076-2-101 (M12), DIN EN 61076-2-114 (M8) 630 3 black cURus 1 3 wires twisted brown, black, blue 10 Mio. @ 25 °C 26,4 g/m PUR 90 ± 5 Shore A lead-free, cadmium-free, CFC-free, halogen-free 4,1 mm ± 5 %
Additional condition temperature range Conformity Product standard Installation Cable Cable identification Cable Type Jacket Color Type of Certificate Amount stranding Stranding wire arrangement No. of bending cycles (C-track) Cable weigth Material jacket Shore hardness jacket Freedom from ingredients (jacket) Outer-diameter (jacket) Tolerance outer diameter (sheath) Material wire insulation	85 °C depending on cable quality DIN EN 61076-2-101 (M12), DIN EN 61076-2-114 (M8) 630 3 black cURus 1 3 wires twisted brown, black, blue 10 Mio. @ 25 °C 26,4 g/m PUR 90 ± 5 Shore A lead-free, cadmium-free, CFC-free, halogen-free, silicone-free 4,1 mm ± 5 % PP
Additional condition temperature range Conformity Product standard Installation Cable Cable identification Cable Type Jacket Color Type of Certificate Amount stranding Stranding wire arrangement No. of bending cycles (C-track) Cable weigth Material jacket Shore hardness jacket Freedom from ingredients (jacket) Outer-diameter (jacket) Tolerance outer diameter (sheath)	85 °C depending on cable quality DIN EN 61076-2-101 (M12), DIN EN 61076-2-114 (M8) 630 3 black cURus 1 3 wires twisted brown, black, blue 10 Mio. @ 25 °C 26,4 g/m PUR 90 ± 5 Shore A lead-free, cadmium-free, CFC-free, halogen-free 4,1 mm ± 5 %

The information in this Product-PDF has been compiled with the utmost care. Liability for the correctness completeness and topicality of the information is restricted to gross negligence. Version: 2024-04-25



Outer diameter tolerance core insulation	±5%
Shore hardness wire insulation	70 ± 5 Shore D
Ingredient freeness wire insulation	lead-free, cadmium-free, CFC-free, halogen-free, silicone-free
Amount strands (wire)	32
Diameter of single wires	0,1 mm
Conductor crosssection (wire)	0,25 mm ²
Material conductor wire	Stranded copper wire, bare
Conductor type (wire)	strand class 6
Traversing distance (C-track)	10 m @ 25 °C horizontal
Current load capacity (standard)	to DIN VDE 0298-4
Current load capacity min. wire	4,5 A
Electrical resistance line constant wire	79 Ω/km @ 20 °C
Nominal voltage power AC max.	300 V
Power frequency withstand voltage power (wire - jacket)	2,5 kV @ 60 s
AC withstand voltage power (wire - wire)	2,5 kV @ 60 s
Min. operating temperature (static)	-40 °C
Max. operating temperature (fixed)	80 °C / 90 °C @ 10000 h Operation
Operating temperature min. (dynamic)	-25 °C
Operating temperature max. (dynamic)	80 °C / 90 °C @ 10000 h Operation
UV resistance	DIN EN ISO 4892-2 A
Flame resistance	UL 1581 § 1090 UL 1581 § 1100 FT2 IEC 60332-2-2
chemical resistance	Good, application-related testing
Gasoline resistance	Good, application-related testing
Oil resistance	Good, application-related testing DIN EN 60811-404
Bending radius (fixed)	5 x Outer diameter
Bending radius (dynamic)	10 x Outer diameter
No. of torsion cycles	2 Mio.
Torsion speed	35 cycles/min
Torsion stress	± 180 °/m