

## M12 male 0° / M8 female 90° A-cod. LED

PVC 3x0.25 bk UL/CSA 4m

$$\label{eq:male 90} \begin{split} & \text{Male straight} - \text{female } 90^{\circ} \\ & \text{M12} - \text{M8}, \, 3\text{-pole} \end{split}$$

LED (yellow/green)

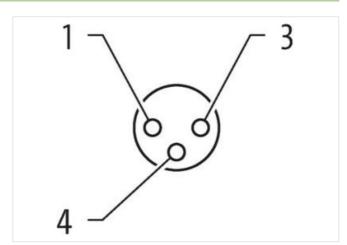
Plastic housings with good resistance against chemicals and oils.

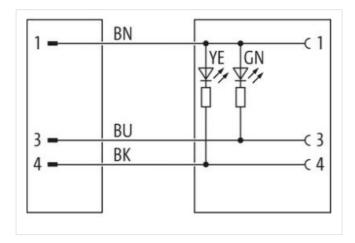
The resistance to aggressive media should be individually tested for your application. Further details on request. Further cable lengths on request.

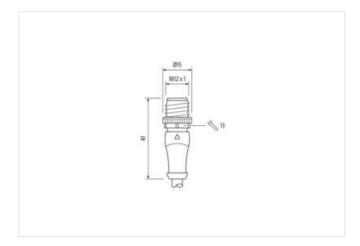
## **Link to Product**

## Illustration



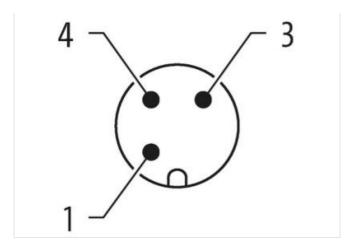


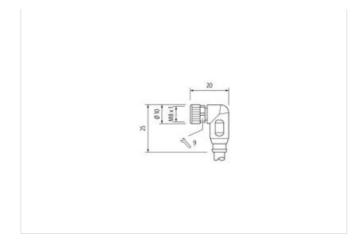






stay connected





Product may differ from Image











Cable length	4 m
Side 1	
Tightening torque	0,6 Nm
Mounting method	inserted, screwed
Coating contact	gold plated
Family construction form	M12
Thread	M12 x 1
suitable for corrugated tube (internal Ø)	10 mm
Material contact	Copper alloy
Material	PUR
No. of poles	3
Width across flats	SW13
Degree of protection (EN IEC 60529)	IP66K, IP67
Side 2	
Tightening torque	0,4 Nm
Mounting method	inserted, screwed
Coating contact	gold plated
Family construction form	M8
Thread	M8 x 1
suitable for corrugated tube (internal Ø)	6,5 mm
Material contact	Copper alloy
Material	PUR
No. of poles	3
Width across flats	SW9
Degree of protection (EN IEC 60529)	IP66K, IP67
Commercial data	
ECLASS-6.0	27279218
ECLASS-7.0	27279218
ECLASS-8.0	27279218
ECLASS-9.0	27060311
ECLASS-10.1	27060311
ECLASS-11.1	27060311



stay connected

ECLASS-12.0	27060311
ETIM-5.0	EC001855
customs tariff number	85444290
GTIN	4048879311069
Packaging unit	1
Electrical data   Supply	
	•
Operating voltage DC	24 V
Operating voltage DC min.	18 V
Operating voltage DC max.	30 V
Operating voltage DC max. (UL-listed)	30 V
Current operating per contact max.	4 A
Current consumption max.	5 mA
Diagnostics	
Status indication LED	green, yellow
Device protection   Electrical	
Additional condition protection degree	inserted, screwed
Pollution Degree	3
Rated surge voltage	0,8 kV
Material group (IEC 60664-1)	I
Mechanical data   Material data	
Coating locking	Nickeled
Coating of fitting	nickel plated
Material gasket	FKM
Locking material	Zinc die-casting
Material screw connection	Zinc die-casting
Mechanical data   Mounting data	
Mounting method	inserted, screwed, Shaking protection
Environmental characteristics   Climatic	
Operating temperature min.	-25 °C
Operating temperature min.  Operating temperature max.	-25 °C 85 °C
Operating temperature max.	
Operating temperature max.  Additional condition temperature range	85 °C
Operating temperature max.  Additional condition temperature range  Conformity	85 °C depending on cable quality
Operating temperature max.  Additional condition temperature range  Conformity  Product standard	85 °C
Operating temperature max.  Additional condition temperature range  Conformity  Product standard  Installation   Cable	85 °C depending on cable quality  DIN EN 61076-2-101 (M12), DIN EN 61076-2-114 (M8)
Operating temperature max.  Additional condition temperature range  Conformity  Product standard  Installation   Cable  Cable identification	85 °C depending on cable quality  DIN EN 61076-2-101 (M12), DIN EN 61076-2-114 (M8)  610
Operating temperature max.  Additional condition temperature range  Conformity  Product standard  Installation   Cable  Cable identification  Cable Type	85 °C depending on cable quality  DIN EN 61076-2-101 (M12), DIN EN 61076-2-114 (M8)  610 1
Operating temperature max.  Additional condition temperature range  Conformity  Product standard  Installation   Cable  Cable identification  Cable Type  Jacket Color	85 °C depending on cable quality  DIN EN 61076-2-101 (M12), DIN EN 61076-2-114 (M8)  610 1 black
Operating temperature max.  Additional condition temperature range  Conformity  Product standard  Installation   Cable  Cable identification  Cable Type  Jacket Color  Type of Certificate	85 °C depending on cable quality  DIN EN 61076-2-101 (M12), DIN EN 61076-2-114 (M8)  610 1 black cURus
Operating temperature max.  Additional condition temperature range  Conformity  Product standard  Installation   Cable  Cable identification  Cable Type  Jacket Color  Type of Certificate  Amount stranding	85 °C depending on cable quality  DIN EN 61076-2-101 (M12), DIN EN 61076-2-114 (M8)  610 1 black cURus 1
Operating temperature max.  Additional condition temperature range  Conformity  Product standard  Installation   Cable  Cable identification  Cable Type  Jacket Color  Type of Certificate  Amount stranding  Stranding	85 °C depending on cable quality  DIN EN 61076-2-101 (M12), DIN EN 61076-2-114 (M8)  610 1 black cURus 1 3 wires twisted
Operating temperature max.  Additional condition temperature range  Conformity  Product standard  Installation   Cable  Cable identification  Cable Type  Jacket Color  Type of Certificate  Amount stranding  Stranding  wire arrangement	85 °C depending on cable quality  DIN EN 61076-2-101 (M12), DIN EN 61076-2-114 (M8)  610 1 black cURus 1 3 wires twisted brown, black, blue
Operating temperature max.  Additional condition temperature range  Conformity  Product standard  Installation   Cable  Cable identification  Cable Type  Jacket Color  Type of Certificate  Amount stranding  Stranding  wire arrangement  Cable weigth	85 °C depending on cable quality  DIN EN 61076-2-101 (M12), DIN EN 61076-2-114 (M8)  610 1 black cURus 1 3 wires twisted brown, black, blue 29,37 g/m
Operating temperature max.  Additional condition temperature range  Conformity  Product standard  Installation   Cable  Cable identification  Cable Type  Jacket Color  Type of Certificate  Amount stranding  Stranding  wire arrangement  Cable weigth  Material jacket	85 °C depending on cable quality  DIN EN 61076-2-101 (M12), DIN EN 61076-2-114 (M8)  610 1 black cURus 1 3 wires twisted brown, black, blue 29,37 g/m PVC
Operating temperature max.  Additional condition temperature range  Conformity  Product standard  Installation   Cable  Cable identification  Cable Type  Jacket Color  Type of Certificate  Amount stranding  Stranding  wire arrangement  Cable weigth  Material jacket  Shore hardness jacket	85 °C  depending on cable quality  DIN EN 61076-2-101 (M12), DIN EN 61076-2-114 (M8)  610  1  black  cURus  1  3 wires twisted  brown, black, blue  29,37 g/m  PVC  85 ± 5 Shore A
Operating temperature max.  Additional condition temperature range  Conformity  Product standard  Installation   Cable  Cable identification  Cable Type  Jacket Color  Type of Certificate  Amount stranding  Stranding  wire arrangement  Cable weigth  Material jacket  Shore hardness jacket  Freedom from ingredients (jacket)	85 °C  depending on cable quality  DIN EN 61076-2-101 (M12), DIN EN 61076-2-114 (M8)  610  1  black  cURus  1  3 wires twisted  brown, black, blue  29,37 g/m  PVC  85 ± 5 Shore A  lead-free, cadmium-free, CFC-free, silicone-free
Operating temperature max.  Additional condition temperature range  Conformity  Product standard  Installation   Cable  Cable identification  Cable Type  Jacket Color  Type of Certificate  Amount stranding  Stranding  wire arrangement  Cable weigth  Material jacket  Shore hardness jacket  Freedom from ingredients (jacket)  Outer-diameter (jacket)	85 °C  depending on cable quality  DIN EN 61076-2-101 (M12), DIN EN 61076-2-114 (M8)  610  1  black  cURus  1  3 wires twisted  brown, black, blue  29,37 g/m  PVC  85 ± 5 Shore A  lead-free, cadmium-free, CFC-free, silicone-free  4,5 mm
Operating temperature max.  Additional condition temperature range  Conformity  Product standard  Installation   Cable  Cable identification  Cable Type  Jacket Color  Type of Certificate  Amount stranding  Stranding  wire arrangement  Cable weigth  Material jacket  Shore hardness jacket  Freedom from ingredients (jacket)	85 °C  depending on cable quality  DIN EN 61076-2-101 (M12), DIN EN 61076-2-114 (M8)  610  1  black  cURus  1  3 wires twisted  brown, black, blue  29,37 g/m  PVC  85 ± 5 Shore A  lead-free, cadmium-free, CFC-free, silicone-free  4,5 mm  ± 5 %
Operating temperature max.  Additional condition temperature range  Conformity  Product standard  Installation   Cable  Cable identification  Cable Type  Jacket Color  Type of Certificate  Amount stranding  Stranding  wire arrangement  Cable weigth  Material jacket  Shore hardness jacket  Freedom from ingredients (jacket)  Outer-diameter (jacket)  Tolerance outer diameter (sheath)	85 °C  depending on cable quality  DIN EN 61076-2-101 (M12), DIN EN 61076-2-114 (M8)  610  1  black  cURus  1  3 wires twisted  brown, black, blue  29,37 g/m  PVC  85 ± 5 Shore A  lead-free, cadmium-free, CFC-free, silicone-free  4,5 mm
Operating temperature max.  Additional condition temperature range  Conformity  Product standard  Installation   Cable  Cable identification  Cable Type  Jacket Color  Type of Certificate  Amount stranding  Stranding  wire arrangement  Cable weigth  Material jacket  Shore hardness jacket  Freedom from ingredients (jacket)  Outer-diameter (jacket)  Tolerance outer diameter (sheath)  Material wire insulation	85 °C  depending on cable quality  DIN EN 61076-2-101 (M12), DIN EN 61076-2-114 (M8)  610  1  black  cURus  1  3 wires twisted  brown, black, blue  29,37 g/m  PVC  85 ± 5 Shore A  lead-free, cadmium-free, CFC-free, silicone-free  4,5 mm  ± 5 %  PVC
Operating temperature max.  Additional condition temperature range  Conformity  Product standard  Installation   Cable  Cable identification  Cable Type  Jacket Color  Type of Certificate  Amount stranding  Stranding  wire arrangement  Cable weigth  Material jacket  Shore hardness jacket  Freedom from ingredients (jacket)  Outer-diameter (jacket)  Tolerance outer diameter (sheath)  Material wire insulation  Amount wires	85 °C  depending on cable quality  DIN EN 61076-2-101 (M12), DIN EN 61076-2-114 (M8)  610  1  black  cURus  1  3 wires twisted  brown, black, blue  29,37 g/m  PVC  85 ± 5 Shore A  lead-free, cadmium-free, CFC-free, silicone-free  4,5 mm  ± 5 %  PVC  3

The information in this Product-PDF has been compiled with the utmost care. Liability for the correctness completeness and topicality of the information is restricted to gross negligence. Version: 2024-04-20



stay connected

Shore hardness wire insulation	45 ± 5 Shore D
Material properties wire insulation	good machinability
Ingredient freeness wire insulation	lead-free, cadmium-free, CFC-free, silicone-free
Amount strands (wire)	14
Diameter of single wires	0,15 mm
Conductor crosssection (wire)	0,25 mm <sup>2</sup>
Material conductor wire	Stranded copper wire, bare
Conductor type (wire)	Strand class 5
Current load capacity (standard)	to DIN VDE 0298-4
Current load capacity min. wire	4,5 A
Electrical resistance line constant wire	79 Ω/km @ 20 °C
Nominal voltage power AC max.	300 V
Power frequency withstand voltage power (wire - jacket)	2 kV @ 60 s
AC withstand voltage power (wire - wire)	2 kV @ 60 s
Min. operating temperature (static)	-30 °C
Max. operating temperature (fixed)	80 °C
Operating temperature min. (dynamic)	-5 ℃
Operating temperature max. (dynamic)	80 °C
UV resistance	DIN EN ISO 4892-2 A
Flame resistance	UL 1581 § 1090   IEC 60332-2-2   UL 1581 § 1100 FT2
chemical resistance	Good, application-related testing
Gasoline resistance	Good, application-related testing
Oil resistance	Good, application-related testing   DIN EN 60811-404
Bending radius (fixed)	5 x Outer diameter
Bending radius (dynamic)	10 x Outer diameter