

## M12 male 0° / M12 female 0° A-cod.

PUR AWG24+22 shielded vt UL/CSA+drag ch. 5m

DeviceNet, CANopen Male straight – female straight M12 – M12, 5-pole A-coded shielded

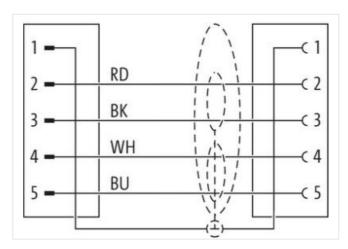
Plastic housings with good resistance against chemicals and oils.

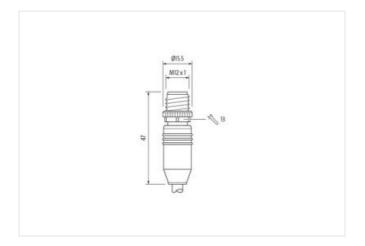
The resistance to aggressive media should be individually tested for your application. Further details on request. Further cable lengths on request.

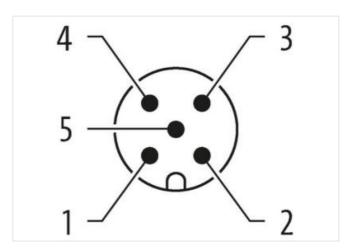
## **Link to Product**

## Illustration



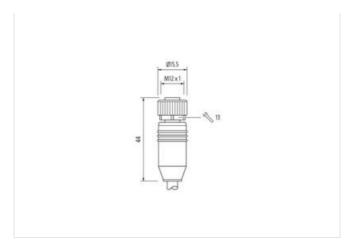


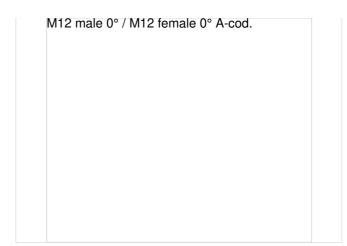






stay connected





Product may differ from Image













Cable length	5 m
Side 1	
Tightening torque	0,6 Nm
Mounting method	inserted, screwed
Family construction form	M12
Thread	M12 x 1
Cable outlet	straight
Coding	A
Material	PUR
Width across flats	SW13
Degree of protection (EN IEC 60529)	IP65, IP66K, IP67
Side 2	
Tightening torque	0,6 Nm
Mounting method	inserted, screwed
Family construction form	M12
Thread	M12 x 1
Cable outlet	straight
Coding	A
Material	PUR
Width across flats	SW13
Commercial data	
ECLASS-6.0	27279218
ECLASS-6.1	27060307
ECLASS-7.0	27060307
ECLASS-8.0	27060307
ECLASS-9.0	27060307
ECLASS-10.1	27060307
ECLASS-11.1	27060307
ECLASS-12.0	27060307
ETIM-5.0	EC001855
customs tariff number	85444290
GTIN	4048879164931



stay connected

Packaging unit	1
Electrical data   Supply	
Operating voltage AC max.	60 V
Operating voltage DC max.	60 V
Operating voltage AC (UL-listed)	30 V
Operating voltage DC (UL-listed)	30 V
Current operating per contact max.	4 A
Installation   Connection	
Mounting set	M12 x 1
Device protection   Electrical	
Additional condition protection degree	inserted, screwed
Pollution Degree	3
Rated surge voltage	1,5 kV
Material group (IEC 60664-1)	
Mechanical data	
Contour for corrugated hose	without
Mechanical data   Material data	
Coating locking	Nickeled
Coating of fitting	nickel plated
Material gasket	FKM
Locking material	Zinc die-casting
Material screw connection	Zinc die-casting
Mechanical data   Mounting data	
Mounting method	inserted, screwed, Shaking protection
Environmental characteristics   Climatic	
Operating temperature min.	-25 °C
· ag . · · · · porator o · · · · · · ·	
Operating temperature max.	85 °C
	85 °C depending on cable quality
Operating temperature max.	
Operating temperature max.  Additional condition temperature range	
Operating temperature max.  Additional condition temperature range  Important installation notes	depending on cable quality
Operating temperature max.  Additional condition temperature range  Important installation notes  Note on strain relief  Note on bending radius	Protect the connectors by suitable measures from mechanical loads, e.g. by the usage of cable ties.  Attention: Observe the permissible bending radii when laying cables, as the IP protection class can be
Operating temperature max.  Additional condition temperature range  Important installation notes  Note on strain relief  Note on bending radius  Conformity	Protect the connectors by suitable measures from mechanical loads, e.g. by the usage of cable ties.  Attention: Observe the permissible bending radii when laying cables, as the IP protection class can be endangered by excessive bending forces.
Operating temperature max.  Additional condition temperature range  Important installation notes  Note on strain relief  Note on bending radius  Conformity  Product standard	Protect the connectors by suitable measures from mechanical loads, e.g. by the usage of cable ties.  Attention: Observe the permissible bending radii when laying cables, as the IP protection class can be
Operating temperature max.  Additional condition temperature range  Important installation notes  Note on strain relief  Note on bending radius  Conformity  Product standard  Installation   Cable	Protect the connectors by suitable measures from mechanical loads, e.g. by the usage of cable ties.  Attention: Observe the permissible bending radii when laying cables, as the IP protection class can be endangered by excessive bending forces.  DIN EN 61076-2-101 (M12)
Operating temperature max.  Additional condition temperature range  Important installation notes  Note on strain relief  Note on bending radius  Conformity  Product standard  Installation   Cable  Cable identification	depending on cable quality  Protect the connectors by suitable measures from mechanical loads, e.g. by the usage of cable ties.  Attention: Observe the permissible bending radii when laying cables, as the IP protection class can be endangered by excessive bending forces.  DIN EN 61076-2-101 (M12)
Operating temperature max.  Additional condition temperature range  Important installation notes  Note on strain relief  Note on bending radius  Conformity  Product standard  Installation   Cable  Cable identification  Jacket Color	depending on cable quality  Protect the connectors by suitable measures from mechanical loads, e.g. by the usage of cable ties.  Attention: Observe the permissible bending radii when laying cables, as the IP protection class can be endangered by excessive bending forces.  DIN EN 61076-2-101 (M12)  803  violet
Operating temperature max.  Additional condition temperature range  Important installation notes  Note on strain relief  Note on bending radius  Conformity  Product standard  Installation   Cable  Cable identification  Jacket Color  Type of Certificate	depending on cable quality  Protect the connectors by suitable measures from mechanical loads, e.g. by the usage of cable ties.  Attention: Observe the permissible bending radii when laying cables, as the IP protection class can be endangered by excessive bending forces.  DIN EN 61076-2-101 (M12)  803  violet  cURus
Operating temperature max.  Additional condition temperature range  Important installation notes  Note on strain relief  Note on bending radius  Conformity  Product standard  Installation   Cable  Cable identification  Jacket Color  Type of Certificate  Amount stranding	depending on cable quality  Protect the connectors by suitable measures from mechanical loads, e.g. by the usage of cable ties.  Attention: Observe the permissible bending radii when laying cables, as the IP protection class can be endangered by excessive bending forces.  DIN EN 61076-2-101 (M12)  803  violet  cURus
Operating temperature max.  Additional condition temperature range  Important installation notes  Note on strain relief  Note on bending radius  Conformity  Product standard  Installation   Cable  Cable identification  Jacket Color  Type of Certificate	depending on cable quality  Protect the connectors by suitable measures from mechanical loads, e.g. by the usage of cable ties.  Attention: Observe the permissible bending radii when laying cables, as the IP protection class can be endangered by excessive bending forces.  DIN EN 61076-2-101 (M12)  803  violet  cURus
Operating temperature max.  Additional condition temperature range  Important installation notes  Note on strain relief  Note on bending radius  Conformity  Product standard  Installation   Cable  Cable identification  Jacket Color  Type of Certificate  Amount stranding  Stranding	depending on cable quality  Protect the connectors by suitable measures from mechanical loads, e.g. by the usage of cable ties.  Attention: Observe the permissible bending radii when laying cables, as the IP protection class can be endangered by excessive bending forces.  DIN EN 61076-2-101 (M12)  803  violet  cURus  1  2 wires twisted
Operating temperature max.  Additional condition temperature range  Important installation notes  Note on strain relief  Note on bending radius  Conformity  Product standard  Installation   Cable  Cable identification  Jacket Color  Type of Certificate  Amount stranding  Stranding  Amount stranding (type 2)	depending on cable quality  Protect the connectors by suitable measures from mechanical loads, e.g. by the usage of cable ties.  Attention: Observe the permissible bending radii when laying cables, as the IP protection class can be endangered by excessive bending forces.  DIN EN 61076-2-101 (M12)  803  violet  cURus  1  2 wires twisted  1
Operating temperature max.  Additional condition temperature range  Important installation notes  Note on strain relief  Note on bending radius  Conformity  Product standard  Installation   Cable  Cable identification  Jacket Color  Type of Certificate  Amount stranding  Stranding  Amount stranding (type 2)  Stranding (type 2)	depending on cable quality  Protect the connectors by suitable measures from mechanical loads, e.g. by the usage of cable ties.  Attention: Observe the permissible bending radii when laying cables, as the IP protection class can be endangered by excessive bending forces.  DIN EN 61076-2-101 (M12)  803  violet  cURus  1  2 wires twisted  1  2 Stranded joints twisted
Operating temperature max.  Additional condition temperature range  Important installation notes  Note on strain relief  Note on bending radius  Conformity  Product standard  Installation   Cable  Cable identification  Jacket Color  Type of Certificate  Amount stranding  Stranding  Amount stranding (type 2)  Stranding (type 2)  Cable shielding (type)	depending on cable quality  Protect the connectors by suitable measures from mechanical loads, e.g. by the usage of cable ties.  Attention: Observe the permissible bending radii when laying cables, as the IP protection class can be endangered by excessive bending forces.  DIN EN 61076-2-101 (M12)  803  violet  cURus  1  2 wires twisted  1  2 Stranded joints twisted  copper braid, tinned
Operating temperature max.  Additional condition temperature range  Important installation notes  Note on strain relief  Note on bending radius  Conformity  Product standard  Installation   Cable  Cable identification  Jacket Color  Type of Certificate  Amount stranding  Stranding  Amount stranding (type 2)  Stranding (type 2)  Cable shielding (coverage)	depending on cable quality  Protect the connectors by suitable measures from mechanical loads, e.g. by the usage of cable ties.  Attention: Observe the permissible bending radii when laying cables, as the IP protection class can be endangered by excessive bending forces.  DIN EN 61076-2-101 (M12)  803  violet  cURus  1  2 wires twisted  1  2 Stranded joints twisted  copper braid, tinned  65 %
Operating temperature max.  Additional condition temperature range  Important installation notes  Note on strain relief  Note on bending radius  Conformity  Product standard  Installation   Cable  Cable identification  Jacket Color  Type of Certificate  Amount stranding  Stranding  Amount stranding (type 2)  Stranding (type 2)  Cable shielding (type)  Cable shielding (coverage)  Banding	depending on cable quality  Protect the connectors by suitable measures from mechanical loads, e.g. by the usage of cable ties.  Attention: Observe the permissible bending radii when laying cables, as the IP protection class can be endangered by excessive bending forces.  DIN EN 61076-2-101 (M12)  803  violet  cURus  1  2 wires twisted  1  2 Stranded joints twisted  copper braid, tinned  65 %  Foil
Operating temperature max.  Additional condition temperature range  Important installation notes  Note on strain relief  Note on bending radius  Conformity  Product standard  Installation   Cable  Cable identification  Jacket Color  Type of Certificate  Amount stranding  Stranding  Amount stranding (type 2)  Stranding (type 2)  Cable shielding (type)  Cable shielding (coverage)  Banding  Drain wire (cross-section)	depending on cable quality  Protect the connectors by suitable measures from mechanical loads, e.g. by the usage of cable ties.  Attention: Observe the permissible bending radii when laying cables, as the IP protection class can be endangered by excessive bending forces.  DIN EN 61076-2-101 (M12)  803  violet  cURus  1  2 wires twisted  1  2 Stranded joints twisted  copper braid, tinned  65 %  Foil  22 AWG
Operating temperature max.  Additional condition temperature range  Important installation notes  Note on strain relief  Note on bending radius  Conformity  Product standard  Installation   Cable  Cable identification  Jacket Color  Type of Certificate  Amount stranding  Stranding  Amount stranding (type 2)  Stranding (type 2)  Cable shielding (type)  Cable shielding (coverage)  Banding  Drain wire (cross-section)  wire arrangement	depending on cable quality  Protect the connectors by suitable measures from mechanical loads, e.g. by the usage of cable ties.  Attention: Observe the permissible bending radii when laying cables, as the IP protection class can be endangered by excessive bending forces.  DIN EN 61076-2-101 (M12)  803  violet  cURus  1  2 wires twisted  1  2 Stranded joints twisted  copper braid, tinned  65 %  Foil  22 AWG  (white, blue), (black, red)
Operating temperature max.  Additional condition temperature range  Important installation notes  Note on strain relief  Note on bending radius  Conformity  Product standard  Installation   Cable  Cable identification  Jacket Color  Type of Certificate  Amount stranding  Stranding  Amount stranding (type 2)  Stranding (type 2)  Cable shielding (type)  Cable shielding (coverage)  Banding  Drain wire (cross-section)  wire arrangement  Cable weigth	depending on cable quality  Protect the connectors by suitable measures from mechanical loads, e.g. by the usage of cable ties.  Attention: Observe the permissible bending radii when laying cables, as the IP protection class can be endangered by excessive bending forces.  DIN EN 61076-2-101 (M12)  803  violet  cURus  1  2 wires twisted  1  2 Stranded joints twisted  copper braid, tinned  65 %  Foil  22 AWG  (white, blue), (black, red)  63,12 g/m

The information in this Product-PDF has been compiled with the utmost care. Liability for the correctness completeness and topicality of the information is restricted to gross negligence. Version: 2024-05-18



stay connected

Outer-diameter (jacket)	6.9 mm
Tolerance outer diameter (sheath)	±5%
Material wire insulation	PE
Amount wires	2
Outer diameter insulation	2.1 mm
Outer diameter insulation  Outer diameter tolerance core insulation	±5%
	64 ± 5 Shore D
Shore hardness wire insulation	
Ingredient freeness wire insulation	lead-free, CFC-free, halogen-free
Amount strands (wire)	19
Diameter of single wires	24 AWG
Conductor crosssection (wire)	24 AWG
Drain wire (cross-section)	22 AWG
Material conductor wire	copper stranded wire, tinned
Electrical function wire	Data
Material wire insulation (Data)	PE
Outer diameter wire insulation (Data)	1,5 mm
Tolerance outer diameter wire insulation (data)	± 53 %
Ingredient freeness wire insulation (Data)	lead-free, CFC-free, halogen-free
Amount wires (Data)	2
Amount strands wire (Data)	19
Diameter of single wires (Data)	22 AWG
Conductor crosssection wire (Data)	22 AWG
Material conductor wire (Data)	copper stranded wire, tinned
Electrical function wire (data)	Power
Traversing distance (C-track)	5 m
Nominal voltage AC max.	300 V
Current load capacity (standard)	to DIN VDE 0298-4
Current load capacity min. wire	4,5 A
Current load capacity min. Wire (Data)	6 A
Electrical function wire	Data
Electrical function wire (data)	Power
Characteristic impedance	120 Ω ± 10 % @ 1 MHz
Electrical resistance line constant wire	78 Ω/km
Electrical resistance coating wire (Data)	54 Ω/km
AC withstand voltage (wire - wire)	2 kV @ 60 s
Electric capacitance	40000 pF/km
AC withstand voltage (wire - shield)	2 kV @ 60 s
Min. operating temperature (static)	-40 °C
Max. operating temperature (fixed)	80 °C
Operating temperature min. (dynamic)	-30 °C
Operating temperature max. (dynamic)	70 °C
Flame resistance	
	UL 1581 § 1100 FT2   IEC 60332-2-2   UL 1581 § 1090
chemical resistance	Good, application-related testing
Gasoline resistance	Good, application-related testing
Oil resistance	DIN EN 60811-404   Good, application-related testing
Bending radius (installation)	x Outer diameter
Bending radius (fixed)	6 x Outer diameter
Bending radius (dynamic)	10 x Outer diameter
Travel speed (C-track)	1 Mio.
No. of torsion cycles	2 Mio.
Torsion stress	± 30 °/m
Torsion speed	35 cycles/min