

M12 male 0° / M12 female 0° A-cod. shielded

PUR 4x0.34 shielded gy 20m

Male straight – female straight M12 – M12, 4-pole shielded

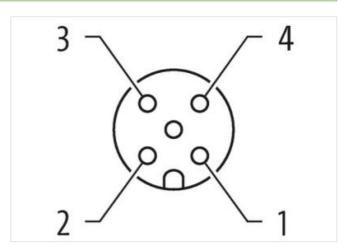
Plastic housings with good resistance against chemicals and oils.

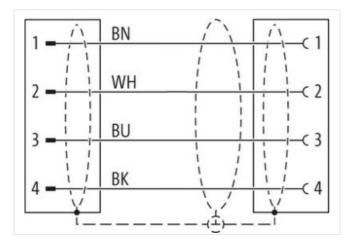
The resistance to aggressive media should be individually tested for your application. Further details on request. Further cable lengths on request.


Link to Product

Illustration



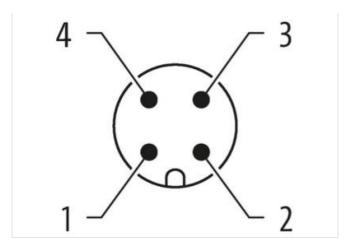


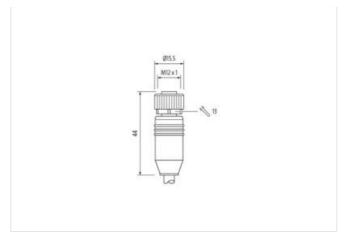






stay connected





Product may differ from Image











Cable length	20 m
Side 1	
Tightening torque	0,6 Nm
Mounting method	inserted, screwed
Family construction form	M12
Thread	M12 x 1
Material	PUR
Width across flats	SW13
Degree of protection (EN IEC 60529)	IP65, IP67
Side 2	
Tightening torque	0,6 Nm
Mounting method	inserted, screwed
Family construction form	M12
Thread	M12 x 1
Material	PUR
Width across flats	SW13
Commercial data	
ECLASS-6.0	27279218
ECLASS-7.0	27279218
ECLASS-8.0	27279218
ECLASS-9.0	27060311
ECLASS-10.1	27060311
ECLASS-11.1	27060311
ECLASS-12.0	27060311
ETIM-5.0	EC001855
customs tariff number	85444290
GTIN	4048879165624
Packaging unit	1
Electrical data Supply	
Operating voltage AC max.	60 V
Operating voltage DC max.	60 V
Current operating per contact max.	4 A



stay connected

Installation Connection		
Nounting set	M12 x 1	
Device protection Electrical		
additional condition protection degree	inserted, screwed	
Mechanical data Material data		
Coating locking	Nickeled	
Coating of fitting	nickel plated	
ocking material	Zinc die-casting	
Material screw connection	Zinc die-casting	
Mechanical data Mounting data		
,		
Nounting method	inserted, screwed, Shaking protection	
Environmental characteristics Climatic		
Operating temperature min.	-25 °C	
Operating temperature max.	85 °C	
Additional condition temperature range	depending on cable quality	
Important installation notes		
lote on strain relief	Protect the connectors by suitable measures from mechanical loads, e.g. by the usage of cable ties.	
lote on bending radius	Attention: Observe the permissible bending radii when laying cables, as the IP protection class can be endangered by excessive bending forces.	
Conformity		
Product standard	DIN EN 61076-2-101 (M12)	
	Dividition of the time,	
Installation Cable		
Cable identification	331	
acket Color	gray	
Amount stranding	1	
Stranding	4 wires twisted	
Banding	Fleece, Foil	
vire arrangement	brown, black, blue, white PUR	
Material jacket	85 ± 5 Shore A	
Shore hardness jacket	lead-free, cadmium-free, CFC-free, silicone-free	
Freedom from ingredients (jacket)	1ead-tree, cadmium-tree, CFC-tree, silicone-tree 5.9 mm	
Outer-diameter (jacket)		
olerance outer diameter (sheath)	±5% PVC	
Material inner jacket Color (inner jacket)		
Material wire insulation	gray PVC	
Amount wires	4	
Outer diameter insulation	1,4 mm	
Outer diameter insulation Outer diameter tolerance core insulation	± 5 %	
Shore hardness wire insulation	85 ± 5 Shore A	
ngredient freeness wire insulation	lead-free, cadmium-free, CFC-free, silicone-free	
mount strands (wire)	42	
Diameter of single wires	0,1 mm	
Conductor crosssection (wire)	0,34 mm ²	
Material conductor wire	Stranded copper wire, bare	
Conductor type (wire)	strand class 6	
raversing distance (C-track)	5 m @ 25 °C	
Max. rated voltage (conductor - conductor)	350 V	
Max. rated voltage (conductor - ground)	300 V	
Current load capacity (standard)	to DIN VDE 0298-4	
	* **	
Current load capacity min. wire	4,8 A	



AC withstand voltage (wire - wire)	2 kV @ 60 s
Power frequency withstand voltage (wire - jacket)	2 kV @ 60 s
AC withstand voltage (wire - shield)	1,5 kV @ 60 s
Min. operating temperature (static)	-30 °C
Max. operating temperature (fixed)	80 °C
Operating temperature min. (dynamic)	-5 °C
Operating temperature max. (dynamic)	70 °C
Flame resistance	UL 1581 § 1100 FT2 IEC 60332-2-2 UL 1581 § 1090
chemical resistance	Good, application-related testing
Gasoline resistance	Good, application-related testing
Oil resistance	Good, application-related testing DIN EN 60811-404
Bending radius (installation)	x Outer diameter
Bending radius (fixed)	10 x Outer diameter
Bending radius (dynamic)	15 x Outer diameter
Travel speed (C-track)	0,1 Mio. @ 25 °C