

## M12 male 0° / M12 female 0° A-cod.

PUR 5x0.34 bk UL/CSA+drag ch. 7.5m

Male straight – female straight M12 – M12, 5-pole

A-coded


Art-No. 7005 - M12 Lite - (plastic hexagonal screw) on request

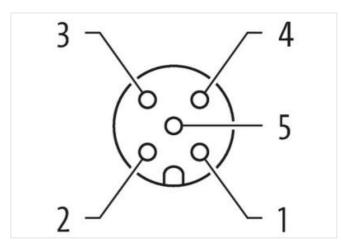
Plastic housings with good resistance against chemicals and oils.

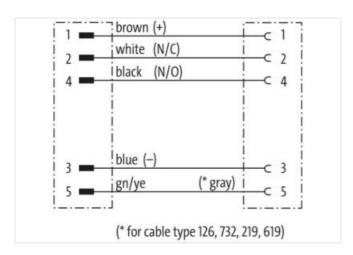
The resistance to aggressive media should be individually tested for your application. Further details on request. Further cable lengths on request.

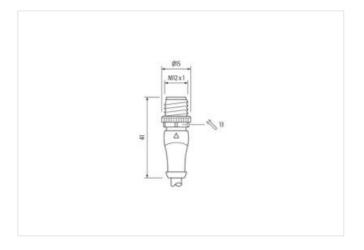
## **Link to Product**

## Illustration



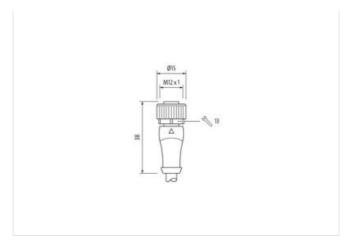


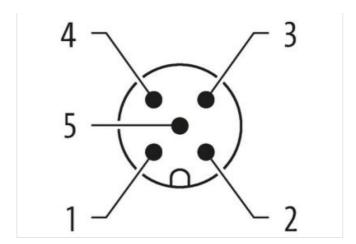






stay connected





Product may differ from Image













Cable length	7,5 m
Side 1	
Tightening torque	0,6 Nm
Mounting method	inserted, screwed
Family construction form	M12
Thread	M12 x 1
suitable for corrugated tube (internal Ø)	10 mm
Cable outlet	straight
Coding	A
Material	PUR
No. of poles	5
Width across flats	SW13
Degree of protection (EN IEC 60529)	IP65, IP66K, IP67
Side 2	
Tightening torque	0,6 Nm
Mounting method	inserted, screwed
Family construction form	M12
Thread	M12 x 1
suitable for corrugated tube (internal Ø)	10 mm
Cable outlet	straight
Coding	A
Material	PUR
No. of poles	5
Width across flats	SW13
Degree of protection (EN IEC 60529)	IP65, IP66K, IP67
Commercial data	
ECLASS-6.0	27279218
ECLASS-7.0	27279218
ECLASS-8.0	27279218
ECLASS-9.0	27060311
ECLASS-10.1	27060311
ECLASS-11.1	27060311



ECLASS-12.0 27060311 ETIM-5.0 EC001855 customs tariff number 85444290 GTIN 4048879181129 Packaging unit Electrical data | Supply Operating voltage AC max. 125 V Operating voltage DC max. 125 V Operating voltage AC (UL-listed) 30 V Operating voltage DC (UL-listed) 30 V Current operating per contact max. 4 A Installation | Connection M12 x 1 Mounting set Device protection | Electrical Degree of protection (EN IEC 60529) IP65, IP67, IP66K Additional condition protection degree inserted, screwed Pollution Degree 3 Rated surge voltage 1,5 kV Material group (IEC 60664-1) Mechanical data | Material data Coating locking Nickeled Coating of fitting nickel plated Locking material Zinc die-casting Material screw connection Zinc die-casting Mechanical data | Mounting data Mounting method inserted, screwed, Shaking protection Environmental characteristics | Climatic -25 °C Operating temperature min. Operating temperature max. 85 °C Additional condition temperature range depending on cable quality Important installation notes Protect the connectors by suitable measures from mechanical loads, e.g. by the usage of cable ties. Note on strain relief Attention: Observe the permissible bending radii when laying cables, as the IP protection class can be Note on bending radius endangered by excessive bending forces. Conformity Product standard DIN EN 61076-2-101 (M12) Installation | Cable wire arrangement brown, black, blue, white, gray Cable identification 732 Cable Type 3 Jacket Color black Type of Certificate cURus Amount stranding 1 Stranding 5 wires around Core filler twisted Filler yes wire arrangement brown, black, blue, white, gray Cable weigth 41,8 g/m Material jacket PUR

lead-free, cadmium-free, CFC-free, halogen-free, silicone-free

Shore hardness jacket

Outer-diameter (jacket)

Freedom from ingredients (jacket)

4,8 mm

90 ± 5 Shore A

Torsion speed



Tolerance outer diameter (sheath)	± 5 %
Material wire insulation	PP
Amount wires	5
Outer diameter insulation	1,25 mm
Outer diameter tolerance core insulation	± 5 %
Shore hardness wire insulation	70 ± 5 Shore D
Ingredient freeness wire insulation	lead-free, cadmium-free, CFC-free, halogen-free, silicone-free
Amount strands (wire)	42
Diameter of single wires	0,1 mm
Conductor crosssection (wire)	0,34 mm <sup>2</sup>
Material conductor wire	Stranded copper wire, bare
Conductor type (wire)	strand class 6
Nominal voltage AC max.	300 V
Current load capacity (standard)	to DIN VDE 0298-4
Current load capacity min. wire	4,5 A
Electrical resistance line constant wire	57 Ω/km @ 20 °C
AC withstand voltage (wire - wire)	2,5 kV @ 60 s
Power frequency withstand voltage (wire - jacket)	2,5 kV @ 60 s
Min. operating temperature (static)	-40 °C
Max. operating temperature (fixed)	80 °C / 90 °C @ 10000 h Operation
Operating temperature min. (dynamic)	-25 °C
Operating temperature max. (dynamic)	80 °C / 90 °C @ 10000 h Operation
UV resistance	DIN EN ISO 4892-2 A
Flame resistance	UL 1581 § 1090   UL 1581 § 1100 FT2   IEC 60332-2-2
chemical resistance	Good, application-related testing
Gasoline resistance	Good, application-related testing
Oil resistance	DIN EN 60811-404   Good, application-related testing
Bending radius (fixed)	5 x Outer diameter
Bending radius (dynamic)	10 x Outer diameter
No. of bending cycles (C-track)	10 Mio. @ 25 °C
Traversing distance (C-track)	10 m @ 25 °C   horizontal
Travel speed (C-track)	3 m/s @ 25 °C
No. of torsion cycles	2 Mio.
Torsion stress	± 180 °/m

35 cycles/min