

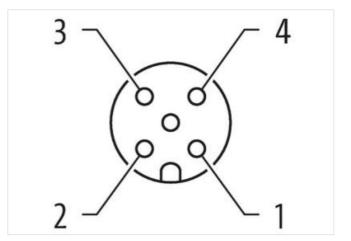
M12 male 0° / M12 female 0° A-cod.

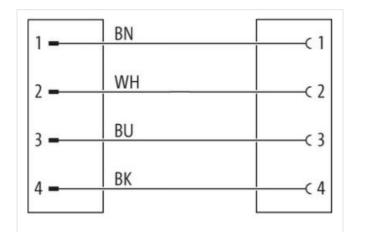
PUR 4x0.75 gy UL/CSA 2m

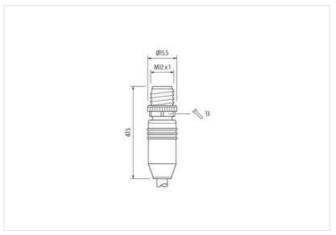
Male straight – female straight M12 – M12, 4-pole Art-No. 7005 - M12 Lite - (plastic hexagonal screw) on request Plastic housings with good resistance against chemicals and oils. The resistance to aggressive media should be individually tested for your application. Further details on request. Further cable lengths on request.

## Link to Product



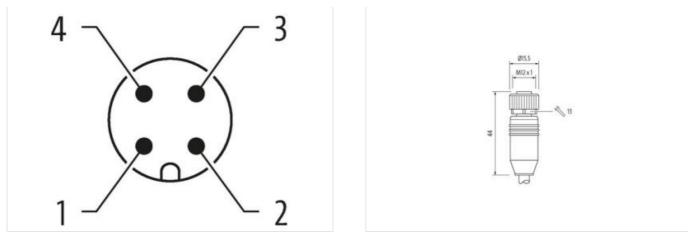






The information in this Product-PDF has been compiled with the utmost care. Liability for the correctness completeness and topicality of the information is restricted to gross negligence. Version: 2024-05-18





Product may differ from Image



Cable length	2 m	
Side 1		
Tightening torque	0,6 Nm	
Mounting method	inserted, screwed	
Family construction form	M12	
Material	PUR	
Width across flats	SW13	
Side 2		
Tightening torque	0,6 Nm	
Mounting method	inserted, screwed	
Family construction form	M12	
Material	PUR	
Width across flats	SW13	
Commercial data		
ECLASS-6.0	27279218	
ECLASS-6.1	27279218	
ECLASS-7.0	27279218	
ECLASS-8.0	27279218	
ECLASS-9.0	27060311	
ECLASS-10.1	27060311	
ECLASS-11.1	27060311	
ECLASS-12.0	27060311	
ETIM-5.0	EC001855	
customs tariff number	85444290	
GTIN	4048879183130	
Packaging unit	1	
Electrical data   Supply		
Operating voltage AC max.	250 V	
Operating voltage DC max.	250 V	
Installation   Connection		
Mounting set	M12 x 1	
Mechanical data   Material data		
mation in this Product-PDF has been compiled	d with the utmost care	

The information in this Product-PDF has been compiled with the utmost care. Liability for the correctness completeness and topicality of the information is restricted to gross negligence. Version: 2024-05-18



Operations of fitting			
Coating of fitting	nickel plated		
Material screw connection	Zinc die-casting		
Environmental characteristics   Climatic			
Operating temperature min.	-25 °C		
Operating temperature max.	85 °C		
Additional condition temperature range	depending on cable quality		
Important installation notes			
Note on strain relief	Protect the connectors by suitable measures from mechanical loads, e.g. by the usage of cable ties.		
Note on bending radius	Attention: Observe the permissible bending radii when laying cables, as the IP protection class can be endangered by excessive bending forces.		
Installation   Cable			
wire arrangement	brown, black, blue, white		
Cable identification	862		
Cable Type	3		
Jacket Color	gray		
Type of Certificate	cURus		
Amount stranding	1		
Stranding	4 wires twisted		
wire arrangement	brown, black, blue, white		
Cable weigth	67,1 g/m		
Material jacket	PUR		
Shore hardness jacket	90 ± 5 Shore A		
Freedom from ingredients (jacket)	lead-free, cadmium-free, CFC-free, halogen-free, silicone-free		
Outer-diameter (jacket)	6,5 mm		
Tolerance outer diameter (sheath)	±5%		
Material wire insulation	PP		
Amount wires	4		
Outer diameter insulation	1,85 mm		
Outer diameter tolerance core insulation	±5%		
Shore hardness wire insulation	70 ± 5 Shore D		
Ingredient freeness wire insulation	lead-free, cadmium-free, CFC-free, halogen-free, silicone-free		
Amount strands (wire)	42		
Diameter of single wires	0,15 mm		
Conductor crosssection (wire)	0,75 mm <sup>2</sup>		
Material conductor wire	Stranded copper wire, bare		
Conductor type (wire)	strand class 6		
Nominal voltage AC max.	300 V		
Current load capacity (standard)	to DIN VDE 0298-4		
Current load capacity min. wire	9,6 A		
Electrical resistance line constant wire	26 Ω/km @ 20 °C		
AC withstand voltage (wire - wire)	2,5 kV @ 60 s		
Power frequency withstand voltage (wire - jacket)	2,5 kV @ 60 s		
Min. operating temperature (static)	-40 °C		
Max. operating temperature (fixed)	80 °C / 90 °C @ 10000 h Operation		
Operating temperature min. (dynamic)	-25 °C		
Operating temperature max. (dynamic)	80 °C / 90 °C @ 10000 h Operation		
Flame resistance	UL 1581 § 1100 FT2   IEC 60332-2-2   UL 1581 § 1090		
chemical resistance	Good, application-related testing		
Gasoline resistance	Good, application-related testing		
Oil resistance	Good, application-related testing   DIN EN 60811-404		
Bending radius (fixed)	5 x Outer diameter		
Bending radius (dynamic)	10 x Outer diameter		

The information in this Product-PDF has been compiled with the utmost care. Liability for the correctness completeness and topicality of the information is restricted to gross negligence. Version: 2024-05-18



No. of bending cycles (C-track)	10 Mio. @ 25 °C
Traversing distance (C-track)	10 m @ 25 °C   horizontal
Travel speed (C-track)	3 m/s @ 25 °C
No. of torsion cycles	2 Mio.
Torsion stress	± 180 °/m
Torsion speed	35 cycles/min

The information in this Product-PDF has been compiled with the utmost care. Liability for the correctness completeness and topicality of the information is restricted to gross negligence. Version: 2024-05-18