

M12 male 0° D-cod. with cable shielded

PUR 1x4xAWG22 shielded gn UL/CSA+drag ch. 45m

Product fulfills requirements according to UN/ECE R118

Ethernet CAT5

Transmission properties with channel transmission up to 100 m

Male straight

M12, 4-pole

D-coded

shielded

Further cable lengths on request.

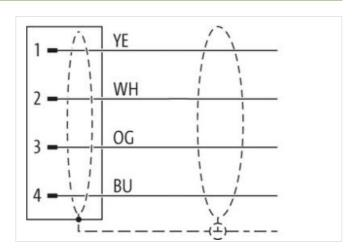
Plastic housings with good resistance against chemicals and oils.

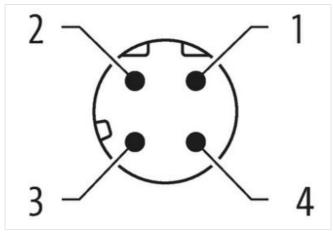
The resistance to aggressive media should be individually tested for your application. Further details on request.

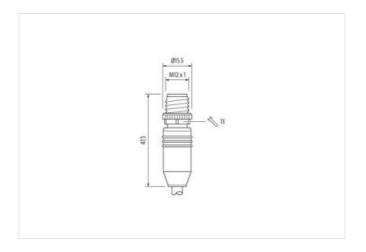
Link to Product

Illustration









Product may differ from Image













stay connected

Cable length	45 m
Side 1	
Tightening torque	0,6 Nm
Mounting method	inserted, screwed
Family construction form	M12
Thread	M12 x 1
Coding	D
Material	PUR
Width across flats	SW13
Degree of protection (EN IEC 60529)	IP65, IP66K, IP67
Commercial data	
ECLASS-6.0	27061801
ECLASS-6.1	27060307
ECLASS-7.0	27060307
ECLASS-8.0	27060307
ECLASS-9.0	27060307
ECLASS-10.1	27060307
ECLASS-11.1	27060307
ECLASS-12.0	27060307
ETIM-5.0	EC002599
customs tariff number	85444290
GTIN	4048879517584
Packaging unit	1
Electrical data Supply	
Operating voltage DC max.	60 V
Current operating per contact max.	1,5 A
Industrial communication	
Transfer parameters	CAT5, Class D (ISO/IEC 11801:2002), (EN 50173-1)
Data transmission rate max.	100 MBit/s
Industrial communication Ethernet fund	ctionality
duplex	Full duplex
·	Tall deplox
Installation Connection	
Mounting set	M12 x 1
Device protection Electrical	
Additional condition protection degree	inserted, screwed
Pollution Degree	3
Rated surge voltage	1,5 kV
Material group (IEC 60664-1)	ı
Mechanical data	
Contour for corrugated hose	without
Mechanical data Material data	
Coating locking	Nickeled
Coating of fitting	nickel plated
Locking material	Zinc die-casting
Material screw connection	Zinc die-casting
Mechanical data Mounting data	
Mounting method	inserted, screwed, Shaking protection
Environmental characteristics Climatic	
Operating temperature min.	-25 °C



stay connected

epending on cable quality rotect the connectors by suitable measures from mechanical loads, e.g. by the usage of cable ties. Ittention: Observe the permissible bending radii when laying cables, as the IP protection class can be ndangered by excessive bending forces. PIN EN 61076-2-101 (M12) 96 reen URus wires around Core filler twisted opper braid, tinned 5 % leece, Foil es white, yellow, blue, orange
Attention: Observe the permissible bending radii when laying cables, as the IP protection class can be indangered by excessive bending forces. IN EN 61076-2-101 (M12) 96 reen URus wires around Core filler twisted opper braid, tinned 5 % leece, Foil es
Attention: Observe the permissible bending radii when laying cables, as the IP protection class can be indangered by excessive bending forces. IN EN 61076-2-101 (M12) 96 reen URus wires around Core filler twisted opper braid, tinned 5 % leece, Foil es
ndangered by excessive bending forces. PIN EN 61076-2-101 (M12) 96 reen URus wires around Core filler twisted opper braid, tinned 5 % leece, Foil es
96 reen URus wires around Core filler twisted opper braid, tinned 5 % leece, Foil
96 reen URus wires around Core filler twisted opper braid, tinned 5 % leece, Foil
reen URus wires around Core filler twisted opper braid, tinned 5 % leece, Foil
reen URus wires around Core filler twisted opper braid, tinned 5 % leece, Foil
reen URus wires around Core filler twisted opper braid, tinned 5 % leece, Foil
Wires around Core filler twisted opper braid, tinned 5 % leece, Foil es
wires around Core filler twisted opper braid, tinned 5 % leece, Foil
opper braid, tinned 5 % leece, Foil es
opper braid, tinned 5 % leece, Foil es
5 % leece, Foil es
leece, Foil
es
· •
9,3 g/m
UR
9 Shore A
ead-free, cadmium-free, CFC-free, halogen-free, silicone-free
,7 mm
5 %
RNC
atur
E
,4 mm
5 %
5 Shore D
ead-free, CFC-free, halogen-free
2 AWG
2 AWG
tranded copper wire, bare
m @ 25 °C
Mio. @ 25 °C
,3 m/s @ 25 °C
00 V
DIN VDE 0298-4
A 8,
00 Ω ± 15 % @ 100 MHz
5 Ω/km @ 20 °C
kV @ 60 s
0000 pF/km
kV @ 60 s
kV @ 60 s
000 MΩ × km
2 2 ttl r N ,5 0 5 k 0



Operating temperature min. (dynamic)	-30 °C
Operating temperature max. (dynamic)	70 °C
Flame resistance	IEC 60332-2-2 UL 1581 § 1090 UL 1581 § 1100 FT2
chemical resistance	Good, application-related testing
Gasoline resistance	Good, application-related testing
Oil resistance	DIN EN 60811-404 Good, application-related testing
Bending radius (fixed)	5 x Outer diameter
Bending radius (dynamic)	12 x Outer diameter
No. of torsion cycles	1 Mio. 25 °C
Torsion stress	± 180 °/m