

## M12 female 90° B-cod. with cable shielded

PUR 1x2xAWG22 shielded vt UL/CSA+robot 7.5m

**PROFIBUS** 

Female 90°

M12, 2-pole

B-coded

shielded

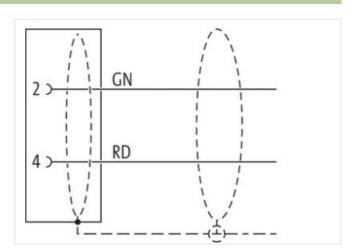
Plastic housings with good resistance against chemicals and oils.

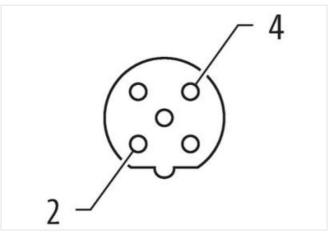
The resistance to aggressive media should be individually tested for your application. Further details on request. Further cable lengths on request.

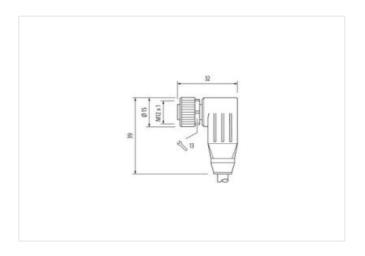
## **Link to Product**

## Illustration









Product may differ from Image













Cable length

7,5 m

Side 1



stay connected

Tightening torque	0,6 Nm
Mounting method	inserted, screwed
Family construction form	M12
Thread	M12 x 1
Coding	В
Material	PUR
Width across flats	SW13
Degree of protection (EN IEC 60529)	IP65, IP66K, IP67
Commercial data	
ECLASS-6.0	27061801
ECLASS-6.1	27060307
ECLASS-7.0	27060307
ECLASS-7.0	27060307
ECLASS-9.0	27060307
ECLASS-10.1	27060307
ECLASS-10.1	27060307
ECLASS-11.1	27060307
ETIM-5.0	EC001855
customs tariff number	85444290
GTIN	4048879475525
Packaging unit	1
Electrical data   Supply	·
	••••
Operating voltage AC max.	60 V
Operating voltage DC max.	60 V
Operating voltage AC (UL-listed)	30 V
Operating voltage DC (UL-listed)	30 V
Current operating per contact max.	4 A
Installation   Connection	
Mounting set	M12 x 1
Device protection   Electrical	
Additional condition protection degree	inserted, screwed
Pollution Degree	3
Rated surge voltage	1,5 kV
Material group (IEC 60664-1)	
Mechanical data   Material data	
Coating locking	Nickeled
Coating of fitting	nickel plated
Locking material	Zinc die-casting
Material screw connection	Zinc die-casting
Mechanical data   Mounting data	•
Mounting method	inserted, screwed, Shaking protection
	<del>-</del> `
Environmental characteristics   Climatic	
Operating temperature min.	-25 °C
Operating temperature max.	85 °C
Additional condition temperature range	depending on cable quality
Important installation notes	
Note on strain relief	Protect the connectors by suitable measures from mechanical loads, e.g. by the usage of cable ties.
Note on bending radius	<b>Attention:</b> Observe the permissible bending radii when laying cables, as the IP protection class can be endangered by excessive bending forces.
Conformity	
Product standard	DIN EN 61076-2-101 (M12)

The information in this Product-PDF has been compiled with the utmost care. Liability for the correctness completeness and topicality of the information is restricted to gross negligence. Version: 2024-05-06



stay connected

Installation   Cable	
Cable identification	843
Jacket Color	green
Type of Certificate	cURus
Amount stranding	1
Stranding	2 wires with 2 Filler twisted
Cable shielding (type)	copper braid, tinned
Cable shielding (coverage)	85 %
Banding	Fleece, Foil
Filler	•
Drain wire (cross-section)	0.14 mm <sup>2</sup>
wire arrangement	brown, white, red, blue, pink, gray, yellow, green
Traversing distance (C-track)	10 m @ 25 °C   horizontal
Cable weigth	79,2 g/m PUR
Material jacket	
Freedom from ingredients (jacket)	lead-free, cadmium-free, CFC-free, halogen-free, silicone-free
Outer-diameter (jacket)	8,1 mm
Tolerance outer diameter (sheath)	±5%
Material wire insulation	PP
Amount wires	2
Outer diameter insulation	2,6 mm
Outer diameter tolerance core insulation	±5%
Shore hardness wire insulation	55 ± 5 Shore D
Ingredient freeness wire insulation	lead-free, cadmium-free, CFC-free, halogen-free, silicone-free
Amount strands (wire)	19
Diameter of single wires	23 AWG
Conductor crosssection (wire)	23 AWG
Drain wire (cross-section)	0,14 mm²
Material conductor wire	Stranded copper wire, bare
Nominal voltage AC max.	300 V
Current load capacity (standard)	to DIN VDE 0298-4
Current load capacity min. wire	3 A
Electrical resistance line constant wire	59,4 Ω/km
AC withstand voltage (wire - wire)	1,2 kV @ 60 s
** bt : 1 b : 1 : 1 : 1	
AC withstand voltage (wire - shield)	0,8 kV @ 60 s
Min. operating temperature (static)	-50 °C
Min. operating temperature (static)  Max. operating temperature (fixed)	-50 °C 80 °C
Min. operating temperature (static)  Max. operating temperature (fixed)  Operating temperature min. (dynamic)	-50 °C 80 °C -30 °C
Min. operating temperature (static)  Max. operating temperature (fixed)  Operating temperature min. (dynamic)  Operating temperature max. (dynamic)	-50 °C 80 °C -30 °C 80 °C
Min. operating temperature (static)  Max. operating temperature (fixed)  Operating temperature min. (dynamic)  Operating temperature max. (dynamic)  Flame resistance	-50 °C 80 °C -30 °C 80 °C IEC 60332-2-2   UL 1581 § 1100 FT2   UL 1581 § 1090
Min. operating temperature (static)  Max. operating temperature (fixed)  Operating temperature min. (dynamic)  Operating temperature max. (dynamic)  Flame resistance chemical resistance	-50 °C  80 °C  -30 °C  80 °C  IEC 60332-2-2   UL 1581 § 1100 FT2   UL 1581 § 1090  Good, application-related testing
Min. operating temperature (static)  Max. operating temperature (fixed)  Operating temperature min. (dynamic)  Operating temperature max. (dynamic)  Flame resistance  chemical resistance  Gasoline resistance	-50 °C  80 °C  -30 °C  80 °C  IEC 60332-2-2   UL 1581 § 1100 FT2   UL 1581 § 1090  Good, application-related testing  Good, application-related testing
Min. operating temperature (static)  Max. operating temperature (fixed)  Operating temperature min. (dynamic)  Operating temperature max. (dynamic)  Flame resistance  chemical resistance  Gasoline resistance  Oil resistance	-50 °C  80 °C  -30 °C  80 °C  IEC 60332-2-2   UL 1581 § 1100 FT2   UL 1581 § 1090  Good, application-related testing  Good, application-related testing  Good, application-related testing   DIN EN 60811-404
Min. operating temperature (static)  Max. operating temperature (fixed)  Operating temperature min. (dynamic)  Operating temperature max. (dynamic)  Flame resistance chemical resistance  Gasoline resistance  Oil resistance  Bending radius (installation)	-50 °C  80 °C  -30 °C  80 °C  IEC 60332-2-2   UL 1581 § 1100 FT2   UL 1581 § 1090  Good, application-related testing  Good, application-related testing  Good, application-related testing   DIN EN 60811-404  x Outer diameter
Min. operating temperature (static)  Max. operating temperature (fixed)  Operating temperature min. (dynamic)  Operating temperature max. (dynamic)  Flame resistance  chemical resistance  Gasoline resistance  Oil resistance  Bending radius (installation)  Bending radius (fixed)	-50 °C  80 °C  -30 °C  80 °C  IEC 60332-2-2   UL 1581 § 1100 FT2   UL 1581 § 1090  Good, application-related testing  Good, application-related testing  Good, application-related testing   DIN EN 60811-404
Min. operating temperature (static)  Max. operating temperature (fixed)  Operating temperature min. (dynamic)  Operating temperature max. (dynamic)  Flame resistance chemical resistance  Gasoline resistance  Oil resistance  Bending radius (installation)	-50 °C  80 °C  -30 °C  80 °C  IEC 60332-2-2   UL 1581 § 1100 FT2   UL 1581 § 1090  Good, application-related testing  Good, application-related testing  Good, application-related testing   DIN EN 60811-404  x Outer diameter