


M12 female 90° A-cod. with cable shielded

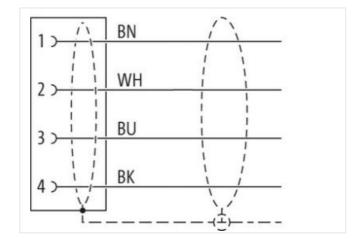
PVC 4x0.34 shielded gy 2m

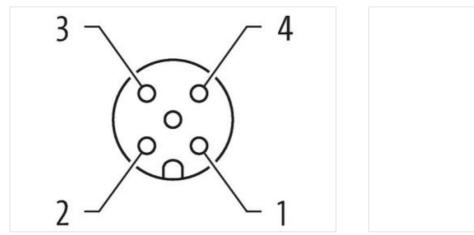
Female 90° M12, 4-pole shielded with cable sleeves Plastic housings with good resistance against chemicals and oils. The resistance to aggressive media should be individually tested for your application. Further details on request. Further cable lengths on request.

Link to Product

Illustration







Product may differ from Image



2 m

0,6 Nm

Cable length

Side 1

Tightening torque

The information in this Product-PDF has been compiled with the utmost care. Liability for the correctness completeness and topicality of the information is restricted to gross negligence. Version: 2024-04-25

Murrelektronik A.S. | Christian August Thorings vei 7 | 4033 Stavanger | Fon +47 32 1790-80 | Fax +47 32 1790-90 | shop@murrelektronik.no | shop.murrelektronik.no



Mounting method	inserted, screwed
Family construction form	M12
Thread	M12 x 1
Coding	A
Material	PUR
Width across flats	SW13
Degree of protection (EN IEC 60529)	IP65, IP66K, IP67
Commercial data	
ECLASS-6.0	27279218
ECLASS-7.0	27279218
ECLASS-8.0	27279218
ECLASS-9.0	27060311
ECLASS-10.1	27060311
ECLASS-11.1	27060311
ECLASS-12.0	27060311
ETIM-5.0	EC001855
customs tariff number	85444290
GTIN	4048879288118
Packaging unit	1
Electrical data Supply	
Operating voltage AC max.	60 V
Operating voltage DC max.	60 V
Current operating per contact max.	4 A
Installation Connection	
	M12 x 1
Mounting set	
Device protection Electrical	
Additional condition protection degree	inserted, screwed
Pollution Degree	3
Rated surge voltage	1,5 kV
Material group (IEC 60664-1)	
Mechanical data Material data	
Coating locking	Nickeled
Coating of fitting	nickel plated
Locking material	Zinc die-casting
Material screw connection	
	Zinc die-casting
Mechanical data Mounting data	Zinc die-casting
Mechanical data Mounting data Mounting method	Linc die-casting inserted, screwed, Shaking protection
	inserted, screwed, Shaking protection
Mounting method Environmental characteristics Climatic	inserted, screwed, Shaking protection
Mounting method Environmental characteristics Climatic Operating temperature min.	-25 °C
Mounting method Environmental characteristics Climatic	inserted, screwed, Shaking protection
Mounting method Environmental characteristics Climatic Operating temperature min. Operating temperature max. Additional condition temperature range	inserted, screwed, Shaking protection -25 °C 85 °C
Mounting method Environmental characteristics Climatic Operating temperature min. Operating temperature max. Additional condition temperature range Conformity	inserted, screwed, Shaking protection -25 °C 85 °C depending on cable quality
Mounting method Environmental characteristics Climatic Operating temperature min. Operating temperature max. Additional condition temperature range Conformity Product standard	inserted, screwed, Shaking protection -25 °C 85 °C
Mounting method Environmental characteristics Climatic Operating temperature min. Operating temperature max. Additional condition temperature range Conformity Product standard Installation Cable	inserted, screwed, Shaking protection -25 °C 85 °C depending on cable quality DIN EN 61076-2-101 (M12)
Mounting method Environmental characteristics Climatic Operating temperature min. Operating temperature max. Additional condition temperature range Conformity Product standard Installation Cable Cable identification	inserted, screwed, Shaking protection -25 °C 85 °C depending on cable quality DIN EN 61076-2-101 (M12) 330
Mounting method Environmental characteristics Climatic Operating temperature min. Operating temperature max. Additional condition temperature range Conformity Product standard Installation Cable Cable identification Jacket Color	inserted, screwed, Shaking protection -25 °C 85 °C depending on cable quality DIN EN 61076-2-101 (M12) 330 gray
Mounting method Environmental characteristics Climatic Operating temperature min. Operating temperature max. Additional condition temperature range Conformity Product standard Installation Cable Cable identification Jacket Color Amount stranding	inserted, screwed, Shaking protection -25 °C 85 °C depending on cable quality DIN EN 61076-2-101 (M12) 330 gray 1
Mounting method Environmental characteristics Climatic Operating temperature min. Operating temperature max. Additional condition temperature range Conformity Product standard Installation Cable Cable identification Jacket Color Amount stranding Stranding	inserted, screwed, Shaking protection -25 °C 85 °C depending on cable quality DIN EN 61076-2-101 (M12) 330 gray
Mounting method Environmental characteristics Climatic Operating temperature min. Operating temperature max. Additional condition temperature range Conformity Product standard Installation Cable Cable identification Jacket Color Amount stranding Stranding Stranding factor min.	inserted, screwed, Shaking protection -25 °C 85 °C depending on cable quality DIN EN 61076-2-101 (M12) 330 gray 1 4 wires twisted 74 mm
Mounting method Environmental characteristics Climatic Operating temperature min. Operating temperature max. Additional condition temperature range Conformity Product standard Installation Cable Cable identification Jacket Color Amount stranding Stranding	inserted, screwed, Shaking protection -25 °C 85 °C depending on cable quality DIN EN 61076-2-101 (M12) 330 gray 1 4 wires twisted

The information in this Product-PDF has been compiled with the utmost care. Liability for the correctness completeness and topicality of the information is restricted to gross negligence. Version: 2024-04-25

Murrelektronik A.S. | Christian August Thorings vei 7 | 4033 Stavanger | Fon +47 32 1790-80 | Fax +47 32 1790-90 | shop@murrelektronik.no | shop.murrelektronik.no



Cable shielding (coverage)	85 %
Banding	Fleece, Foil
wire arrangement	brown, black, blue, white
Cable weigth	53,9 g/m
Material jacket	PVC
Shore hardness jacket	85 Shore A
Freedom from ingredients (jacket)	lead-free, cadmium-free, CFC-free
Outer-diameter (jacket)	5,9 mm
Tolerance outer diameter (sheath)	±5%
Material wire insulation	PVC
Amount wires	4
Outer diameter insulation	1,4 mm
Outer diameter tolerance core insulation	±5%
Shore hardness wire insulation	85 Shore A
Ingredient freeness wire insulation	lead-free, cadmium-free, CFC-free
Amount strands (wire)	42
Diameter of single wires	0,1 mm
Conductor crosssection (wire)	0,34 mm ²
Material conductor wire	Stranded copper wire, bare
Conductor type (wire)	strand class 6
Current load capacity (standard)	to DIN VDE 0298-4
Current load capacity min. wire	4,8 A
Electrical resistance line constant wire	57 Ω/km @ 20 °C
Max. rated voltage power (conductor - ground)	300 V
Max. rated voltage power (conductor - conductor)	500 V
AC withstand voltage power (wire - shield)	1,5 kV @ 60 s
Power frequency withstand voltage power (wire - jacket)	1,5 kV @ 60 s
AC withstand voltage power (wire - wire)	1,5 kV @ 60 s
Min. operating temperature (static)	-30 °C
Max. operating temperature (fixed)	0° 08
Operating temperature min. (dynamic)	-5 °C
Operating temperature max. (dynamic)	70 °C
Flame resistance	UL 1581 § 1100 FT2 IEC 60332-2-2 UL 1581 § 1090
chemical resistance	Good, application-related testing
Gasoline resistance	Good, application-related testing
Oil resistance	Good, application-related testing DIN EN 60811-404
Bending radius (fixed)	5 x Outer diameter
Bending radius (dynamic)	15 x Outer diameter

The information in this Product-PDF has been compiled with the utmost care. Liability for the correctness completeness and topicality of the information is restricted to gross negligence. Version: 2024-04-25

Murrelektronik A.S. | Christian August Thorings vei 7 | 4033 Stavanger | Fon +47 32 1790-80 | Fax +47 32 1790-90 | shop@murrelektronik.no | shop.murrelektronik.no