

## M12 female 0° A-cod. with cable LED

PVC 4x0.34 gy UL/CSA 20m

Female straight M12, 4-pole

2× LED (PNP)

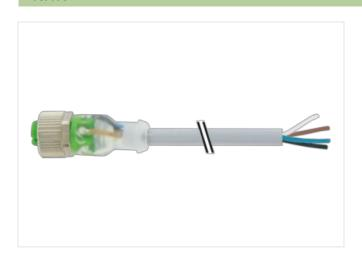
Art-No. 7005 - M12 Lite - (plastic hexagonal screw) on request

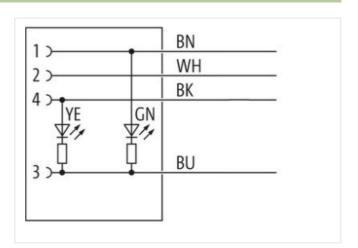
Plastic housings with good resistance against chemicals and oils.

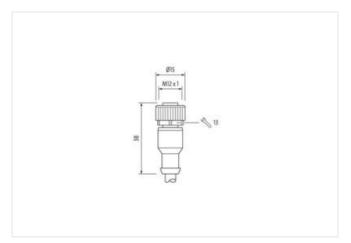
The resistance to aggressive media should be individually tested for your application. Further details on request. Further cable lengths on request.

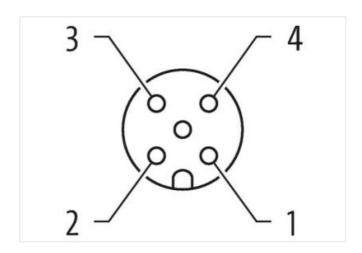
## **Link to Product**

## Illustration









Product may differ from Image











Cable length

20 m

Side 1

Tightening torque

0,6 Nm

The information in this Product-PDF has been compiled with the utmost care.

Liability for the correctness completeness and topicality of the information is restricted to gross negligence. Version: 2024-05-18



stay connected

| Mounting method                           | inserted, screwed   |
|---|---|
| Family construction form                  | M12   |
| Thread                                    | M12 x 1   |
| suitable for corrugated tube (internal Ø) | 10 mm   |
| Coding                                    | A   |
| Material                                  | PUR   |
| Width across flats                        | SW13  |
| Degree of protection (EN IEC 60529)       | IP65, IP66K, IP67   |
| Commercial data                           |   |
| ECLASS-6.0                                | 27279218  |
| ECLASS-7.0                                | 27279218  |
| ECLASS-8.0                                | 27279218  |
| ECLASS-9.0                                | 27060311  |
| ECLASS-10.1                               | 27060311  |
| ECLASS-11.1                               | 27060311  |
| ECLASS-12.0                               | 27060311  |
| ETIM-5.0                                  | EC001855  |
| customs tariff number                     | 85444290  |
| GTIN                                      | 4048879437523   |
| Packaging unit                            | 1   |
| Electrical data   Supply                  |   |
| Operating voltage DC                      | 24 V  |
| Operating voltage DC min.                 | 18 V  |
| Operating voltage DC max.                 | 30 V  |
| Operating voltage DC max. (UL-listed)     | 30 V  |
| Current operating per contact max.        | 4 A   |
| Installation   Connection                 |   |
|   | MAO. A  |
| Mounting set                              | M12 x 1   |
| Device protection   Electrical            |   |
| Pollution Degree                          | 3   |
| Rated surge voltage                       | 0,8 kV  |
| Material group (IEC 60664-1)              |   |
| Mechanical data   Material data           |   |
| Coating locking                           | Nickeled  |
| Coating of fitting                        | nickel plated   |
| Locking material                          | Zinc die-casting  |
| Material screw connection                 | Zinc die-casting  |
| Mechanical data   Mounting data           |   |
| Mounting method                           | inserted, screwed, Shaking protection   |
| Environmental characteristics   Climatic  | · ·   |
|   |   |
| Operating temperature min.                | -25 °C  |
| Operating temperature max.                | 85 °C   |
| Additional condition temperature range    | depending on cable quality  |
| Important installation notes              |   |
| Note on strain relief                     | Protect the connectors by suitable measures from mechanical loads, e.g. by the usage of cable ties.   |
| Note on bending radius                    | <b>Attention:</b> Observe the permissible bending radii when laying cables, as the IP protection class can be endangered by excessive bending forces. |
| Conformity                                |   |
| Product standard                          | DIN EN 61076-2-101 (M12)  |
| i roddot staridard                        | 5.1. E. (10.10.10 E 10.1 (10.11.2)  |

The information in this Product-PDF has been compiled with the utmost care. Liability for the correctness completeness and topicality of the information is restricted to gross negligence. Version: 2024-05-18



| Cable identification                              | 214   |
|---|---|
| Cable Type  | 1   |
| Jacket Color                                      | gray  |
| Type of Certificate                               | cURus   |
| Amount stranding                                  | 1   |
| Stranding   | 4 wires twisted                                     |
| wire arrangement                                  | brown, black, blue, white                           |
| Cable weigth                                      | 40,7 g/m  |
| Material jacket                                   | PVC   |
| Shore hardness jacket                             | 85 ± 5 Shore A                                      |
| Freedom from ingredients (jacket)                 | lead-free, cadmium-free, CFC-free, silicone-free    |
| Outer-diameter (jacket)                           | 5 mm  |
| Tolerance outer diameter (sheath)                 | ±5%   |
| Material wire insulation                          | PVC   |
| Amount wires                                      | 4   |
| Outer diameter insulation                         | 1,25 mm   |
| Outer diameter tolerance core insulation          | ±5%   |
| Shore hardness wire insulation                    | 45 ± 5 Shore D                                      |
| Material properties wire insulation               | good machinability                                  |
| Ingredient freeness wire insulation               | lead-free, cadmium-free, CFC-free, silicone-free    |
| Amount strands (wire)                             | 19  |
| Diameter of single wires                          | 0,15 mm   |
| Conductor crosssection (wire)                     | 0,34 mm <sup>2</sup>                                |
| Material conductor wire                           | Stranded copper wire, bare                          |
| Conductor type (wire)                             | Strand class 5                                      |
| Nominal voltage AC max.                           | 300 V   |
| Current load capacity (standard)                  | to DIN VDE 0298-4                                   |
| Current load capacity min. wire                   | 4,8 A   |
| Electrical resistance line constant wire          | 57 Ω/km @ 20 °C                                     |
| AC withstand voltage (wire - wire)                | 2 kV @ 60 s   |
| Power frequency withstand voltage (wire - jacket) | 2 kV @ 60 s   |
| Min. operating temperature (static)               | -30 °C  |
| Max. operating temperature (fixed)                | 80 °C   |
| Operating temperature min. (dynamic)              | -5 °C   |
| Operating temperature max. (dynamic)              | 0° ℃  |
| Flame resistance                                  | UL 1581 § 1100 FT2   IEC 60332-2-2   UL 1581 § 1090 |
| chemical resistance                               | Good, application-related testing                   |
| Gasoline resistance                               | Good, application-related testing                   |

Good, application-related testing | DIN EN 60811-404

Oil resistance

Bending radius (fixed)

Bending radius (dynamic)

5 x Outer diameter

10 x Outer diameter