

M12 female 0° A-cod. with cable 3LED

PVC 4x0.34 gy UL/CSA 10m

Female straight M12, 4-pole 3× LED (PNP)

Art-No. 7005 - M12 Lite - (plastic hexagonal screw) on request

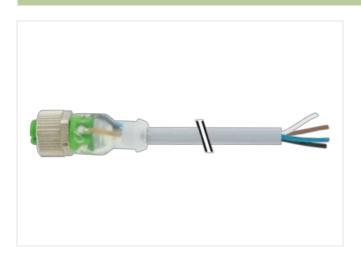
Plastic housings with good resistance against chemicals and oils.

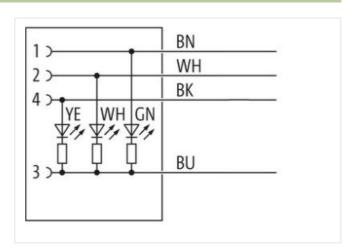
The resistance to aggressive media should be individually tested for your application. Further details on request.

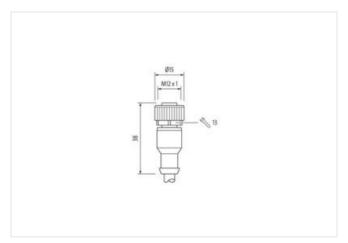
Further cable lengths on request.

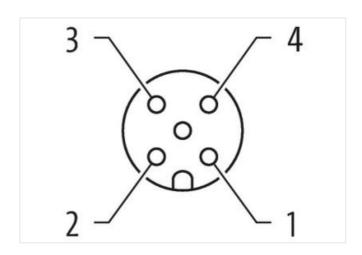
Link to Product

Illustration









Product may differ from Image











Cable length

10 m

Side 1

Tightening torque

0,6 Nm

The information in this Product-PDF has been compiled with the utmost care.

Liability for the correctness completeness and topicality of the information is restricted to gross negligence. Version: 2024-05-18



stay connected

Mounting method inserted, screwed Family construction form M12 Thread M12 x 1 Coding A Material PUR No. of poles 4 Width across flats SW13 Degree of protection (EN IEC 60529) IP65, IP66K, IP67 Commercial data ECLASS-6.0 27279218 ECLASS-7.0 27279218 ECLASS-9.0 27060311 ECLASS-9.0 27060311 ECLASS-10.1 27060311 ECLASS-12.0 27060311 ECLASS-12.0 27060311 ECLASS-12.0 27060311 ECLASS-12.0 27060311 ECLASS-12.0 27060311 ECIMB-0.0 EC010855 Customs tariff number 85444290 GTIN 4048879537865 Packaging unit 1 Electrical data Supply Operating voltage DC 24 V Operating voltage DC min. 18 V Operating voltage DC min. 18 V
Thread
A
Material PUR No. of poles 4 Width across flats SW13 Degree of protection (EN IEC 60529) IP65, IP66K, IP67 Commercial data ECLASS-6.0 27279218 ECLASS-7.0 27279218 ECLASS-8.0 27279218 ECLASS-9.0 27060311 ECLASS-10.1 27060311 ECLASS-11.1 27060311 ECLASS-12.0 27060311 ETIM-5.0 EC001855 customs tariff number 85444290 GTIN 4048879537665 Packaging unit 1 Electrical data Supply Operating voltage DC min. 18 V Operating voltage DC max. 30 V Current operating per contact max. 4 A Diagnostics Status incication LED Status incication LED green, white, yellow Installation Connection Mounting set M12 x 1 Device protection Electrical Additional condition protection degree
No. of poles
Width across flats SW13 Degree of protection (EN IEC 60529) IP65, IP66K, IP67 Commercial data ECLASS-6.0 27279218 ECLASS-7.0 27279218 ECLASS-8.0 27279218 ECLASS-8.0 2779218 ECLASS-9.0 27060311 ECLASS-10.1 27060311 ECLASS-11.1 27060311 ECLASS-11.1 27060311 ECLASS-12.0 27060311 ETIM-5.0 EC001855 Customs tariff number 85444290 GTIN 4048879537865 Packaging unit 1 Electrical data Supply Operating voltage DC 24 V Operating voltage DC max. 30 V Operating per contact max. 4 A Diagnostics Status indication LED green, white, yellow Installation Connection Mounting set M12 x 1 Device protection Electrical Additional condition protection degree inserted, screwed
Degree of protection (EN IEC 60529) IP65, IP66K, IP67
Commercial data
ECLASS-6.0 27279218 ECLASS-7.0 27279218 ECLASS-8.0 27279218 ECLASS-9.0 27060311 ECLASS-10.1 27060311 ECLASS-11.1 27060311 ECLASS-11.1 27060311 ECLASS-12.0 27060311 ETIM-5.0 EC001855 customs tariff number 85444290 GTIN 4048879537865 Packaging unit 1 Electrical data Supply Operating voltage DC 24 V Operating voltage DC max. 30 V Current operating per contact max. 4 A Diagnostics Status indication LED green, white, yellow Installation Connection Mounting set M12 x 1 Device protection Electrical Additional condition protection degree inserted, screwed
ECLASS-7.0 27279218 ECLASS-8.0 27279218 ECLASS-9.0 27060311 ECLASS-10.1 27060311 ECLASS-11.1 27060311 ECLASS-12.0 27060311 ETIM-5.0 EC001855 customs tariff number 85444290 GTIN 4048879537865 Packaging unit 1 Electrical data Supply Operating voltage DC 24 V Operating voltage DC min. 18 V Operating voltage DC max. 30 V Current operating per contact max. 4 A Diagnostics Status indication LED green, white, yellow Installation Connection Mounting set M12 x 1 Device protection Electrical Additional condition protection degree inserted, screwed
ECLASS-8.0 27279218 ECLASS-9.0 27060311 ECLASS-10.1 27060311 ECLASS-11.1 27060311 ECLASS-12.0 27060311 ETIM-5.0 EC001855 customs tariff number 85444290 GTIN 4048879537865 Packaging unit 1 Electrical data Supply Operating voltage DC 24 V Operating voltage DC min. 18 V Operating voltage DC max. 30 V Current operating per contact max. 4 A Diagnostics Status indication LED Status indication Connection Mounting set M12 x 1 Device protection Electrical Additional condition protection degree inserted, screwed
ECLASS-9.0 27060311 ECLASS-10.1 27060311 ECLASS-11.1 27060311 ECLASS-12.0 27060311 ETIM-5.0 EC001855 customs tariff number 85444290 GTIN 4048879537865 Packaging unit 1 Electrical data Supply Operating voltage DC 24 V Operating voltage DC max. 30 V Current operating per contact max. 4 A Diagnostics Status indication LED green, white, yellow Installation Connection Mounting set M12 x 1 Device protection Electrical Additional condition protection degree inserted, screwed
ECLASS-10.1 27060311 ECLASS-11.1 27060311 ECLASS-12.0 27060311 ETIM-5.0 EC001855 customs tariff number 85444290 GTIN 4048879537865 Packaging unit 1 Electrical data Supply Operating voltage DC 24 V Operating voltage DC max. 30 V Current operating per contact max. 4 A Diagnostics Status indication LED green, white, yellow Installation Connection Mounting set M12 x 1 Device protection Electrical Additional condition protection degree inserted, screwed
ECLASS-11.1 27060311 ECLASS-12.0 27060311 ETIM-5.0 EC001855 customs tariff number 85444290 GTIN 4048879537865 Packaging unit 1 Electrical data Supply Operating voltage DC 24 V Operating voltage DC max. 18 V Operating voltage DC max. 30 V Current operating per contact max. 4 A Diagnostics Status indication LED Status indication Connection M12 x 1 Device protection Electrical Additional condition protection degree inserted, screwed
ECLASS-12.0 27060311 ETIM-5.0 EC001855 customs tariff number 85444290 GTIN 4048879537865 Packaging unit 1 Electrical data Supply Operating voltage DC 24 V Operating voltage DC max. 18 V Operating voltage DC max. 30 V Current operating per contact max. 4 A Diagnostics Status indication LED green, white, yellow Installation Connection Mounting set M12 x 1 Device protection Electrical Additional condition protection degree inserted, screwed
ETIM-5.0 EC001855 customs tariff number 85444290 GTIN 4048879537865 Packaging unit 1 Electrical data Supply Operating voltage DC 24 V Operating voltage DC min. 18 V Operating voltage DC max. 30 V Current operating per contact max. 4 A Diagnostics Status indication LED green, white, yellow Installation Connection Mounting set M12 x 1 Device protection Electrical Additional condition protection degree inserted, screwed
Customs tariff number 85444290 GTIN 4048879537865 Packaging unit 1 Electrical data Supply Operating voltage DC 24 V Operating voltage DC min. 18 V Operating voltage DC max. 30 V Current operating per contact max. 4 A Diagnostics Status indication LED green, white, yellow Installation Connection Mounting set M12 x 1 Device protection Electrical Additional condition protection degree inserted, screwed
GTIN 4048879537865 Packaging unit 1 Electrical data Supply Operating voltage DC 24 V Operating voltage DC min. 18 V Operating voltage DC max. 30 V Current operating per contact max. 4 A Diagnostics Status indication LED green, white, yellow Installation Connection Mounting set M12 x 1 Device protection Electrical Additional condition protection degree inserted, screwed
Packaging unit Electrical data Supply
Electrical data Supply Operating voltage DC 24 V Operating voltage DC min. 18 V Operating voltage DC max. 30 V Current operating per contact max. 4 A Diagnostics Status indication LED green, white, yellow Installation Connection Mounting set M12 x 1 Device protection Electrical Additional condition protection degree inserted, screwed
Operating voltage DC 24 V Operating voltage DC min. 18 V Operating voltage DC max. 30 V Current operating per contact max. 4 A Diagnostics Status indication LED green, white, yellow Installation Connection Mounting set M12 x 1 Device protection Electrical Additional condition protection degree inserted, screwed
Operating voltage DC min. Operating voltage DC max. 30 V Current operating per contact max. 4 A Diagnostics Status indication LED green, white, yellow Installation Connection Mounting set M12 x 1 Device protection Electrical Additional condition protection degree inserted, screwed
Operating voltage DC max. 30 V Current operating per contact max. 4 A Diagnostics Status indication LED green, white, yellow Installation Connection Mounting set M12 x 1 Device protection Electrical Additional condition protection degree inserted, screwed
Current operating per contact max. 4 A Diagnostics Status indication LED green, white, yellow Installation Connection Mounting set M12 x 1 Device protection Electrical Additional condition protection degree inserted, screwed
Diagnostics Status indication LED green, white, yellow Installation Connection Mounting set M12 x 1 Device protection Electrical Additional condition protection degree inserted, screwed
Status indication LED green, white, yellow Installation Connection Mounting set M12 x 1 Device protection Electrical Additional condition protection degree inserted, screwed
Installation Connection Mounting set M12 x 1 Device protection Electrical Additional condition protection degree inserted, screwed
Mounting set M12 x 1 Device protection Electrical Additional condition protection degree inserted, screwed
Device protection Electrical Additional condition protection degree inserted, screwed
Additional condition protection degree inserted, screwed
D. W. D.
Pollution Degree 3
Rated surge voltage 0,8 kV
Material group (IEC 60664-1)
Mechanical data Material data
Coating locking Nickeled
Coating of fitting nickel plated
Locking material Zinc die-casting
Material screw connection Zinc die-casting
Mechanical data Mounting data
Mounting method inserted, screwed, Shaking protection
Environmental characteristics Climatic
Operating temperature min25 °C
Operating temperature max. 85 °C
Additional condition temperature range depending on cable quality
Important installation notes
Note on strain relief Protect the connectors by suitable measures from mechanical loads, e.g. by the usage of cable ties.
Note on bending radius Attention: Observe the permissible bending radii when laying cables, as the IP protection class can be endangered by excessive bending forces.
Conformity
Product standard DIN EN 61076-2-101 (M12)

The information in this Product-PDF has been compiled with the utmost care. Liability for the correctness completeness and topicality of the information is restricted to gross negligence. Version: 2024-05-18



stay connected

Installation Cable	
Cable identification	214
Cable Type	1
Jacket Color	gray
Type of Certificate	cURus
Amount stranding	1
Stranding	4 wires twisted
wire arrangement	brown, black, blue, white
Cable weigth	40,7 g/m
Material jacket	PVC
Shore hardness jacket	85 ± 5 Shore A
Freedom from ingredients (jacket)	lead-free, cadmium-free, CFC-free, silicone-free
Outer-diameter (jacket)	5 mm
Tolerance outer diameter (sheath)	±5%
Material wire insulation	PVC
Amount wires	4
Outer diameter insulation	1,25 mm
Outer diameter tolerance core insulation	±5%
Shore hardness wire insulation	45 ± 5 Shore D
Material properties wire insulation	good machinability
Ingredient freeness wire insulation	lead-free, cadmium-free, CFC-free, silicone-free
Amount strands (wire)	19
Diameter of single wires	0,15 mm
Conductor crosssection (wire)	0,34 mm²
Material conductor wire	Stranded copper wire, bare
Conductor type (wire)	Strand class 5
Nominal voltage AC max.	300 V
Current load capacity (standard)	to DIN VDE 0298-4
Current load capacity min. wire	4,8 A
Electrical resistance line constant wire	57 Ω/km @ 20 °C
AC withstand voltage (wire - wire)	2 kV @ 60 s
Power frequency withstand voltage (wire - jacket)	2 kV @ 60 s
Min. operating temperature (static)	-30 °C
Max. operating temperature (fixed)	80 °C
Operating temperature min. (dynamic)	-5 °C
Operating temperature max. (dynamic)	80 °C
Flame resistance	UL 1581 § 1100 FT2 IEC 60332-2-2 UL 1581 § 1090
chemical resistance	Good, application-related testing
Gasoline resistance	Good, application-related testing
Oil resistance	Good, application-related testing DIN EN 60811-404
Bending radius (fixed)	5 x Outer diameter