

M8 male 0° / M8 female 0° A-cod.

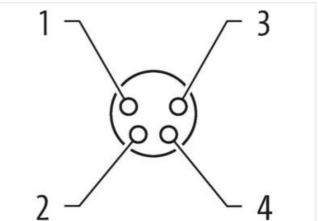
PVC 4x0.25 ye UL/CSA 3m

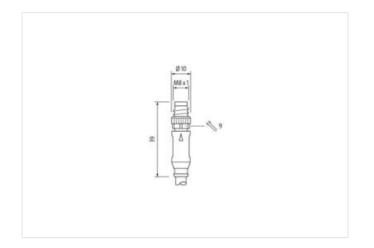
Male straight – female straight M8 – M8, 4-pole Art-No. 7005 - M8 Lite - (plastic hexagonal screw) on request Plastic housings with good resistance against chemicals and oils. The resistance to aggressive media should be individually tested for your application. Further details on request. Further cable lengths on request.

Link to Product

Illustration



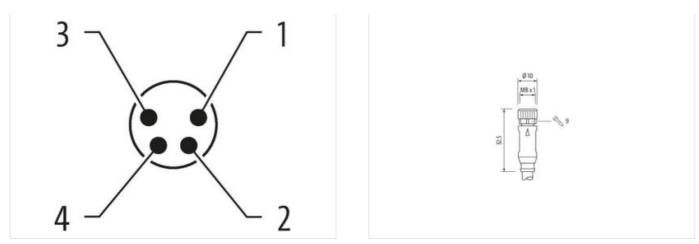






The information in this Product-PDF has been compiled with the utmost care. Liability for the correctness completeness and topicality of the information is restricted to gross negligence. Version: 2024-06-26





Product may differ from Image



Cable length	3 m
Side 1	
Tightening torque	0,4 Nm
Mounting method	inserted, screwed
Coating contact	gold plated
Family construction form	M8
Thread	M8 x 1
suitable for corrugated tube (internal $Ø$)	6,5 mm
Material contact	Copper alloy
No. of poles	4
Width across flats	SW9
Side 2	
Tightening torque	0,4 Nm
Mounting method	inserted, screwed
Coating contact	gold plated
Family construction form	M8
Thread	M8 x 1
Material contact	Copper alloy
No. of poles	4
Commercial data	
ECLASS-6.0	27279218
ECLASS-6.1	27279218
ECLASS-7.0	27279218
ECLASS-8.0	27279218
ECLASS-9.0	27060311
ECLASS-10.1	27060311
ECLASS-11.1	27060311
ECLASS-12.0	27060311
ETIM-5.0	EC001855
customs tariff number	85444290
GTIN	4065909063378
Packaging unit	1
Electrical data Supply	

The information in this Product-PDF has been compiled with the utmost care. Liability for the correctness completeness and topicality of the information is restricted to gross negligence. Version: 2024-06-26



Operating voltage AC max.60 VOperating voltage AC PUL Isleed)30 VOperating voltage AC PUL Isleed)30 VOperating voltage AC PUL Isleed)30 VDeprating voltage AC PUL Isleed)30 VDeprating por contact max.4 ADigeration CDDnoDevice protection I ElectricalVDevice protection I ElectricalVDevice protection I ElectricalNoDevice protection I ElectricalServeredPollation Degree3Radional condition protection degree3Radional condition protection degree3Radional condition protection degree3Radional condition protection degree1Material protection degree3Radional condition protection degree1Material protection degree1Rechanical data I MaterialNockedMaterial protection degreeNockedMaterial protection dataPURLocking protection data20 no discatege condition protectionEnvironmental characteristics I ClimaticVDeviating temporature min.25 noOperating temporature max.85 noAddional condition notesVProtect te conduct not by subtolio measures from mechanical loads, e.g. by the usage of cable size.Addional condition notesVProtect teachedDIVEN 61076-2-114 (MS)Protect teached0140Cable degree94/70Addional condition notesVCStread dater from temporature data dation	0	
Operating voltage AC (LL-idend) 30 V Operating voltage BC (UL-idend) 30 V Contrart operating voltage BC (UL-idend) 30 V Diagnostice Status indication LED no Device protection [Electrical Person operating voltage AC A Additional candition protection degree inserted, screwed Additional candition protection degree inserted, screwed Parliad Status indication (ED SoSt) 1 No No Metrial group (EC SoSt-1) 1 No No Metrial group (EC SoSt-1) 1 No No Metrial group (EC SoSt-1) 1 No No Metrial provide (EC SoSt-1) 1 No No Metrial provide (EC SoSt-1) 1 No No Metrial provide (EC SoSt-1) 1 No No Metrial gravide (EC SoSt-1) 1 No No Metrial provide (EC SoSt-1) 1 No No Metrial provide (EC SoSt-1) 2 No No Mouting metrial nelicitin motion Sort No <td< td=""><td></td><td></td></td<>		
Operating vortage DC (UL-island) 30 V Current operating per contact max. 4 A Diagnostics Balance Status Status infocation LED no Device protoction (EN IEC 60529) 1P65, IP67, IP68, IP66K Additional condition protection degree inserted, screwed Publish Degree 3 Roted surge voltage 1,5 kV Material proje (EC 6064-1) 1 Machanical data Cassing looking Material posing Nickeled Material posing Nickeled Material posing Nickeled Material posing inserted, screwed, Shaking protection Environmental characteristics (Climatic Constraint generative max. Operating temperature max. 45 °C Additional concetes Heriotic the comuclors by suitable measures from mechanical loads. o.g. by the usage of cable likes. Note on brending radius Attention: Coserve the promisible brending radii when hying cables, as in b lP protocion class can b ending radiu </td <td></td> <td></td>		
Ourrent operating per contact max. 4 A Diagnostics Status indication LED no Degree of protection Electrical Degree of protection (EN IEC 00528) IP65, IP67, IP68, IP60K Additional condition protection degree 1 Material group (IEC 0064-1) I Material quarkation FRM Material quarkation PUR Costing notacing PUR Costing notacing PUR Costing notacing PUR Costing notacing Portacing temperature nax. BS 7C Costing notacing Additional condition temperature nax. BS 7C Additind transition temperature nax. BS		
Disponetics Service protection (FM EC 6038) Device protection (FM EC 6038) IP65, IP67, IP68, IP66K Additional condition protection degree inserted, screwed Disponet protection degree inserted, screwed Rated surge voltage isserted, screwed Rated surge voltage isserted, screwed Material group (IEC 6068-1) i Coding locking Nickoled Material group (IEC 6068-1) i Coding locking Nickoled Material gasist FK4 Material gasist FK4 Morting material Zin c die casting Operating temperature max. Zin C die connections by suitable measures from mechanical lotade, a, a, by the usage of cable files. Note on strin relef Protect the connectors by suitable measures from mechanical lotade, a, a, by the usage of cable files. Note on strin relef Noren, black, blau, while Catomaty Sintaffago		
Basics indication LED no Device protection [Electrics] IPS6, IPS7, IPS8, IPS6K Degree of protection (EN IEC 60252) IPS6, IPS7, IPS8, IPS6K Additional condition protection degree 3 Barel surge voltage of the second o		4 A
Device protection Electrical Degree of protection (EN EC 00529) IP65, IP67, IP68, IP60K Additional condition protection degree 3 Pollution Degree 3 Rated surge voltage 1,5 kV Material group (EC 6068-1) I Material protection (EN EC 6068-1) Nickeled Material group (EC 6068-1) Zino dio casiling Mechanical data (Mouting data Vickeled Material group (EC 6068-1) Zino dio casiling Mechanical data (Mouting data Vickeled Material group (EC 6068-1) Zino dio casiling protection Depretating temperature min. 25 °C Operating temperature min. 25 °C Operating temperature min. 25 °C Operating temperature max 88 °C Additional condition temperature max 88 °C Additional condition temperature max 88 °C Note on stain reliaf <td< td=""><td>Diagnostics</td><td></td></td<>	Diagnostics	
Degree of protection (EN IEC 60529) IP85, IP67, IP68, IP66K Additional condition protection degree inserted, screwed Additional condition protection degree inserted, screwed Rated aurge voltage 1, SkV Material goup (IEC 60664-1) I Mechanical datal Material datal Exclamation data Conting locking PUR Material gasket FKM Material gasket Conting conting Wethanical datal Material datal Zinc die casting Worting material Zinc die casting Mounting mathod Inserted, screwed, Shaking protection Containg loching temperature min. 25 °C Operating temperature max. 85 °C Additional condition comperature max. 85 °C Addition conditication colless, sub pres	Status indication LED	no
Additional condition protection degree inserted, screwed Pollution Degree 3 Rated surge voltage 1.5 kV Material group (EC 60664-1) 1 Mechanical datal Material data Conding locking Coating locking Nickaled Material housing PUR Locking material Zne die-casting Mechanical datal Mounting data Codie-casting Mechanical datal Mounting data Inserted, screwed. Shaking protection Environmental characteristics [Climatic Operating temperature min. Operating temperature min. -25 °C Operating temperature max. 85 °C Additional condition noteporature range depending on cable quality Important installation notes Note on strain relief Note on strain relief Protect the connectors by suitable measures from mechanical loads, e.g. by the usage of cable lies. Additional Codie Attentrice: Cleare while Device strain relief Protect the connectors by suitable measures from mechanical loads, e.g. by the usage of cable lies. Note on strain relief Protect strain flow Device stranded Dis No 1076-2-114 (M8)	Device protection Electrical	
Pallution Degree 3 Rated surge voltage 1.5 kV Material group (E 60684-1) 1 Mechanical data Material data Coating (Dek 60684-1) Coating (Doking) Nickeled Material paskt FVM Paskt Strange Gasking protection Departing temperature max. 85*C Additional condition temperature range depending on cable quality Inpartin tratellation notes Attention: Observe the permissible bending radii when laying cables, as the IP protection class can be endargered by	Degree of protection (EN IEC 60529)	IP65, IP67, IP68, IP66K
Reted surge voltage 1,5 kV Material group (IEC 60564-1) 1 Mechanical data [Material data Coating locking Nickeled Cating locking Nickeled Material spaket FKM Material spaket FKM Material spaket FKM Cocking method Inserted, screwed, Shaking protection Mounting method Inserted, screwed, Shaking protection Environmental characteristics [Climatic Climatic 25 °C Operating temperature min. 25 °C Operating temperature max. 65 °C Additional condition temperature max. 65 °C Additional condition temperature max. 65 °C Additional condition temperature max. 65 °C Note on strain relief Protect the connectors by suitable measures from mechanical loads, e.g. by the usage of cable fies. Attention: Observe the permissible bending radii when laying cables, as the IP protection class can be endangeed by excessive bending forces. Contomity Product standard DIN EN 61076 2.114 (M8) Installation roles Installation roles View arrangement brown, black, blue, while Cable identification Gliw wires wristed Stranding 1 Strand	Additional condition protection degree	inserted, screwed
Material group (EC 6064-1) I Mechanical data Material data Kokaled Coating locking Nickaled Material gasket FKM Material gasket FKM Mechanical data Mounting data Zinc die-casting Mechanical data Mounting data Inserted, screwed, Shaking protection Environmental characteristics Climatic Operating temperature min. Operating temperature main. -25 °C Operating temperature max. B5 °C Additional condition temperature may depending on cable quality Important installation notes Note on stain relief Note on stain relief Protect the connectors by suitable measures from mechanical loads, e.g. by the usage of cable ties. Note on stain relief DIN EN 61076-2-114 (M8) Installation Cable Wire arrangement brown, black, blue, white Cable dentification Cable dentification 011 Cable dentification 011 Cable dentification 1 Stranding 4 vires twisted wire arrangement brown, black, blue, white Cable dentification<	Pollution Degree	3
Mechanical data Material data Coating locking Nickeled Material pasket FKM Material pasket FKM Material pasket Zinc die-casting Material housing PUR Locking material Zinc die-casting Mechanical data Mounting data isorted, screwed, Shaking protection Environmental characteristics Climatic Commonting temperature max. Operating temperature max. 85 °C Additional condition tomperature max. 85 °C Note on strain rollel Protect the connectors by suitable measures from mechanical loads, e.g. by the usage of cable ites. Note on strain rollel Attention: Observe the permissible bending radii when laying cables, as the IP protection class can be envingered by servesible bending radii when laying cables, as the IP protection class can be envingered by servesible bending radii when laying cables, as the IP protection class can be envingered by servesible bending radii when laying cables, as the IP protection class can be envingered by servesible bending radii when laying cables, e.g. by the usage of cable ites. Dire adianter faultation	Rated surge voltage	1,5 kV
Coating locking Nickeled Material pasket FKM Material housing PUR Locking material Zine die-casting Meterial housing Inserted, screwed, Shaking protection Environmental characteristics [Climatic Coperating temperature min. Qperating temperature min. 25 °C Operating temperature max. 85 °C Additional condition temperature may. depending on cable quality Important installation notes Note on stain relief Note on stain relief Protect the connectors by suitable measures from mechanical backs, e.g. by the usage of cable ites. Conformity Important installation Cobserve the permissible bending radii when laying cables, as the IP protection class can be endangered by excessive bending forces. Conformity Important Distallation Cable Product standard DIN EN 61076-2:114 (MS) Installation [Cable DIN EN 61076-2:114 (MS) Installation [Cable DIN EN 61076-2:114 (MS) Installation [Cable Goring DIN EN 61076-2:114 (MS) Installation [Cable Goring DIN EN 61076-2:114 (MS) Installation [Cable Goring DIN EN 61076-2:114 (MS) Ca	Material group (IEC 60664-1)	I
Material gasket FKM Material housing PUR Locking material Zinc de-casting Mechnical data Mounting data Inserted, screwed, Shaking protection Environmental characteristics Climatic Operating temperature max. Operating temperature max. 85 °C Additional condition temperature may. depending on cable quality Important installation notes Note on strain relief Note on strain relief Protect the connectors by suitable measures from mechanical loads, e.g. by the usage of cable ties. Contormity Attention: Observe the permissible bending radii when laying cables, as the IP protection class can be endangered by excessive bending forces. Cable or bending radius Attention: Observe the permissible bending radii when laying cables, as the IP protection class can be endangered by excessive bending forces. Contormity Product standard DIN EN 61076-2:114 (M8) Installation [Cable Verony, black, blue, white Cable Type 1 Jacket Color yellow Type of certificate CURus Amount stranding 1 Stranding 4 wires twisted wire arrangement brown, black	Mechanical data Material data	
Material gasket FKM Material housing PUR Locking material Zinc de-casting Mechanical data Mounting data Inserted, screwed, Shaking protection Environmental characteristics Climatic Operating temperature max. Operating temperature max. 85 °C Additional condition temperature may. depending on cable quality Important installation notes Protect the connectors by suitable measures from mechanical loads, e.g. by the usage of cable ties. Note on strain relief Protect the connectors by suitable measures from mechanical loads, e.g. by the usage of cable ties. Contormity Product standard DIN EN 61076-2:114 (M8) Installation Cable We excessive bending tracil when laying cables, as the IP protection class can be endangered by excessive bending torces. Cable rope 1 Jacket Color 11 Cable forp 1 Jacket Color yellow Type of certificate cURus Amount stranding 1 Stranding 4 wires twisted wire arrangement brown, black, blue, white Cable ropei 5 rds rdm	Coating locking	Nickeled
Material housing PUR Locking material Zinc die-casting Mechanical data Mounting method inserted, screwed, Shaking protection Environmental characteristics Climatic Coperating temperature max. 85 °C Operating temperature max. 85 °C Additional condition temperature range depending on cable equality Important installation notes Important installation notes Important installation notes Note on strain relief Protect the connectors by suitable measures from mechanical loads, e.g. by the usage of cable ties. Note on strain relief Protect the connectors by suitable measures from mechanical loads, e.g. by the usage of cable ties. Note on strain relief Protect the connectors by suitable measures from mechanical loads, e.g. by the usage of cable ties. Note on strain relief Protect the connectors by suitable measures from mechanical loads, e.g. by the usage of cable ties. Note on strain relief DIN EN 61076 2-114 (M8) Installion (Cable DIN EN 61076 2-114 (M8) Installion (Cable DIN Wrier arrangement brown, black, blue, white Cable (Arritication 011 Cable Type Clifticate Color yellow<		
Locking material Zinc die-casting Mouting method inserted, screwed, Shaking protection Environmental characteristics Climatic Coperating temperature min. -25 ° C Operating temperature min. 68 ° C Additional condition temperature may. 68 ° C Additional condition temperature may. 68 ° C Additional condition temperature may. 68 ° C Additional condition temperature may. 68 ° C Additional condition temperature may. 68 ° C Additional condition temperature may. 68 ° C Additional condition temperature may. 68 ° C Note on strain relief Protect the connectors by suitable measures from mechanical loads, e.g. by the usage of cable ties. Attention: Observe the permissible bending radii when laying cables, as the IP protection class can be endangered by excessive bending forces. Conformity Installation (Cable Installation (Cable Installation (Cable wire arrangement brown, black, blue, white Installation (Cable Installation (Cable (Color) yellow Type of Certificate cURus Amount stranding 1 Stranding Installation (Cable (Color) Yellow Type of Certificate cURus Col		
Mounting method inserted, screwed, Shaking protection Environmental characteristics Climatic Operating temperature min. -25 °C Operating temperature max. 85 °C Additional condition temperature range depending on cable quality Important installation notes Important installation notes Note on strain relief Protect the connectors by suitable measures from mechanical loads, e.g. by the usage of cable ties. Note on bending radius Attention: Observe the permissible bending radii when laying cables, as the IP protection class can be endangered by excessive bending forces. Conformity Product standard Product standard DIN EN 61076-2-114 (M8) Installation Cable uriny, black, blue, white Cable Type 1 Jacket Color yellow Type of Certificate cURus Amount stranding 1 Stranding 4 wires twisted wire arrangement brown, black, blue, white Cable Type 1 Gater type 1 Jacket Color yellow Type of Certificate cURus Amount stranding </td <td></td> <td>Zinc die-casting</td>		Zinc die-casting
Mounting method inserted, screwed, Shaking protection Environmental characteristics Climatic Operating temperature min. -25 °C Operating temperature max. 85 °C Additional condition temperature range depending on cable quality Important installation notes Important installation notes Note on strain relief Protect the connectors by suitable measures from mechanical loads, e.g. by the usage of cable ties. Note on bending radius Attention: Observe the permissible bending radii when laying cables, as the IP protection class can be endangered by excessive bending forces. Conformity Product standard Product standard DIN EN 61076-2-114 (M8) Installation Cable uriny, black, blue, white Cable Type 1 Jacket Color yellow Type of Certificate cURus Amount stranding 1 Stranding 4 wires twisted wire arrangement brown, black, blue, white Cable Type 1 Gater type 1 Jacket Color yellow Type of Certificate cURus Amount stranding </td <td>Mechanical data Mounting data</td> <td></td>	Mechanical data Mounting data	
Environmental characteristics Climatic Operating temperature min. -25 °C Operating temperature max. 85 °C Additional condition temperature range depending on cable quality Important installation notes Note on strain relief Note on strain relief Protect the connectors by suitable measures from mechanical loads, e.g. by the usage of cable ties. Note on bending radius Attention: Observe the permissible bending radii when laying cables, as the IP protection class can be endingered by excessive bending forces. Conformity Product standard Product standard DIN EN 61076-2-114 (M8) Installation Cable Universe and the standard vire arrangement brown, black, blue, white Cable Type 1 Jacket Color yellow Type of Cartificate cURus Amount stranding 1 Stranding 4 wires twisted wire arrangement brown, black, blue, white Cable Type 1 Jacket Color yellow Type of Cartificate cURus Afterial jacket Brown, black, blue, white Cable t		inserted, screwed. Shaking protection
Operating temperature min. -25 °C Operating temperature max. 85 °C Additional condition temperature may. depending on cable quality Important installation notes Protect the connectors by suitable measures from mechanical loads, e.g. by the usage of cable ties. Note on strain relief Protect the connectors by suitable measures from mechanical loads, e.g. by the usage of cable ties. Conformity Attention: Observe the permissible bending radii when laying cables, as the IP protection class can be endangered by excessive bending forces. Conformity Product standard DIN EN 61076-2-114 (M8) Installation Cable write arrangement brown, black, blue, white Cable identification 011 Cable identification Cable identification 011 Cable identification Type of Certificate cURus Amount stranding Amount stranding 1 Stranding 4 wires twisted wire arrangement brown, black, blue, white Cable weight 34,76 g/m Material jacket PVC Shore hardness jacket 85 ± 5 Shore A Freedom from ingredients (jacket) 4,8 mm Tolerance cutre diameter (sheath) 4 5 %	-	
Operating temperature max. 85 °C Additional condition temperature range depending on cable quality Important installation notes Protect the connectors by suitable measures from mechanical loads, e.g. by the usage of cable ties. Note on strain relief Protect the connectors by suitable measures from mechanical loads, e.g. by the usage of cable ties. Note on bending radius Attention: Observe the permissible bending radii when laying cables, as the IP protection class can be endangered by excessive bending forces. Conformity Product standard DIN EN 61076-2-114 (M8) Installation Cable wire arrangement brown, black, blue, white Cable for pp 1 Jacket Color yellow Type of Certificate cURus Amount stranding 1 Stranding 4 wires twisted wire arrangement brown, black, blue, white Cable weigth 34,76 g/m Material jacket PVC Stranding 1 Stranding Stranding Stranding Material jacket PVC Stranding Stranding Stranding Gable weigth 34,76 g/m Start S Shore A Stre S Shore A Stranding <		25 %
Additional condition temperature range depending on cable quality Important installation notes Protect the connectors by suitable measures from mechanical loads, e.g. by the usage of cable ties. Note on bending radius Attention: Observe the permissible bending radii when laying cables, as the IP protection class can be endangered by excessive bending forces. Conformity Product standard DIN EN 61076-2-114 (M8) Installation Cable wire arrangement brown, black, blue, white Cable Type 1 cable Type Jacket Color yellow yellow Type of Certificate cURus cURus Amount stranding 1 strate twisted wrire arrangement brown, black, blue, white cable type Cable Type 1 strate twisted strate Amount stranding 1 strate strate Attential jacket PVC strate strate Cable weight 34,76 g/m strate strate Material jacket PVC Store A strate strate Freedom from ingredients (jacket) lead-free, cadmium-free, CFC-free, silic		
Important installation notes Note on strain relief Protect the connectors by suitable measures from mechanical loads, e.g. by the usage of cable ties. Note on bending radius Attention: Observe the permissible bending radii when laying cables, as the IP protection class can be endangered by excessive bending forces. Conformity Product standard Product standard DIN EN 61076-2-114 (M8) Installation Cable wire arrangement brown, black, blue, white Cable Identification Cable Identification 011 Cable View Yelow Type of Certificate cJRus Amount stranding 1 Stranding 4 wires twisted wire arrangement brown, black, blue, white Cable weigth 34,76 g/m Material jacket PVC Shore hardness jacket		
Note on strain relief Protect the connectors by suitable measures from mechanical loads, e.g. by the usage of cable ties. Note on bending radius Attention: Observe the permissible bending radii when laying cables, as the IP protection class can be endangered by excessive bending forces. Conformity Product standard DIN EN 61076-2-114 (M8) Installation Cable wire arrangement brown, black, blue, white Cable identification 011 Cable identification Cable Identification 011 Cable identification Type Of Certificate cURus Attention: Observe the permissible bending radii when laying cables, as the IP protection class can be endangered by excessive bending forces. View arrangement brown, black, blue, white Cable identification 011 Cable identification 011 Cable identification Cable identification Type Of Certificate cURus Attention: Stranding 1 Stranding 4 wires twisted Wire arrangement brown, black, blue, white Cable weigth 34.76 g/m Material jacket PVC Shore hardness jacket 85 ± 5 Shore A Freedom from ingredients (jacket) Iead-free, cadmium-free, CFC-free, silicone-free<		
Note on bending radius Attention: Observe the permissible bending radii when laying cables, as the IP protection class can be endangered by excessive bending forces. Conformity Installation DIN EN 61076-2:114 (M8) Installation Cable wire arrangement brown, black, blue, white Cable identification 011 Cable identification 011 Cable Type 1 Jacket Color yellow Type of Certificate cURus Current Stranding 1 Stranding 4 wires twisted wite Cable wite Material jacket PVC Store hardness jacket 85 ± 5 Shore A Freedom from ingredients (jacket) lead-free, cadmium-free, CFC-free, silicone-free Outer-diameter (jacket) 4.8 mm Tolerance outer diameter (sheath) ± 5 % Material avire insulation PVC Amount wires 4 Outer diameter insulation PVC Amount wires 4 Cerces Cerces Cerces Store hardness wire insulation PVC Store hardness A Outer diameter tolerance core insulation 1.25 mm Store hardness A <td>Important installation notes</td> <td></td>	Important installation notes	
Note on behalting radius endangered by excessive bending forces. Conformity Product standard DIN EN 61076-2-114 (M8) Installation Cable wire arrangement brown, black, blue, white Cable fortigication 011 Cable Type 1 Jacket Color yellow Type of Certificate cURus Amount stranding 1 Stranding 4 wires twisted wire arrangement brown, black, blue, white Cable weigth 34,76 g/m Material jacket PVC Shore hardness jacket 85 ± 5 Shore A Freedom from ingredients (jacket) lead-free, cadmium-free, CFC-free, silicone-free Outer diameter (jacket) 4,8 mm Tolerance outer diameter (sheath) ± 5 % Material wire insulation PVC Amount wires 4 Outer diameter insulation 1,25 mm Outer diameter insulation 4.5 % Shore hardness wire insulation 45 ± 5 Shore D	Note on strain relief	
Product standardDIN EN 61076-2-114 (M8)Installation Cablewire arrangementbrown, black, blue, whiteCable identification011Cable Type1Jacket ColoryellowType of CertificatecURusAmount stranding1Stranding4 wires twistedwire arrangementbrown, black, blue, whiteCable weigth34,76 g/mMaterial jacketPVCShore hardness jacket85 ± 5 Shore AFreedom from ingredients (jacket)lead-free, cadmium-free, CFC-free, silicone-freeOuter-diameter (jacket)± 5 %Material vire insulationPVCAmount wires4Outer diameter insulation1,25 mmOuter diameter tolerance core insulation± 5 %Shore hardness wire insulation45 ± 5 Shore D	Note on bending radius	
Installation Cablewire arrangementbrown, black, blue, whiteCable identification011Cable Type1Jacket ColoryellowType of CertificatecURusAmount stranding1Stranding4 wires twistedwire arrangementbrown, black, blue, whiteCable weigth34,76 g/mMaterial jacketPVCShore hardness jacket85 ± 5 Shore AFreedom from ingredients (jacket)lead-free, cadmium-free, CFC-free, silicone-freeOuter-diameter (jacket)± 5 %Material wire insulationPVCAmount wires4Outer diameter (sheath)± 5 %Material to prove1,25 mmOuter diameter to lerance core insulation± 5 %Shore hardness wire insulation45 ± 5 Shore D	Conformity	
wire arrangementbrown, black, blue, whiteCable identification011Cable Type1Jacket ColoryellowType of CertificatecURusAmount stranding1Stranding4 wires twistedwire arrangementbrown, black, blue, whiteCable weigth34,76 g/mMaterial jacketPVCShore hardness jacket85 ± 5 Shore AFreedom from ingredients (jacket)lead-free, cadmium-free, CFC-free, silicone-freeOuter-diameter (jacket)4,8 mmTolerance outer diameter (sheath)± 5 %Material wire insulationPVCAmount wires4Outer diameter tolerance core insulation1,25 mmOuter diameter tolerance core insulation45 ± 5 Shore D	Product standard	DIN EN 61076-2-114 (M8)
Cable identification011Cable Type1Jacket ColoryellowType of CertificatecURusAmount stranding1Stranding4 wires twistedwire arrangementbrown, black, blue, whiteCable weigth34,76 g/mMaterial jacketPVCShore hardness jacket85 ± 5 Shore AFreedom from ingredients (jacket)lead-free, cadmium-free, CFC-free, silicone-freeOuter-diameter (jacket)4,8 mmTolerance outer diameter (sheath)± 5 %Material wire insulationPVCAmount wires4Outer diameter tolerance core insulation1,25 mmOuter diameter tolerance core insulation45 ± 5 Shore D	Installation Cable	
Cable identification011Cable Type1Jacket ColoryellowType of CertificatecURusAmount stranding1Stranding4 wires twistedwire arrangementbrown, black, blue, whiteCable weigth34,76 g/mMaterial jacketPVCShore hardness jacket85 ± 5 Shore AFreedom from ingredients (jacket)lead-free, cadmium-free, CFC-free, silicone-freeOuter-diameter (jacket)4,8 mmTolerance outer diameter (sheath)± 5 %Material wire insulationPVCAmount wires4Outer diameter tolerance core insulation1,25 mmOuter diameter tolerance core insulation± 5 %Shore hardness wire insulation45 ± 5 Shore D	wire arrangement	brown, black, blue, white
Jacket ColoryellowType of CertificatecURusAmount stranding1Stranding4 wires twistedwire arrangementbrown, black, blue, whiteCable weigth34,76 g/mMaterial jacketPVCShore hardness jacket85 ± 5 Shore AFreedom from ingredients (jacket)lead-free, cadmium-free, CFC-free, silicone-freeOuter-diameter (jacket)4,8 mmTolerance outer diameter (sheath)± 5 %Material wire insulationPVCAmount wires4Outer diameter tolerance core insulation1,25 mmOuter diameter tolerance core insulation45 ± 5 Shore D	-	011
Type of CertificatecURusAmount stranding1Stranding4 wires twistedwire arrangementbrown, black, blue, whiteCable weigth34,76 g/mMaterial jacketPVCShore hardness jacket85 ± 5 Shore AFreedom from ingredients (jacket)lead-free, cadmium-free, CFC-free, silicone-freeOuter-diameter (jacket)4.8 mmTolerance outer diameter (sheath)± 5 %Material wire insulationPVCAmount wires4Outer diameter insulation1,25 mmOuter diameter tolerance core insulation± 5 %Shore hardness wire insulation45 ± 5 Shore D	Cable Type	1
Amount stranding1Stranding4 wires twistedwire arrangementbrown, black, blue, whiteCable weigth34,76 g/mMaterial jacketPVCShore hardness jacket85 ± 5 Shore AFreedom from ingredients (jacket)lead-free, cadmium-free, CFC-free, silicone-freeOuter-diameter (jacket)4,8 mmTolerance outer diameter (sheath)± 5 %Material wire insulationPVCAmount wires4Outer diameter insulation1,25 mmOuter diameter tolerance core insulation± 5 %Shore hardness wire insulation45 ± 5 Shore D	Jacket Color	yellow
Stranding4 wires twistedwire arrangementbrown, black, blue, whiteCable weigth34,76 g/mMaterial jacketPVCShore hardness jacket85 ± 5 Shore AFreedom from ingredients (jacket)lead-free, cadmium-free, CFC-free, silicone-freeOuter-diameter (jacket)4,8 mmTolerance outer diameter (sheath)± 5 %Material wire insulationPVCAmount wires4Outer diameter insulation1,25 mmOuter diameter tolerance core insulation± 5 %Shore hardness wire insulation45 ± 5 Shore D	Type of Certificate	cURus
wire arrangementbrown, black, blue, whiteCable weigth34,76 g/mMaterial jacketPVCShore hardness jacket85 ± 5 Shore AFreedom from ingredients (jacket)lead-free, cadmium-free, CFC-free, silicone-freeOuter-diameter (jacket)4,8 mmTolerance outer diameter (sheath)± 5 %Material wire insulationPVCAmount wires4Outer diameter insulation1,25 mmOuter diameter tolerance core insulation± 5 %Shore hardness wire insulation45 ± 5 Shore D	Amount stranding	1
Cable weigth34,76 g/mMaterial jacketPVCShore hardness jacket85 ± 5 Shore AFreedom from ingredients (jacket)lead-free, cadmium-free, CFC-free, silicone-freeOuter-diameter (jacket)4,8 mmTolerance outer diameter (sheath)± 5 %Material wire insulationPVCAmount wires4Outer diameter insulation1,25 mmOuter diameter tolerance core insulation± 5 %Shore hardness wire insulation45 ± 5 Shore D	Stranding	4 wires twisted
Material jacketPVCShore hardness jacket85 ± 5 Shore AFreedom from ingredients (jacket)lead-free, cadmium-free, CFC-free, silicone-freeOuter-diameter (jacket)4,8 mmTolerance outer diameter (sheath)± 5 %Material wire insulationPVCAmount wires4Outer diameter insulation1,25 mmOuter diameter tolerance core insulation± 5 %Shore hardness wire insulation45 ± 5 Shore D	wire arrangement	brown, black, blue, white
Shore hardness jacket85 ± 5 Shore AFreedom from ingredients (jacket)lead-free, cadmium-free, CFC-free, silicone-freeOuter-diameter (jacket)4,8 mmTolerance outer diameter (sheath)± 5 %Material wire insulationPVCAmount wires4Outer diameter insulation1,25 mmOuter diameter tolerance core insulation± 5 %Shore hardness wire insulation45 ± 5 Shore D	Cable weigth	34,76 g/m
Freedom from ingredients (jacket)lead-free, cadmium-free, CFC-free, silicone-freeOuter-diameter (jacket)4,8 mmTolerance outer diameter (sheath)± 5 %Material wire insulationPVCAmount wires4Outer diameter insulation1,25 mmOuter diameter tolerance core insulation± 5 %Shore hardness wire insulation45 ± 5 Shore D	Material jacket	PVC
Outer-diameter (jacket)4,8 mmTolerance outer diameter (sheath)± 5 %Material wire insulationPVCAmount wires4Outer diameter insulation1,25 mmOuter diameter tolerance core insulation± 5 %Shore hardness wire insulation45 ± 5 Shore D	Shore hardness jacket	85 ± 5 Shore A
Tolerance outer diameter (sheath) ± 5 % Material wire insulation PVC Amount wires 4 Outer diameter insulation 1,25 mm Outer diameter tolerance core insulation ± 5 % Shore hardness wire insulation 45 ± 5 Shore D	Freedom from ingredients (jacket)	lead-free, cadmium-free, CFC-free, silicone-free
Material wire insulation PVC Amount wires 4 Outer diameter insulation 1,25 mm Outer diameter tolerance core insulation ± 5 % Shore hardness wire insulation 45 ± 5 Shore D	Outer-diameter (jacket)	4,8 mm
Amount wires4Outer diameter insulation1,25 mmOuter diameter tolerance core insulation± 5 %Shore hardness wire insulation45 ± 5 Shore D	Tolerance outer diameter (sheath)	± 5 %
Outer diameter insulation1,25 mmOuter diameter tolerance core insulation± 5 %Shore hardness wire insulation45 ± 5 Shore D	Material wire insulation	PVC
Outer diameter tolerance core insulation ± 5 % Shore hardness wire insulation 45 ± 5 Shore D	Amount wires	4
Shore hardness wire insulation 45 ± 5 Shore D	Outer diameter insulation	1,25 mm
	Outer diameter tolerance core insulation	±5%
Material properties wire insulation good machinability	Shore hardness wire insulation	45 ± 5 Shore D
	Material properties wire insulation	good machinability

The information in this Product-PDF has been compiled with the utmost care. Liability for the correctness completeness and topicality of the information is restricted to gross negligence. Version: 2024-06-26



Ingredient freeness wire insulation	lead-free, cadmium-free, CFC-free, silicone-free
Amount strands (wire)	14
Diameter of single wires	0,15 mm
Conductor crosssection (wire)	0,25 mm ²
Material conductor wire	Stranded copper wire, bare
Conductor type (wire)	Strand class 5
Nominal voltage AC max.	300 V
Current load capacity (standard)	to DIN VDE 0298-4
Current load capacity min. wire	3,6 A
Electrical resistance line constant wire	79 Ω/km @ 20 °C
AC withstand voltage (wire - wire)	2 kV @ 60 s
Power frequency withstand voltage (wire - jacket)	2 kV @ 60 s
Min. operating temperature (static)	-30 °C
Max. operating temperature (fixed)	0° 08
Operating temperature min. (dynamic)	-5 °C
Operating temperature max. (dynamic)	0° ℃
Flame resistance	UL 1581 § 1100 FT2 IEC 60332-2-2 UL 1581 § 1090
chemical resistance	Good, application-related testing
Gasoline resistance	Good, application-related testing
Oil resistance	Good, application-related testing DIN EN 60811-404
Bending radius (fixed)	5 x Outer diameter
Bending radius (dynamic)	10 x Outer diameter

The information in this Product-PDF has been compiled with the utmost care. Liability for the correctness completeness and topicality of the information is restricted to gross negligence. Version: 2024-06-26