

## M12 male 0° D-cod. / RJ45 male 0° shielded

PUR 1x4xAWG22 shielded gn UL/CSA 4m

Male straight – male straight M12 – RJ45, 4-pole D-coded shielded Ethernet CAT5


Further cable lengths on request.

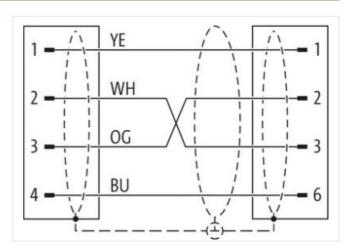
Plastic housings with good resistance against chemicals and oils.

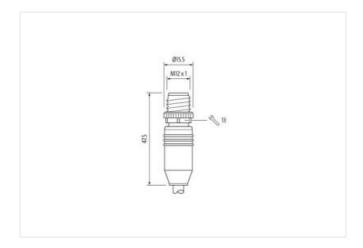
The resistance to aggressive media should be individually tested for your application. Further details on request.

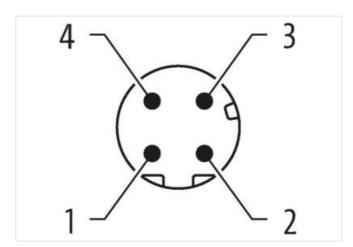
## **Link to Product**

## Illustration



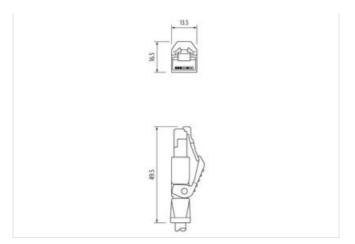


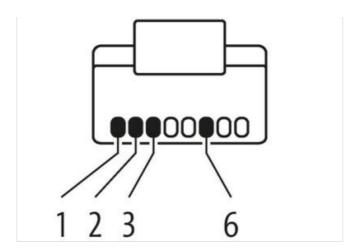






stay connected





Product may differ from Image















| Cable length                        | 4 m               |
|-------------------------------------|-------------------|
| Side 1                              |                   |
| Tightening torque                   | 0,6 Nm            |
| Mounting method                     | inserted, screwed |
| Family construction form            | M12               |
| Thread                              | M12 x 1           |
| Cable outlet                        | straight          |
| Coding                              | D                 |
| Material                            | PUR               |
| No. of poles                        | 4                 |
| Width across flats                  | SW13              |
| Degree of protection (EN IEC 60529) | IP67              |
| Side 2                              |                   |
| Mounting method                     | pluggable         |
| Family construction form            | RJ45              |
| Cable outlet                        | straight          |
| Material                            | PUR               |
| No. of poles                        | 4                 |
| Degree of protection (EN IEC 60529) | IP20              |
| Commercial data                     |                   |
| ECLASS-6.0                          | 27061801          |
| ECLASS-6.1                          | 27060307          |
| ECLASS-7.0                          | 27060307          |
| ECLASS-8.0                          | 27060307          |
| ECLASS-9.0                          | 27060307          |
| ECLASS-10.1                         | 27060307          |
| ECLASS-11.1                         | 27060307          |
| ECLASS-12.0                         | 27060307          |
| ETIM-5.0                            | EC002599          |
| customs tariff number               | 85444290          |
| GTIN                                | 4048879461306     |
| Packaging unit                      | 1                 |
| EL   1                              |                   |

Electrical data | Supply

The information in this Product-PDF has been compiled with the utmost care. Liability for the correctness completeness and topicality of the information is restricted to gross negligence. Version: 2024-06-26



stay connected

| Operating voltage DC max.                | 60 V   |
|--|--|
| Current operating per contact max.       | 1,5 A  |
| · · · · · · · · · · · · · · · · · · ·    | 1,0 A  |
| Industrial communication                 |  |
| Transfer parameters                      | CAT5, Class D (ISO/IEC 11801:2002), (EN 50173-1)   |
| Data transmission rate max.              | 100 MBit/s   |
| Industrial communication   Ethernet func | tionality  |
| duplex                                   | Full duplex  |
| Device protection   Electrical           |  |
| Additional condition protection degree   | inserted, screwed  |
| Pollution Degree                         | 3  |
| Rated surge voltage                      | 1 kV   |
| Material group (IEC 60664-1)             | I  |
| Mechanical data                          |  |
| Contour for corrugated hose              | without  |
| <u>-</u>                                 | WILLOUT  |
| Mechanical data   Material data          |  |
| Coating locking                          | Nickeled   |
| Locking material                         | Zinc die-casting   |
| Mechanical data   Mounting data          |  |
| Mounting method                          | inserted, screwed, Shaking protection  |
| Environmental characteristics   Climatic |  |
| Operating temperature min.               | -25 °C   |
| Operating temperature max.               | 85 °C  |
| Additional condition temperature range   | depending on cable quality   |
| Important installation notes             |  |
| Note on strain relief                    | Protect the connectors by suitable measures from mechanical loads, e.g. by the usage of cable ties.    |
|  | Attention: Observe the permissible bending radii when laying cables, as the IP protection class can be |
| Note on bending radius                   | endangered by excessive bending forces.  |
| Conformity                               |  |
| Product standard                         | DIN EN 61076-2-101 (M12)   |
| Installation   Cable                     |  |
| ·  | ushita wallaw hiya ayaasa  |
| wire arrangement                         | white, yellow, blue, orange  |
| Cable identification  Jacket Color       | 794<br>green   |
| Type of Certificate                      | green  |
| Amount stranding                         | 1  |
| Stranding                                | 4 wires around Filler twisted  |
| Cable shielding (type)                   | copper braid, tinned   |
| Cable shielding (coverage)               | 85 %   |
| Banding                                  | Fleece, Foil   |
| Filler                                   | yes  |
| wire arrangement                         | white, yellow, blue, orange  |
| Cable weigth                             | 75,87 g/m  |
| Material jacket                          | PUR  |
| Shore hardness jacket                    | 89 Shore A   |
| Freedom from ingredients (jacket)        | lead-free, cadmium-free, CFC-free, halogen-free, silicone-free   |
| Outer-diameter (jacket)                  | 6,7 mm   |
| Tolerance outer diameter (sheath)        | ±5%  |
| Material inner jacket                    | FRNC   |
|  |  |
| Color (inner jacket)                     | white  |



stay connected

| Amount wires                                      | 4  |
|---|--|
| Outer diameter insulation                         | 1,55 mm  |
| Outer diameter tolerance core insulation          | ±5%  |
| Shore hardness wire insulation                    | 65 Shore D   |
| Ingredient freeness wire insulation               | lead-free, CFC-free, halogen-free                    |
| Amount strands (wire)                             | 7  |
| Diameter of single wires                          | 22 AWG   |
| Conductor crosssection (wire)                     | 22 AWG   |
| Material conductor wire                           | Stranded copper wire, bare                           |
| Nominal voltage AC max.                           | 300 V  |
| Current load capacity (standard)                  | to DIN VDE 0298-4                                    |
| Current load capacity min. wire                   | 4,8 A  |
| Characteristic impedance                          | 100 Ω ± 15 %   |
| Electrical resistance line constant wire          | 55 Ω/km @ 20 °C                                      |
| AC withstand voltage (wire - wire)                | 2 kV @ 60 s  |
| Electrical capacity line constant (wire - wire)   | 52000 pF/km  |
| Power frequency withstand voltage (wire - jacket) | 2 kV @ 60 s  |
| AC withstand voltage (wire - shield)              | 2 kV @ 60 s  |
| Min. operating temperature (static)               | -40 °C   |
| Max. operating temperature (fixed)                | 80 °C  |
| Operating temperature min. (dynamic)              | -30 °C   |
| Operating temperature max. (dynamic)              | 70 °C  |
| Flame resistance                                  | UL 1581 § 1090   IEC 60332-2-2   UL 1581 § 1100 FT2  |
| chemical resistance                               | Good, application-related testing                    |
| Gasoline resistance                               | Good, application-related testing                    |
| Oil resistance                                    | Good, application-related testing   DIN EN 60811-404 |
| Bending radius (fixed)                            | 6 x Outer diameter                                   |
| Bending radius (dynamic)                          | 12 x Outer diameter                                  |