

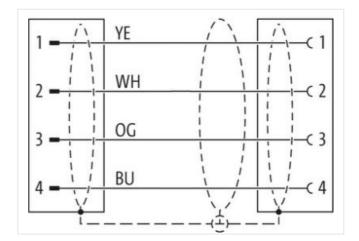
M12 male 0° / M12 female 0° D-cod. shielded

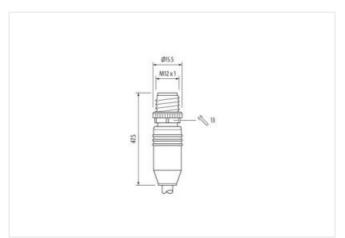
PUR 1x4xAWG22 shielded gn UL/CSA 3m

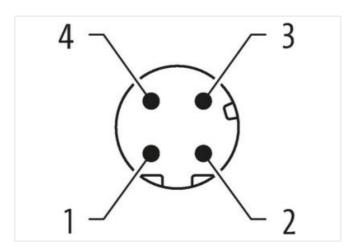
Ethernet CAT5 Male straight – female straight M12 – M12, 4-pole D-coded shielded Further cable lengths on request. Plastic housings with good resistance against chemicals and oils. The resistance to aggressive media should be individually tested for your application. Further details on request.

Link to Product



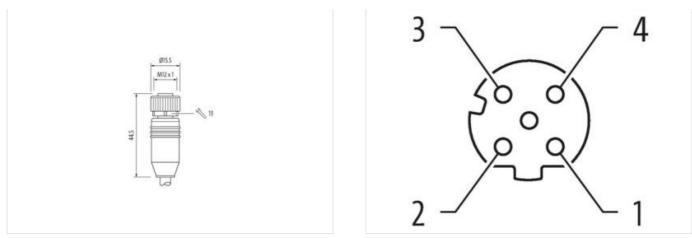






The information in this Product-PDF has been compiled with the utmost care. Liability for the correctness completeness and topicality of the information is restricted to gross negligence. Version: 2024-06-23





Product may differ from Image



PROFII [®] TNETT

Cable length	3 m
Side 1	
Tightening torque	0,6 Nm
Mounting method	inserted, screwed
Family construction form	M12
Thread	M12 x 1
Cable outlet	straight
Coding	D
Material	PUR
No. of poles	4
Width across flats	SW13
Side 2	
Tightening torque	0,6 Nm
Mounting method	inserted, screwed
Family construction form	M12
Thread	M12 x 1
Cable outlet	straight
Coding	D
Material	PUR
No. of poles	4
Width across flats	SW13
Commercial data	
ECLASS-6.0	27061801
ECLASS-6.1	27060307
ECLASS-7.0	27060307
ECLASS-8.0	27060307
ECLASS-9.0	27060307
ECLASS-10.1	27060307

The information in this Product-PDF has been compiled with the utmost care. Liability for the correctness completeness and topicality of the information is restricted to gross negligence. Version: 2024-06-23



ECLASS-11.1	27060307			
ECLASS-12.0	27060307			
ETIM-5.0	EC002599			
customs tariff number	85444290			
GTIN	4048879731119			
Packaging unit	1			
Electrical data Supply				
Operating voltage DC max.	60 V			
Current operating per contact max.	1,5 A			
	1,5 A			
Industrial communication				
Transfer parameters	CAT5, Class D (ISO/IEC 11801:2002), (EN 50173-1)			
Data transmission rate max.	100 MBit/s			
Industrial communication Ethernet functionality				
duplex	Full duplex			
Device protection Electrical				
Degree of protection (EN IEC 60529)	IP65, IP67, IP66K			
Additional condition protection degree	inserted, screwed			
Pollution Degree	3			
Rated surge voltage	1,5 kV			
Material group (IEC 60664-1)	I			
Mechanical data				
Contour for corrugated hose	without			
Mechanical data Material data				
Coating locking	Nickeled			
Locking material	Zinc die-casting			
Mechanical data Mounting data				
Mounting method	inserted, screwed, Shaking protection			
Environmental characteristics Climatic				
Operating temperature min.	-25 °C			
Operating temperature max.	85 °C			
Additional condition temperature range	depending on cable quality			
Important installation notes				
Note on strain relief	Protect the connectors by suitable measures from mechanical loads, e.g. by the usage of cable ties.			
Note on bending radius	Attention: Observe the permissible bending radii when laying cables, as the IP protection class can be endangered by excessive bending forces.			
Conformity				
Product standard	DIN EN 61076-2-101 (M12)			
Installation Cable				
wire arrangement	white, yellow, blue, orange			
Cable identification	794			
Jacket Color	green			
Type of Certificate	cURus			
Amount stranding	1			
Stranding	4 wires around Filler twisted			
Cable shielding (type)	copper braid, tinned			
Cable shielding (coverage)	85 %			
Banding	Fleece, Foil			
Filler	yes			
wire arrangement	white, yellow, blue, orange			
Cable weigth	75,87 g/m			

The information in this Product-PDF has been compiled with the utmost care. Liability for the correctness completeness and topicality of the information is restricted to gross negligence. Version: 2024-06-23



Material jacket	PUR
Shore hardness jacket	89 Shore A
Freedom from ingredients (jacket)	lead-free, cadmium-free, CFC-free, halogen-free, silicone-free
Outer-diameter (jacket)	6,7 mm
Tolerance outer diameter (sheath)	±5%
Material inner jacket	FRNC
Color (inner jacket)	white
Material wire insulation	PE
Amount wires	4
Outer diameter insulation	1,55 mm
Outer diameter tolerance core insulation	±5%
Shore hardness wire insulation	65 Shore D
Ingredient freeness wire insulation	lead-free, CFC-free, halogen-free
Amount strands (wire)	7
Diameter of single wires	22 AWG
Conductor crosssection (wire)	22 AWG
Material conductor wire	Stranded copper wire, bare
Nominal voltage AC max.	300 V
Current load capacity (standard)	to DIN VDE 0298-4
Current load capacity min. wire	4,8 A
Characteristic impedance	100 Ω ± 15 %
Electrical resistance line constant wire	55 Ω/km @ 20 °C
AC withstand voltage (wire - wire)	2 kV @ 60 s
Electrical capacity line constant (wire - wire)	52000 pF/km
Power frequency withstand voltage (wire - jacket)	2 kV @ 60 s
AC withstand voltage (wire - shield)	2 kV @ 60 s
Min. operating temperature (static)	-40 °C
Max. operating temperature (fixed)	0° ℃
Operating temperature min. (dynamic)	-30 °C
Operating temperature max. (dynamic)	70 °C
Flame resistance	UL 1581 § 1090 IEC 60332-2-2 UL 1581 § 1100 FT2
chemical resistance	Good, application-related testing
Gasoline resistance	Good, application-related testing
Oil resistance	Good, application-related testing DIN EN 60811-404
Bending radius (fixed)	6 x Outer diameter
Bending radius (dynamic)	12 x Outer diameter

The information in this Product-PDF has been compiled with the utmost care. Liability for the correctness completeness and topicality of the information is restricted to gross negligence. Version: 2024-06-23